

say

# Longitudinal Surveys of Australian Youth

# CODEBOOK: THE LSAY 1995 YEAR 9 SAMPLE WAVE 12 (2006)

**Technical Report Number 40** 

**Catherine Underwood** 

April 2007

## Longitudinal Surveys of Australian Youth: Technical Reports

- 1. Reading and Numeracy Achievement Tests: 1975-1995, October 1996 (Not publicly available).
- 2. Overview of the Longitudinal Surveys of Australian Youth Program (LSAY), August 1997
- 3. The 1961 Cohort Questionnaires: 1975-1994, April 1997
- 4. The 1965 Cohort Questionnaires: 1981-1995, April 1997
- 5. The 1970 Cohort Questionnaires: 1985-1994, April 1997
- 6. The 1975 Cohort Questionnaires: 1989-1996, April 1997
- 7. The Australian Youth Survey Description
- 8. Sampling and Samples for the Longitudinal Surveys of Australian Youth
- 9. Codebook: The LSAY 1995 Year 9 Sample Wave 1 (1995), February 1997
- 10. Item Statistics for the Reading and Numeracy Tests: 1975-1995
- 11. Codebook: The LSAY 1995 Year 9 Sample Wave 2 (1996), November, 1997
- 12. Codebook: the LSAY 1996 School Survey, October 1998
- 13. Codebook: the LSAY 1996 Teacher Survey, October 1998
- 14. The Measurement of Socioeconomic Status and Social Class in the LSAY project, November 1999
- 15. Weighting the 1995 Year 9 Cohort Sample for Differential Response Rates and Sample Attrition, July 2000.
- 16. The Designed and Achieved Sample of the 1998 LSAY Sample, February 2002
- 17. Codebook: The LSAY 1995 Year 9 Sample Wave 3 (1997), November 1999
- 18. Codebook: The LSAY 1995 Year 9 Sample Wave 4 (1998), November 1999
- 19. Codebook: The LSAY 1998 Year 9 Sample Wave 1 (1998), August 2000
- 20. Codebook: The LSAY 1999 Teacher Survey for the Y98 cohort, March 2000
- 21. Codebook: The LSAY 1995 Year 9 Sample Wave5 (1999), June 2000
- 22. Codebook: The LSAY 1998 Year 9 Sample Wave 2 (1999), September 2000
- 23. Codebook: The LSAY 1999 School Survey for the Y98 Cohort, November 2000
- 24. Codebook: The LSAY 1998 Year 9 Sample Wave 3 (2000), April 2001
- 25. Codebook: The LSAY 1995 Year 9 Sample Wave 6 (2000), May 2001
- 26. Codebook: The LSAY 1998 Year 9 Sample Wave 4 (2001), June 2002
- 27. Codebook: The LSAY 1995 Year 9 Sample Wave 7 (2001), March 2003
- 28. Codebook: The LSAY 1995 Year 9 Sample Wave 8 (2002), May 2003
- 29. Codebook: The LSAY 1998 Year 9 Sample Wave 5 (2002), May 2003
- 30. Codebook: The LSAY 1998 Year 9 Sample Wave 6 (2003), May 2004
- 31. Codebook: The LSAY 1995 Year 9 Sample Wave 9 (2003), May 2004
- 32. Codebook: The LSAY 1998 Year 9 Sample Wave 7 (2004), May 2005
- 33. Codebook: The LSAY 1995 Year 9 Sample Wave 10 (2004), May 2005
- 34. The LSAY 2003 Sample of 15 Year-olds, Wave 1 (2003), December 2005 Part A: Data Dictionary Part B: Frequencies Part C: Questionnaire
- 35. The LSAY 2003 Sample of 15 Year-olds, Wave 2 (2004), December 2005 Part A: Data Dictionary Part B: Frequencies Part C: Questionnaire
- 36. Codebook: The LSAY 1995 Year 9 Sample Wave 11 (2005), May 2006
- 37. Codebook: The LSAY 1998 Year 9 Sample Wave 8 (2005), May 2006
- 38. The LSAY 2003 Sample of 15 Year-olds, Wave 3 (2005), June 2006
- Part A: Data Dictionary Part B: Frequencies Part C: Questionnaire
- 39. Codebook: The LSAY 1998 Year 9 Sample Wave 9 (2006), April 2007
- 40. Codebook: The LSAY 1995 Year 9 Sample Wave 12 (2006), April 2007
- 41. Codebook: The LSAY 2003 Sample of 15 Year-olds, Wave 4 (2006), April 2007





# Longitudinal Surveys of Australian Youth

# CODEBOOK: THE LSAY 1995 YEAR 9 SAMPLE WAVE 12 (2006)

**Technical Report Number 40** 

**Catherine Underwood** 

April 2007

## Longitudinal Surveys of Australian Youth

Longitudinal Surveys of Australian Youth is a program of surveys of young people jointly managed by ACER and the Australian Government Department of Education, Science and Training (DEST). The surveys focus on the education and labour market experiences of groups of young Australians, beginning from their middle years of secondary schooling. Data collected include basic demographic variables, as well as information about educational and labour force participation and experiences extending over a number of years.

The present form of the LSAY program commenced in 1995 with a national sample of Year 9 students. The program also brings together earlier longitudinal studies conducted by ACER under the Youth in Transition (YIT) program, and by the Commonwealth under the Australian Longitudinal Survey (ALS) and Australian Youth Survey (AYS) programs. The data collected through LSAY are deposited with the Australian Social Science Data Archive (ASSDA) for use by other researchers.

#### The 1995 Year 9 Cohort (Y95)

In 1995, a nationally representative sample of approximately 13,000 Year 9 students was selected to form the first cohort of the new Longitudinal Surveys of Australian Youth program. The sample was constructed by randomly selecting two Year 9 classes from a national sample of 300 schools designed to represent state and sector. Reading and numeracy tests were administered to students in their schools to provide information on school achievement for use in later analyses of educational and labour market participation. Students also completed a background questionnaire about their educational and vocational plans and attitudes to school. In 1996, these students provided information in response to a mailed questionnaire. Information was also obtained from their schools about curricula and organisation.

In 1997, members of the sample were contacted in the first of the annual telephone interviews (conducted by AC Nielsen, then Reark Research). That questionnaire included questions on school; transitions from school; post school education and training; work; job history; job search history; non-labour force activities; health, living arrangements and finance; and general attitudes. Subsequent surveys (now conducted by the Wallis Consulting Group) have asked similar questions but with the emphasis changing over time from school, to post-school education and training, and to work.

Details on the 1995 survey are provided in LSAY Technical Report No. 9 (not publicly distributed). Details of the subsequent telephone surveys are covered by Technical Reports Nos. 11, 17, 18, 21, 25, 27, 28, 31, 33 and 36.

#### The 2005 Y95 Telephone Survey

The 2006 Y95 Telephone Survey was conducted with 3914 of the 4233 participants who formed the 2005 sample. Of the active sample, 3914 useable interviews were completed successfully (92% of the active sample). There were 157 refusals (4% of the active sample). The remainder could not be contacted. 2006 was the last year of regular telephone interviews for the 1995 Year 9 LSAY cohort.

The 2006 sample consisted primarily of young people in the eighth year following the completion of secondary school. The survey instrument collects data on their educational and labour market participation. It has a particular emphasis on pathways through further education and training, and life-long learning. The survey involves around 25 minutes of telephone interview time.

**Dimensions of data set** Number of respondents: 3914 Number of variables: 498

The coding framework for Institutions is not publicly available.

The reference for the coding framework for the Area of Study variables is: Australian Bureau of Statistics (2000). *Australian Standard Classification of Education ASCED (Cat No. 1271.0).* Canberra: Australian Bureau of Statistics.

The reference for the coding framework for the Occupation variables is: Australian Bureau of Statistics (1997). *ASCO Australian Standard Classification of Occupations, Second Edition (Cat. No. 1220.0).* Canberra: Australian Bureau of Statistics.

The reference for the coding framework for the Industry variables is: Australian Bureau of Statistics (1993). *Australian and New Zealand Standard Industrial Classification (Cat. No. 1292.0).* Canberra: Australian Bureau of Statistics.

#### Method of data collection:

Telephone interview conducted by Wallis Consulting Group

ACER staff working on LSAY: David Curtis, Kylie Hillman, Phillip McKenzie, Julie McMillan, Gary Marks, Sheldon Rothman, Catherine Underwood and Julie Zubrinich.

**LSAY Steering Committee**: The LSAY program operates under the direction of a Steering Committee, which sets overall policy and approves the analytical program. The Committee has 10 members representing national and state authorities and researchers concerned with education, training, and employment in Australia.

**LSAY Management Group:** The Management Group has operational responsibility for the major decisions affecting the LSAY program. It comprises Paul Balnaves, Lucio Krbavac and Adele Chynoweth from DEST, and Gary Marks, Phillip McKenzie, Julie McMillan and Sheldon Rothman from ACER.

#### **Further information:**

Australian Council for Educational Research Private Bag 55 Camberwell Vic 3124 Phone: 03 9277 5555 Fax: 03 9277 5500

WEB SITE: www.acer.edu.au

WEIGHTS:	
wt06gen	Weight for 2006 Sample Only
ach06wt	Weight for 2006 data for Attrition Only
wt2006	Weight for 2006 data for Attrition+Sample

FILTER: in2006 (Interviewed in 2006)

The coding framework for Institutions is not publicly available.

## Contents

SAMPLE IT	EM 1: 2005 STUDY STATUS	1
SAMPLE IT	EM 2: JOB AT 2005 INTERVIEW	1
SAMPLE IT	EM 3: MARITAL STATUS AT 2005 INTERVIEW	1
SAMPLE IT	EM 4: 2005 SAMPLE STATE	1
METHOD:	METHOD OF INTERVIEW	1
	: POST-SCHOOL STUDY	
LCA001	CA1 CONFIRMATION OF 2004 STUDY	
LCA002	CA2 CONTINUATION OF 2005 STUDY	3
LCA003	CA3 CONFIRMATION OF 2005 APPRENTICESHIP/TRAINEESHIP.	4
LCA004	CA4 CONFIRMATION OF DEFERRED STUDIES	
LCA005	CA5 RESUMPTION OF DEFERRED STUDIES	
LCA006	CA6 CONTINUATION OF RESUMED STUDIES	
LCA007	CA7 NEW STUDY OR TRAINING SINCE LAST INTERVIEW	
LCA008	CA8 TYPE OF STUDY OR TRAINING	
LCA009	CA9 MONTH BEGAN STUDY	-
LCA009	CA9 YEAR BEGAN STUDY	
LCA010	CA10 QUALIFICATION TYPE	
LCA011	CA11 CURRENT YR 12 TAFE/SHORT COURSE/MODULE/ETC	
LCA012	CA12 MONTH FINISHED STUDY	-
LCA012	CA12 YEAR FINISHED STUDY	
LCA013	CA13 FULL-TIME OR PART-TIME STUDY	
LCA015	CA15 FOSCTEC CODE	
LCA016	CA16 INSTITUTION	
LCA017	CA17 CURRENT QUALIFICATION STUDY	
LCA018	CA18 MONTH STOPPED STUDY 1	
LCA018	CA18 YEAR STOPPED STUDY1	
LCA019	CA19 FULL-TIME OR PART-TIME STUDY 1	0
LCA020	CA20 STUDY COMPLETED, WITHDRAWN, DEFERRED OR	
	CHANGED1	
LCA021A	CA21(1) PROBLEM SOLVING SKILLS 1	
LCA021B	CA21(2) ANALYTIC SKILLS 1	2
LCA021C	CA21(3) ABILITY TO WORK AS A TEAM MEMBER 12	
LCA021D	CA21(4) CONFIDENCE IN TACKLING UNFAMILIAR PROBLEMS . 1	
LCA021E	CA21(5) COMMUNICATION SKILLS1	
LCA021F	CA21(6) WORK PLANNING1	3
LCA021G	CA21(7) OVERALL SATISFACTION WITH QUALITY OF TRAINING	
LCA021H	CA21(8) IMPROVED CAREER PROSPECTS	3
LCA022A	CA22(1) PROBLEMS JUGGLING STUDY AND WORK	4
LCA022B	CA22(2) WANTED TO GET A JOB/APP.SHIP/TRAIN.SHIP	
LCA022C	CA22(3) FINANCIALLY YOU COULDN'T AFFORD TO CONTINUE 1	
LCA022D	CA22(4) YOU JUST LOST INTEREST	4
LCA022E	CA22(4) YOU JUST LOST INTEREST	5
LCA022F	CA22(6) THE COURSE TURNED OUT TO BE NOT WHAT WANTED	
	1	
LCA022G	CA22(7) IT WOULDN'T HAVE LED TO A GOOD JOB OR CAREER1	
LCA022H	CA22(8) YOU HAD BEEN GETTING POOR RESULTS	
LCA022I	CA22(9) THE STUDY LOAD WAS TOO HEAVY	5
LCA022J	CA22(10) YOU NEVER REALLY INTENDED TO COMPLETE 1	6
LCA022K	CA22(11) PROBLEMS WITH ACCESS/TRANSPORT	6
LCA022L	CA22(12) BECAUSE OF HEALTH OR PERSONAL REASONS 1	
LCA023	CA23 MAIN REASON FOR DEFERRING/WITHDRAWING	

LCA024 LCA025 LCA026A LCA026B LCA026C LCA026D LCA026E	CA24 NO CHANGE OF INSTITUTION DURING STUDY
LCA026F LCA027 LCA027 LCA028 LCA029 LCA031 LCA032A LCA032B LCA032C LCA032D LCA032F LCA032F LCA032F LCA032H LCA032I LCA033 LCA033 LCA034 LCA035 LCA036A	CA26(6) EASIER ACCESS/BETTER TRANSPORT19CA26(7) HEALTH OR PERSONAL REASONS19CA27 MAIN REASON FOR CHANGING INSTITUTIONS20CA28 SAME COURSE AS REPORTED IN 200320CA29 SAME COURSE AS REPORTED AS DEFERRED IN 200320CA31 FOSCTEC CODE21CA32(1) COURSE COSTS WERE TOO HIGH IN 1 <sup>ST</sup> COURSE21CA32(2) 1ST COURSE WAS A PRE-REQUISITE FOR 2ND21CA32(3) YOU DIDN'T LIKE THE 1ST COURSE21CA32(4) TURNED OUT TO BE NOT WHAT YOU WANTED22CA32(5) BETTER CAREER PROSPECTS FROM 2 <sup>ND</sup> COURSE22CA32(6) YOU HAD BEEN GETTING POOR RESULTS22CA32(8) WOULD REALLY HAVE PREFERRED 2 <sup>ND</sup> COURSE22CA32(9) HEALTH OR PERSONAL REASONS22CA33 MAIN REASON FOR CHANGING COURSES23CA34 CHANGED INSTITUTION WHEN CHANGING COURSE23CA36(1) THE PLACE YOU MOVED FROM WASN'T 1 <sup>ST</sup> CHOICE24
LCA036C LCA036C LCA036D LCA036E	CA36(2) NEW PLACE PROVIDES BETTER QUALITY EDUCATION 24 CA36(3) YOU HAD BEEN GETTING POOR RESULTS
LCA036F LCA036G LCA037 LCA038 LCA038 LCA039 LCA040 LCA041A LCA041B	25CA36(6) EASIER ACCESS OR BETTER TRANSPORT.25CA36(7) HEALTH OR PERSONAL REASONS.25CA37 MAIN REASON FOR CHANGING INSTITUTIONS.25CA38 MONTH BEGAN CURRENT STUDY26CA38 YEAR BEGAN CURRENT STUDY26CA39 NO CHANGE OF INSTITUTION SINCE LAST INTERVIEW 26CA40 INSTITUTION26CA41(1) THE PLACE YOU MOVED FROM WASN'T 1 <sup>ST</sup> CHOICE 27CA41(2) NEW PLACE PROVIDES BETTER QUALITY EDUCATION
KCA041C LCA041D LCA041E	27 CA41(3) YOU HAD BEEN GETTING POOR RESULTS
LCA041F LCA041G LCA042 LCB001 LCB002 LCC001 LCC002 LCC005A	28CA41(6) EASIER ACCESS OR BETTER TRANSPORT.28CA41(7) HEALTH OR PERSONAL REASONS.28CA42 MAIN REASON FOR CHANGING INSTITUTIONS.28CB1 CURRENT STUDY IS FULL-TIME OR PART-TIME29CB2 NO CHANGE OF INSTITUTION DURING COURSE.29CC1 NO CHANGE OF INSTITUTION DURING COURSE.30CC2 INSTITUTION30CC5(1) COURSE COSTS WERE TOO HIGH IN 1 <sup>ST</sup> COURSE.31

LCC005B	CC5(2) 1 <sup>ST</sup> COURSE WAS A PRE-REQUISITE FOR 2 <sup>ND</sup>	31
LCC005C	CC5(3) YOU DIDN'T LIKE THE 1 <sup>ST</sup> COURSE	. 31
LCC005D	CC5(4) 1 <sup>ST</sup> COURSE TURNED OUT TO BE NOT WHAT WANTED	31
LCC005E	CC5(5) BETTER CAREER PROSPECTS FROM 2 <sup>ND</sup> COURSE	. 31
LCC005F	CC5(6) YOU HAD BEEN GETTING POOR RESULTS	32
LCC005G	CC5(7) THE STUDY LOAD WAS TOO HEAVY	32
LCC005H	CC5(8) WOULD HAVE PREFERRED TO DO 2 <sup>ND</sup> COURSE	. 32
LCC005I	CC5(9) HEALTH OR PERSONAL REASONS	. 32
LCC006	CC6 MAIN REASON FOR CHANGING COURSES	33
LCD001A	CD1 MONTH STARTED APPRENTICESHIP/TRAINEESHIP	. 33
LCD001B	CD1 YEAR STARTED APPRENTICESHIP/TRAINEESHIP	. 34
LCD002	CD2 CERTIFICATE LEVEL	. 34
LCD003	CD2 CERTIFICATE LEVEL CD3 FOSCTEC CODE	. 34
LCD004	CD4 CLASSES/OFF-THE-JOB TRAINING AT TAFE	35
LCD005	CD5 PROVIDER OF OFF-THE-JOB TRAINING	35
LCD006	CD6 TYPE OF EMPLOYER	. 35
LCD007	CD7 CURRENT APPRENTICESHIP/TRAINEESHIP	36
LCD007A	CD7A CURRENT APPRENTICESHIP/TRAINEESHIP FULL-TIME /	/
	PART-TIME	. 36
LCD008	CD8 CURRENT APPRENTICESHIP/TRAINEESHIP	
LCD009	CD9 NO CHANGE OF EMPLOYER	37
LCD010	CD10 TYPE OF EMPLOYER	. 37
LCD011A	CD11 MONTH CHANGED EMPLOYER	37
LCD011B	CD11 YEAR CHANGED EMPLOYER	. 37
LCD012	CD12 CIRCUMSTANCES OF CHANGING EMPLOYER	38
LCD013A	CD13(1) SOMEONE OFFERED YOU A BETTER JOB	38
LCD013B	CD13(2) DIDN'T GET ON WITH YOUR BOSS OR OTHERS	
LCD013C	CD13(3) WEREN'T HAPPY WITH THE ON-THE-JOB TRAINING	38
LCD013D	CD13(4) PROBLEMS WITH TRAVELLING OR TRANSPORT	
LCD013E	CD13(5) HEALTH OR PERSONAL REASONS	39
LCD014	CD14 MAIN REASON CHANGED EMPLOYER	
LCD015A	CD15 MONTH EXPECT TO FINISH APP'SHIP/TRAIN'SHIP	. 40
LCD015B	CD15 YEAR EXPECT TO FINISH APP'SHIP/TRAIN'SHIP	. 40
LCD016A	CD16 MONTH STOPPED APPRENTICESHIP/TRAINEESHIP	. 41
LCD016B	CD16 YEAR STOPPED APPRENTICESHIP/TRAINEESHIP	41
LCD017	CD17 CIRCUMSTANCES OF ENDING APP'SHIP/TRAIN'SHIP	41
LCD017A	CD17A REASON APP'SHIP/TRAIN'SHIP ENDED (OTHER REASO	DN)
	`	. 42
LCD018A	CD18(1) SOMEONE OFFERED YOU A BETTER JOB	42
LCD018B	CD18(2) THE PAY WAS TOO LOW	. 42
LCD018C	CD18(3) WEREN'T HAPPY WITH THE JOB PROSPECTS	43
LCD018D	CD18(4) DIDN'T LIKE THE TYPE OF WORK	43
LCD018E	CD18(5) DIDN'T GET ON WITH YOUR BOSS OR OTHERS	43
LCD018F	CD18(6) NOT HAPPY WITH THE ON-THE-JOB TRAINING	43
LCD018G	CD18(7) NOT HAPPY WITH THE OFF-THE-JOB TRAINING	. 44
LCD018H	CD18(8) YOU FOUND THE STUDY TOO DIFFICULT	. 44
LCD018I	CD18(9) PROBLEMS WITH TRAVELLING OR TRANSPORT	
LCD018J	CD18(10) HEALTH OR PERSONAL REASONS	. 44
LCD019	CD19 MAIN REASON FOR STOPPING APP'SHIP/TRAIN'SHIP	45
LCD020	CD20 NO CHANGE OF EMPLOYER	. 45
LCD021	CD21 TYPE OF EMPLOYER CHANGED TO	. 45
LCD022A	CD22 MONTH CHANGED EMPLOYER	
LCD022B	CD22 YEAR CHANGED EMPLOYER	. 46
LCD023	CD23 CIRCUMSTANCES OF CHANGING EMPLOYER	
LCD024A	CD24(1) SOMEONE OFFERED YOU A BETTER JOB	47

LCD024B LCD024C	CD24(2) DIDN'T GET ON WITH YOUR BOSS OR OTHERS CD24(3) NOT HAPPY WITH THE OFF-THE-JOB TRAINING	47
LCD024D LCD024E	CD24(4) PROBLEMS WITH TRAVELLING OR TRANSPORT CD24(5) HEALTH OR PERSONAL REASONS	
LCD024E LCD025	CD25 MAIN REASON CHANGED EMPLOYER	
LC082	C82 CURRENT STUDY OR TRAINING (NOT ELSEWHERE	40
20002	REPORTED)	48
LC083	REPORTED) C83 FULL-TIME OR PART-TIME STUDY	48
LC084	C84 TYPE OF QUALIFICATION	49
LC085	C85 INSTITUTION	50
LC087	C87 FOSCTEC CODE	
LC088	C88 CLASSES/OFF-THE-JOB TRAINING AT TAFE	
LC089	C89 PROVIDER OF OFF-THE-JOB TRAINING	51
LC090	C90 TYPE OF EMPLOYER C91 MONTH BEGAN APPRENTICESHIP/TRAINEESHIP	51
LC091A		
LC091B	C91B YEAR BEGAN APPRENTICESHIP/TRAINEESHIP	-
LC092A	C92A CURRENTLY STUDYING FULL-TIME OR PART-TIME	52
LC092B	C92B APPRENTICESHIP/TRAINEESHIP FULL-TIME OR PATR-	
1 0000 1		52
LC093A LC093B	C93 MONTH EXPECT TO FINISH STUDY/TRAINING	
LC093B LC094	C93 YEAR EXPECT TO FINISH STUDY/TRAINING C94 CURRENTLY RECEIVING YOUTH ALLOWANCE/ABSTUDY.	
LC094 LC096	C96 FORTNIGHTLY YA/ABSTUDY	
LC096 LC097A	C97 INCOME SOURCES - PAID WORK	
LC097B	C97 INCOME SOURCES - PARENTS OR FAMILY	
LC097C	C97 INCOME SOURCES - SCHOLARSHIP/CADETSHIP	
LC097D	C97 INCOME SOURCES - GOVT ALLOWANCES (NOT	00
2000.2	YA/ABSTUDY)	55
LC097E	C97 OTHER INCOME SOURCES	
LC097F	C97 NO INCOME SOURCES	
LC098A	C98 NO COURSE FEES (EXCLUDING HECS)	56
LC098B	C98 RESPONDENT PAYS COURSE FEES (EXCLUDING HECS).	56
LC098C	C98 PARENTS/FAMILY PAY COURSE FEES (EXCLUDING HECS	
	C98 EMPLOYER PAYS COURSE FEES (EXCLUDING HECS)	56
LC098D	C98 EMPLOYER PAYS COURSE FEES (EXCLUDING HECS)	56
LC098E	C98 GOVT PAYS COURSE FEES (EXCLUDING HECS)	
LC098F	C98 OTHER SOURCE OF COURSE FEES (EXCLUDING HECS)	
LC099A	C99(1) TALKED TO CAREERS GUIDANCE OFFICER	57
LC099B	C99(2) APTITUDE QUESTIONNAIRE C99(3) ATTENDED ON-CAMPUS EMPLOYER PROGRAM	5/
LC099C		58
LC099D	C99(4) RECEIVED INFORMATION ON HOW TO APPLY FOR JOE	
LC099E	C99(5) RECEIVED INFORMATION ABOUT FURTHER STUDY	00 58
LC100A	C100(1) HELPFULNESS - CAREERS GUIDANCE OFFICE	
LC100B	C100(2) HELPFULNESS - APTITUDE QUESTIONNAIRE	
LC100C	C100(3) HELPFULNESS - EMPLOYER PROGRAM	
LC100D	C100(4) HELPFULNESS - JOB APPLICATION ASSISTANCE	
LC100E	C100(5) HELPFULNESS - INFORMATION ABOUT FURTHER	
	STUDY	60
LC101A	STUDY C101(1) POST SCHOOL QUALIFICATIONS: CERTIFICATE 1	60
LC101B	C101(2) POST SCHOOL QUALIFICATIONS: CERTIFICATE 2	61
LC101C	C101(3) POST SCHOOL QUALIFICATIONS: CERTIFICATE 3	61
LC101D	C101(4) POST SCHOOL QUALIFICATIONS: CERTIFICATE 4	
LC101E	C101(5) POST SCHOOL QUALIFICATIONS: CERTIFICATE (DON'	
	KNOW LEVEL)	61

LC101F	C101(6) POST SCHOOL QUALIFICATIONS: TRAINEESHIP	
LC101G	C101(7) POST SCHOOL QUALIFICATIONS: APPRENTICESHIP 61	
LC101H	C101(8) POST SCHOOL QUALIFICATIONS: DIPLOMA	
LC101I	C101(9) POST SCHOOL QUALIFICATIONS: ADVANCED	
	DIPLOMA/ASSOC DEGREE	
LC101J	C101(10) POST SCHOOL QUALIFICATIONS: BACHELOR DEGREE	
LC101K	C101(11) POST SCHOOL QUALIFICATIONS: BACHELOR DEGREE	•
Loron	WITH HONOURS	•
LC101L	C101(12) POST SCHOOL QUALIFICATIONS: (POST) GRAD	,
LC101M	DIP/CERTIFICATE	•
	00	
LC101N	C101(14) POST SCHOOL QUALIFICATIONS: PHD OR OTHER	,
LC1010	DOCTORATE	)
Lotoro	SPECIFY	;
LC101P	C101(16) POST SCHOOL QUALIFICATIONS: NONE	5
LC101Q	C101(17) POST SCHOOL QUALIFICATIONS: DON'T KNOW 63	
LC101A1	C101A(1) YES - CERTIFICATES PART OF APPRENTICESHIP 63	5
LC101A2	C101A(2) Yes - Certificates part of Traineeship 64	·
LC101A3	C101A(3) Certificate(s) not part of Apprenticeship/Traineeship 64	
LC102A	C102A(1) OTHER NON-FORMAL QUAL: FIRST AID CERTIFICATE	
		ŀ
LC102B	C102A(2) OTHER NON-FORMAL QUAL: RESPONSIBLE SERVING	
	OF ALCOHOL 64	
LC102C	C102A(3) OTHER NON-FORMAL QUAL: RESPONSIBLE CONDUCT	_
	OF GAMBLING	)
LC102D	C102A(4) OTHER NON-FORMAL QUAL: ARTICULATED DRIVING LICENCE	
LC102E	C102A(5) OTHER NON-FORMAL QUAL: FORK-LIFT LICENCE 65	
LC102F	C102A(6) OTHER NON-FORMAL QUAL: OTHER	
LC102G	C102A(7) OTHER NON-FORMAL QUAL: NO, NONE	
LC102H	C102A(8) OTHER NON-FORMAL QUAL: DON'T KNOW	
SECTION D	: WORK66	
LD001	D1 CURRENTLY WORK IN A JOB/BUSINESS/FARM 66	;
LD002	D2 AWAY FROM JOB/BUSINESS DUE TO HOLIDAYS/SICK 66	
LD004	D4 MORE THAN ONE JOB 66	
LD005A	D5 MONTH FINISHED JOB 67	
LD005B	D5 YEAR FINISHED JOB 67	
LD006	D6 MAIN REASON LEFT JOB 68	
LD007	D7 STILL HAVE JOB REPORTED AT LAST INTERVIEW 68	
LD008A	D8 MONTH FINISHED JOB 69	
LD008B	D8 YEAR FINISHED JOB 69	
LD009	D9 MAIN REASON LEFT JOB 70	
LD010	D10 HOURS WORKED70	
LD011	D11 HOURS WORKED71	
LD012	D12 HOURS WORKED71	
LD013	D13 CHANGE OF WORK CONDITIONS - PAY	
LD014	D14 CHANGE OF WORK CONDITIONS - SKILLS	
LD015	D15 CHANGE OF WORK CONDITIONS - RESPONSIBILITY	
LD016	D16 JOB PROMOTION SINCE LAST INTERVIEW	
LD017	D17 WAGES/SALARY/SELF-EMPLOYED	
LD018	D18 FREQUENCY OF PAY73	,

LD019	D19 GROSS PAY	74
LD019A	D19A HOURLY RATE	
LD019B	D19B PAY PER YEAR	
LD020	D20 WEEKLY BUSINESS EARNINGS	
LD021	D21 TAKE HOME PAY	
LD022	D22 ENTITLED TO HOLIDAY/SICK PAY	76
LD023		
LD024A	D23 JOB AS CAREER D24(1) THE KIND OF WORK YOU DO	77
LD024B	D24(2) IMMEDIATE BOSS OR SUPERVISOR	77
LD024C	D24(3) OTHER PEOPLE YOU WORK WITH	78
LD024D	D24(4) PAY YOU GET	
LD024E	D24(5) OPPORTUNITIES FOR TRAINING	78
LD024F	D24(6) TASKS YOU ARE ASSIGNED	
LD024G	D24(7) RECOGNITION YOU GET FOR TASKS WELL DONE	79
LD024H	D24(8) YOUR OPPORTUNITIES FOR PROMOTION	79
LD025	D25 ASCO CODE	79
LD027	D27 ANZSIC CODE	
LD028A	D28 MONTH BEGAN JOB	
LD028B	D28 YEAR BEGAN JOB	
LD028B	D29 HOW FOUND JOB	
LD029 LD030	D30 CLASSROOM-BASED WORKPLACE TRAINING	
LD030	D31 HOURS OF TRAINING	
LD031 LD032	D32 TRAINING OUTSIDE WORKPLACE	0Z
LD032 LD033	D33 HOURS OF TRAINING	
LD033 LD034	D34 OTHER WORKPLACE JOB TRAINING	00
	D35 TRAINING LED TO PROMOTION	
LD035	D36 TRAINING COULD LEAD TO PROMOTION	04 04
LD036		
LD037		
LD038		
LD039		
LD040	D40 SUITABLE AMOUNT OF TRAINING D41 WEEKLY HOURS WORKED	
LD041	D41 WEEKLY HOURS WORKED D42 PREFER FULL-TIME WORK	
LD042		
LD043	D43 LOOKING FOR FULL-TIME WORK	
LD044	D44 LOOKING FOR ANY WORK D45 LOOKING FOR NEW OR EXTRA JOB	
LD045		
LD046	D46 NUMBER OF (OTHER) JOBS SINCE LAST INTERVIEW	
LD047A	D47A MONTHS WORKED - AUGUST 2005	
LD047B	D47B MONTHS WORKED - SEPTEMBER 2005	
LD047C	D47C MONTHS WORKED - OCTOBER 2005	
LD047D	D47D MONTHS WORKED - NOVEMBER 2005	
LD047E	D47E MONTHS WORKED - DECEMBER 2005	
LD047F	D47F MONTHS WORKED - JANUARY 2006	
LD047G	D47G MONTHS WORKED - FEBRUARY 2006	
LD047H	D47H MONTHS WORKED - MARCH 2006	
LD047I	D47I MONTHS WORKED - APRIL 2006	
LD047J	D47J MONTHS WORKED - MAY 2006	
LD047K	D47K MONTHS WORKED - JUNE 2006	
LD047L	D47L MONTHS WORKED - JULY 2006	
LD047M	D47M MONTHS WORKED - AUGUST 2006	
LD047N	D47N MONTHS WORKED - SEPTEMBER 2006	
LD0470	D470 MONTHS WORKED - OCTOBER 2006	
LD047P	D47P MONTHS WORKED - NOVEMBER 2006	
LD047Q	D47Q MONTHS WORKED - DECEMBER 2006	
LD047R	D47R MONTHS WORKED - JANUARY 2007	93

LD048	D48 NUMBER OF WEEKS WORKED SINCE LAST INTERVIEW	94
SECTION E	E: JOB HISTORY	
LE003	E2A/E2B/E3 ASCO CODE	95
LE004	E4 ANZSIC CODE	
LE005	E5 HOURS WORKED PER WEEK	
LE005A	E5A RE-DEFINITION OF SECOND JOB AS MAIN JOB	96
LE006	E6 WAGES/SALARY/SELF-EMPLOYED	97
LE007	E7 GROSS WEEKLY PAY	97
LE007A	E7A HOURLY RATE	97
LE007B	E7B ANNUAL SALARY	98
LE008	E8 WEEKLY BUSINESS EARNINGS	98
LE009	E9 ASCO CODE	
LE010	E10 ANZSIC CODE	99
LE011	E11 HOURS WORKED PER WEEK	99
LE012	E12 WAGES/SALARY/SELF-EMPLOYED	99
LE013	E13 GROSS WEEKLY PAY	
LE013A	E13A HOURLY RATE	
LE014	E14 WEEKLY BUSINESS EARNINGS	
LE015	E15 CLASSROOM-BASED WORKPLACE TRAINING	
LE016	E16 HOURS OF TRAINING	
LE017	E17 TRAINING OUTSIDE WORKPLACE	
LE018	E18 HOURS OF TRAINING	
LE019	E19 OTHER WORKPLACE JOB TRAINING	102
LE020	E20 TRAINING LED TO PROMOTION	
LE020	E21 MORE RESPONSIBILITY	
LE021	E22 MORE EMPLOYABLE	
LE022	E23 SUITABLE AMOUNT OF TRAINING	
LE023	E24A IMPORTANCE OF JOB SKILLS - COMMUNICATION	
LE024B	E24b IMPORTANCE OF JOB SKILLS - TEAMWORK	
LE024D	E24C IMPORTANCE OF JOB SKILLS – PROBLEM-SOLVING	
LE0240	E24D IMPORTANCE OF JOB SKILLS – INITIATIVE AND	. 105
LL024D	CREATIVITY	105
LE024E	E24E IMPORTANCE OF JOB SKILLS – PLANNING AND	. 105
LLUZ4L	ORGANISATION	105
LE024F	E24F IMPORTANCE OF JOB SKILLS – SELF-MANAGEMENT	
LE0240	E24G IMPORTANCE OF JOB SKILLS – SEEF -MANAGEMENT	
LE0240	E246 IMPORTANCE OF JOB SKILLS – USING TECHNOLOGY.	
LE02411 LE025A		. 100
LEUZJA	E25(A) NEEDS MET BY UNIVERSITY STUDIES – COMMUNICATIONS	107
	E25(B) NEEDS MET BY UNIVERSITY STUDIES – TEAMWORK	107
LE025B		. 107
LE025C	E25(C) NEEDS MET BY UNIVERSITY STUDIES - PROBLEM	407
	SOLVING E25(D) NEEDS MET BY UNIVERSITY STUDIES - INITIATIVE A	
LE025D		
	CREATIVITY E25(E) NEEDS MET BY UNIVERSITY STUDIES - PLANNING A	. 108
LE025E		
		. 108
LE025F	E25(F) NEEDS MET BY UNIVERSITY STUDIES - SELF-	
	MANAGEMENT	
LE025G	E25(G) NEEDS MET BY UNIVERSITY STUDIES - LEARNING	. 108
LE025H	E25(H) NEEDS MET BY UNIVERSITY STUDIES - USING	
	TECHNOLOGY	. 109
LF001	F1 LOOKING FOR WORK IN LAST 4 WEEKS	. 110

LF002	F2 LOOKING FOR FULL-TIME OR PART-TIME WORK
LF003	F3 PREFER FULL-TIME WORK 110 F4(1) BEEN REGISTERED WITH CENTRELINK AS A JOB-SEEKER
LF004A	F4(1) BEEN REGISTERED WITH CENTRELINK AS A JOB-SEEKER
LF004B	
LF004C	F4(3) CHECKED OR REGISTERED WITH A JOB NETWORK 111
LF004D	F4(4) CHECKED WITH ANOTHER EMPLOYMENT AGENCY 111
LF004E	F4(5) LOOKED AT JOB ADVERTISEMENTS IN NEWSPAPER 112
LF004F	F4(6) ANSWERED JOB ADVERTISEMENTS IN NEWSPAPER OR
	ON INTERNET
LF004G	F4(7) CONTACTED FRIENDS OR RELATIVES ABOUT A JOB 112
LF004H	F4(8) WRITTEN / PHONED / APPROACHED EMPLOYER
LF004I	F4(9) CHECKED WORKPLACE NOTICEBOARDS 112
LF004J	F4(10) POSTED RESUME ON THE NET OR CHECKED FOR
	REPLIES 113
LF004K	F4(11) ASKED SCHOOL OR ANOTHER ORGANISATION FOR
	ADVICE 113
LF004L	F4(12) ANY OTHER JOB SEARCH ACTIVITY 113
LF005A	F5(1) HEALTH PROBLEM OR SOME DISABILITY 114
IF005B	F5(2) EMPLOYERS THINK YOU ARE TOO YOUNG 114
LF005C	F5(3) PROBLEMS WITH CHILDCARE 114
LF005D	F5(4) YOU DON'T HAVE SUITABLE TRANSPORT 115
LF005E	F5(5) NOT ENOUGH OR THE RIGHT KIND OF EDUCATION 115
LF005F	F5(6) YOU DON'T HAVE ENOUGH WORK EXPERIENCE
LF005G	F5(7) THERE AREN'T ENOUGH JOBS AVAILABLE
LF005H	F5(8) BEING (MALE/FEMALE)
LF005I	F5(9) YOUR RACIAL OR ETHNIC BACKGROUND
LF005J	F5(10) YOU NEED BETTER READING AND WRITING SKILLS 116
LF005K LF005L	F5(11) YOU DON'T HAVE GOOD INTERVIEW SKILLS 116 F5(12) A LACK OF SKILLS IN WRITING 116
LF005L LF005M	F5(12) A LACK OF SKILLS IN WRITING
LF005N	F5(14) YOU ARE NOT GOOD WITH NUMBERS
LF0051	F6 AVAILABLE FOR WORK LAST WEEK
LF007	F7 LOOKED FOR WORK SINCE LAST INTERVIEW
LF008A	F8(1) MONTHS LOOKED FOR WORK - AUGUST 2005
LF008B	F8(2) MONTHS LOOKED FOR WORK - SEPTEMBER 2005 118
LF008C	F8(3) MONTHS LOOKED FOR WORK - OCTOBER 2005
LF008D	F8(4) MONTHS LOOKED FOR WORK - NOVEMBER 2005
LF008E	F8(5) MONTHS LOOKED FOR WORK - DECEMBER 2005 119
LF008F	F8(6) MONTHS LOOKED FOR WORK - JANUARY 2006 119
LF008G	F8(7) MONTHS LOOKED FOR WORK - FEBRUARY 2006
LF008H	F8(8) MONTHS LOOKED FOR WORK - MARCH 2006 119
LF008I	F8(9) MONTHS LOOKED FOR WORK - APRIL 2006 120
LF008J	F8(10) MONTHS LOOKED FOR WORK - MAY 2006 120
LF008K	F8(11) MONTHS LOOKED FOR WORK - JUNE 2006 120
LF008L	F8(12) MONTHS LOOKED FOR WORK - JULY 2006 120
LF008M	F8(13) MONTHS LOOKED FOR WORK - AUGUST 2006 120
LF008N	F8(14) MONTHS LOOKED FOR WORK - SEPTEMBER 2006 121
LF008O	F8(15) MONTHS LOOKED FOR WORK - OCTOBER 2006
LF008P	F8(16) MONTHS LOOKED FOR WORK - NOVEMBER 2006 121
LF008Q	F8(17) MONTHS LOOKED FOR WORK - DECEMBER 2006 121
LF008R	F8(18) MONTHS LOOKED FOR WORK - JANUARY 2007
LF009	F9 NUMBER OF WEEKS LOOKED FOR WORK SINCE LAST
	INTERVIEW 122

SECTION G	NOT IN THE LABOUR FORCE	123
LG001	G1 MAIN ACTIVITY	123
IG002	G2 LIKELIHOOD OF FULL TIME STUDY IN NEXT 5 YEARS	123
IG003	G3 WHEN LIKELY TO STUDY	124
IG004	G4 LIKELIHOOD OF LOOKING FOR WORK IN NEXT 5 YEARS	124
IG005	G5 WHEN LIKELY TO LOOK FOR WORK	
SECTION H	LIVING ARRANGEMENTS, FINANCE & HEALTH	126
LH001H	1 MARITAL STATUS	
LH002A	H2 MONTH GOT MARRIED	
LH002B	H2 YEAR GOT MARRIED	
LH003	H3 LIVED TOGETHER BEFORE MARRIAGE	
LH004A	H4 MONTH STARTED TO LIVE TOGETHER	
LH004B	H4 YEAR STARTED TO LIVE TOGETHER	
LH005	H5 LIVE WITH PARENTS	128
LH006	H6 TYPE OF ACCOMMODATION.	129
LH007	H7 NUMBER OF OTHER PEOPLE IN HOUSEHOLD	
LH008A	H8 FATHER IN HOUSEHOLD	-
LH008B	H8 PARTNER'S FATHER IN HOUSEHOLD	
LH008C	H8 MOTHER IN HOUSEHOLD	
LH008D	H8 PARTNER'S MOTHER IN HOUSEHOLD	
LH008E	H8 BROTHER IN HOUSEHOLD	
LH008F	H8 SISTER IN HOUSEHOLD	
LH008G	H8 SPOUSE/DE FACTO IN HOUSEHOLD	131
LH008H	H8 PARTNER IN HOUSEHOLD	
LH008I	H8 BOYFRIEND/GIRLFRIEND IN HOUSEHOLD	131
LH008J	H8 OWN CHILDREN IN HOUSEHOLD	
LH008K	H8 OTHER RELATIVES IN HOUSEHOLD	
LH008L	H8 NON-RELATIVES IN HOUSEHOLD.	
LH009	H9 FREQUENCY OF PAYMENTS FOR HOUSING	
LH010	H10 AMOUNT OF PAYMENT FOR HOUSING.	
LH011	H11 NUMBER OF CHILDREN	
LH012A	H12 AGE OF CHILD 1	
LH012B	H12 AGE OF CHILD 2	
LH012C	H12 AGE OF CHILD 3	
LH012D	H12 AGE OF CHILD 4	
LH012E	H12 AGE OF CHILD 5	136
LH012F	H12 AGE OF CHILD 6	
LH012	H12 CHILD(REN) ARE STEP-CHILDREN/FOSTERED	136
LH013	H13 PARTNER WORKING	137
LH014	H14 MAIN ACTIVITY OF PARTNER	137
LH015	H15 PARTNER WORKS FULL-TIME OR PART-TIME	
LH016	H16 PARTNER ASCO CODE	138
LH017A	H17a GOVT PAYMENTS - YA/NSA	
LH017B	H17B GOVT PAYMENTS - PARENTING PAYMENT	138
LH017C	H17C GOVT PAYMENTS - SICKNESS ALLOWANCE	138
LH017D	H17D GOVT PAYMENTS - DISABILITLY SUPPORT PENSION	139
LH017E	H17E GOVT PAYMENTS - FAMILY TAX BENEFIT	
LH017F	H17F GOVT PAYMENTS - OTHER	
LH017G	H17G GOVT PAYMENTS - NONE	139
LH018	H18 FORTNIGHTLY GOVT PAYMENT	
LH019	H19 USE OF MONTHLY PAYMENT CREDIT CARD	
LH020	H20 FREQUENCY OF CLEARING DEBT ON CREDIT CARD	
LH021A	H21(1) SOLD SOMETHING BECAUSE YOU NEEDED MONEY	
LH021B	H21(2) WENT WITHOUT MEALS	141

LH021C	H21(3) HAD TO ASK FAMILY OR FRIENDS FOR MONEY	141
LH021D	H21(4) HAD TO BORROW MONEY JUST TO LIVE ON	141
LH021E	H21(5) DIDN'T GET MEDICINES OR GO TO A DOCTOR	141
LH021F	H21(6) COULDN'T BUY TEXT BOOKS OR OTHER STUDY	
	MATERIALS	
LH021G	H21(7) COULDN'T BUY OTHER THINGS YOU NEEDED	141
LH021H	H21(8) COULDN'T PAY ELECTRICITY, GAS OR PHONE	141
LH0211	H21(9) COULDN'T PAY MORTGAGE/RENT ON TIME	142
LH021J	H21(10) COULDN'T AFFORD TO HEAT YOUR HOME	142
LH022	H22 ABLE TO SAVE MONEY	142
LH023	H23 FREQUENCY OF SAVING MONEY	142
LH024	H24 MANAGING FINANCIALLY	143
SECTION	J : GENERAL ATTITUDES	1 1 1
KJ001A	J1(1) GO TO THE LIBRARY	
LJ001B	J1(2) READ BOOKS	
LJ001D	J1(3) READ DOORSJ1(3) READ NEWSPAPERS OR MAGAZINES	
LJ001D	J1(4) USE THE INTERNET	
LJ001E	J1(5) PLAY SPORT OR DO REGULAR EXERCISE	
LJ001F	J1(6) COMMUNITY-BASED ACTIVITY	
LJ002A	J3(1) THE WORK YOU DO AT SCHOOL/HOME/IN JOB	
LJ002B	J3(2) WHAT YOU DO IN YOUR SPARE TIME	147
LJ002C	J3(3) HOW YOU GET ON WITH PEOPLE IN GENERAL	
LJ002D	J3(4) THE MONEY YOU GET EACH WEEK	
LJ002E	J3(5) YOUR SOCIAL LIFE	
LJ002F	J3(6) INDEPENDENCE - BEING ABLE TO DO WHAT YOU V	
		147
LJ002G	J3(7) YOUR CAREER PROSPECTS	148
LJ002H	J3(8) YOUR FUTURE	148
LJ002I	J3(9) YOUR LIFE AT HOME	
LJ002J	J3(10) YOUR STANDARD OF LIVING	
LJ002K	J3(11) THE WAY THE COUNTRY IS RUN	
LJ002L	J3(12) THE STATE OF THE ECONOMY	
LJ002M	J3(13) WHERE YOU LIVE	149
LJ002N	J3(14) YOUR LIFE AS A WHOLE	149
LK005	WILLING TO PARTICIPATE IN FUTURE	149

#### SAMPLE ITEM 1: 2005 STUDY STATUS

		Frequency	Percent	Valid Percent	Cumulative Percent
Valid	1 University/TAFE study	702	17.9	17.9	17.9
	2 Apprenticeship/Traineeship	86	2.2	2.2	20.1
	3 Deferred Uni/TAFE study	55	1.4	1.4	21.5
	4 No study	3071	78.5	78.5	100.0
	Total	3914	100.0	100.0	

#### SAMPLE ITEM 2: JOB AT 2005 INTERVIEW

		Frequency	Percent	Valid Percent	Cumulative Percent
Valid	1 Yes	3554	90.8	90.8	90.8
	2 No	360	9.2	9.2	100.0
	Total	3914	100.0	100.0	

#### SAMPLE ITEM 3:

#### MARITAL STATUS AT 2005 INTERVIEW

		Frequency	Percent	Valid Percent	Cumulative Percent
Valid	1 Married	527	13.5	13.5	13.5
	2 De facto	865	22.1	22.1	35.6
	3 Never married	2492	63.7	63.7	99.2
	4 Separated	24	.6	.6	99.8
	5 Divorced	4	.1	.1	99.9
	6 Widowed	2	.1	.1	100.0
	Total	3914	100.0	100.0	( <b></b> )

#### SAMPLE ITEM 4:

#### 2005 SAMPLE STATE

		Frequency	Percent	Valid Percent	Cumulative Percent
Valid	1 NSW	786	20.1	20.1	20.1
	2 VIC	922	23.6	23.6	43.6
	3 QLD	761	19.4	19.4	63.1
	4 SA	547	14.0	14.0	77.1
	5 WA	490	12.5	12.5	89.6
	6 TAS	140	3.6	3.6	93.2
	7 NT	92	2.4	2.4	95.5
	8 ACT	176	4.5	4.5	100.0
	Total	3914	100.0	100.0	

### METHOD: METHOD OF INTERVIEW

		Frequency	Percent	Valid Percent	Cumulative Percent
Valid	1 Self-completion web interview	774	19.8	19.8	19.8
	2 Interviewed by telephone	3140	80.2	80.2	100.0
	Total	3914	100.0	100.0	

#### AT THE TIME OF THE 2006 INTERVIEW, NONE OF THE MEMBERS OF THE Y95 COHORT REMAINED AT SECONDARY SCHOOL (SECTION A), OR HAD RECENTLY MADE THE TRANSITION FROM SECONDARY SCHOOL TO EMPLOYMENT OR FURTHER STUDY (SECTION B). SECTIONS [A] AND [B] HAVE BEEN DELETED

#### SECTION C: POST-SCHOOL STUDY

PRE CA1	IF UNIVERSITY/TAFE STUDY AT LAST INTV 2005 CA2=1 OR 2005 CA6=1 OR	
	2005 CA17=1 OR	
	2005 CA10=1 AND CA11=1	
	2005 C82=3 AND C84=1-13	GO TO CA1
	IF APPRENTICE/TRAINEE AT LAST INTV 2005 CD7=1 OR 2005 CD8=1 OR	
	2005 C82=1,2	GO TO CA3
	IF DEFERRED UNI/TAFE STUDY AT LAST INTV 2005 CA20=3 AND C82=4	GO TO CA4

#### ELSE GO TO CA7

### CA1 AT YOUR LAST INTERVIEW ON (DATE OF LAST INTV.) WE RECORDED THAT YOU WERE DOING (QUAL FROM SAMPLE) STUDIES, WAS THAT CORRECT?

1. Yes 2. No

GO TO CA7

#### LCA001 CA1 CONFIRMATION OF 2004 STUDY

		Frequency	Percent	Valid Percent	Cumulative Percent
Valid	1 Yes	684	17.5	97.4	97.4
	2 No	18	.5	2.6	100.0
	Total	702	17.9	100.0	
Missing	System	3212	82.1		
Total		3914	100.0		

#### CA2 ARE YOU STILL DOING (QUAL FROM SAMPLE) STUDIES OR HAVE YOU STOPPED THEM?

1. Still doing

2.

Finished/stopped

GO TO CA28 GO TO CA18

#### LCA002 CA2 CONTINUATION OF 2005 STUDY

		Frequency	Percent	Valid Percent	Cumulative Percent
Valid	1 Still doing	378	9.7	55.3	55.3
	2 Finished/stopped	306	7.8	44.7	100.0
	Total	684	17.5	100.0	
Missing	System	3230	82.5		
Total		3914	100.0		

#### CA3 AT YOUR LAST INTERVIEW ON (DATE OF LAST INTV.) WE RECORDED THAT YOU WERE DOING AN APPRENTICESHIP OR TRAINEESHIP, WAS THAT CORRECT?

1. Yes

2. No

GO TO CD8 GO TO CA7

#### LCA003 CA3 CONFIRMATION OF 2005 APPRENTICESHIP/TRAINEESHIP

		Frequency	Percent	Valid Percent	Cumulative Percent
Valid	1 Yes	84	2.1	97.7	97.7
	2 No	2	.1	2.3	100.0
	Total	86	2.2	100.0	
Missing	System	3828	97.8		
Total		3914	100.0		

#### CA4 AT YOUR LAST INTERVIEW ON (DATE OF LAST INTV.) WE RECORDED THAT YOU HAD DEFERRED FROM (QUAL FROM SAMPLE) STUDIES, WAS THAT CORRECT?

1. Yes 2. No

GO TO CA7

GO TO CA7

#### LCA004 CA4 CONFIRMATION OF DEFERRED STUDIES

		Frequency	Percent	Valid Percent	Cumulative Percent
Valid	1 Yes	54	1.4	98.2	98.2
	2 No	1	.0	1.8	100.0
	Total	55	1.4	100.0	
Missing	System	3859	98.6		
Total		3914	100.0		

### CA5 DID YOU EVER RESUME THOSE STUDIES?

1. Yes

2. No

## LCA005 CA5 RESUMPTION OF DEFERRED STUDIES

		Frequency	Percent	Valid Percent	Cumulative Percent
Valid	1 Yes	21	.5	38.9	38.9
	2 No	33	.8	61.1	100.0
	Total	54	1.4	100.0	
Missing	System	3860	98.6		
Total		3914	100.0		

#### CA6 ARE YOU STILL DOING (QUAL FROM SAMPLE) STUDIES OR HAVE YOU STOPPED THEM?

1. Still doing

2. Finished/stopped

#### GO TO CA29 GO TO CA18

#### LCA006 CA6 CONTINUATION OF RESUMED STUDIES

		Frequency	Percent	Valid Percent	Cumulative Percent
Valid	1 Still doing	18	.5	85.7	85.7
	2 Finished/stopped	3	.1	14.3	100.0
	Total	21	.5	100.0	
Missing	System	3893	99.5		
Total		3914	100.0		

#### CA7 SINCE YOUR LAST INTERVIEW ON (DATE OF LAST INTV.), HAVE YOU STARTED AN APPRENTICESHIP, TRAINEESHIP OR ANY FULL TIME OR PART TIME STUDY OR TRAINING AT UNIVERSITY, TAFE OR OTHER EDUCATIONAL INSTITUTION?

- 1. Yes
- 2. No

GO TO PRE D1

GO TO CD1

GO TO CD1

#### LCA007 CA7 NEW STUDY OR TRAINING SINCE LAST INTERVIEW

		Frequency	Percent	Valid Percent	Cumulative Percent
Valid	1 Yes	319	8.2	10.2	10.2
	2 No	2806	71.7	89.8	100.0
	Total	3125	79.8	100.0	
Missing	System	789	20.2		
Total		3914	100.0		

#### CA8 WHAT WAS THE FIRST STUDY OR TRAINING YOU STARTED AFTER (DATE OF LAST INTV.) WAS IT...(READ OUT)

- 1. An apprenticeship,
- 2. A traineeship
- 3. Full time study, or
- 4. Part time study

#### LCA008 CA8 TYPE OF STUDY OR TRAINING

		Frequency	Percent	Valid Percent	Cumulative Percent
Valid	1 An apprenticeship	13	.3	4.1	4.1
	2 A traineeship	22	.6	6.9	11.0
	3 Full-time study	101	2.6	31.7	42.6
	4 Part-time study	183	4.7	57.4	100.0
	Total	319	8.2	100.0	
Missing	System	3595	91.8		
Total		3914	100.0		

## CA9 WHEN DID YOU START THIS STUDY?

04	_	07
----	---	----

Mor	nth	Year	

		Frequency	Percent	Valid Percent	Cumulative Percent
Valid	1 January	30	.8	10.6	10.6
	2 February	92	2.4	32.4	43.0
	3 March	38	1.0	13.4	56.3
	4 April	7	.2	2.5	58.8
	5 May	11	.3	3.9	62.7
	6 June	19	.5	6.7	69.4
	7 July	35	.9	12.3	81.7
	8 August	11	.3	3.9	85.6
	9 September	14	.4	4.9	90.5
	10 October	16	.4	5.6	96.1
	11 November	5	.1	1.8	97.9
	12 December	6	.2	2.1	100.0
	Total	284	7.3	100.0	
Missing	System	3630	92.7		
Total		3914	100.0		

#### LCA009 CA9 YEAR BEGAN STUDY

		Frequency	Percent	Valid Percent	Cumulative Percent
Valid	4 2004	1	.0	.4	.4
	5 2005	18	.5	6.3	6.7
	6 2006	265	6.8	93.3	100.0
	Total	284	7.3	100.0	
Missing	System	3630	92.7		
Total		3914	100.0		

CA10	WER DIPL	N YOU STARTED THIS COURSE, WHAT TYPE E YOU WORKING TOWARDS - FOR EXAMPL OMA, A TAFE CERTIFICATE, OR SOME OTHE ERTIFICATE: PROBE "WHAT LEVEL CERTIFI	E, A DEGREE, A ER QUALIFICATION?
	1.	Year 12 – but not at secondary school	
	2.	TAFE/VET Certificate 1	GO TO CA14
	3.	TAFE/VET Certificate 2	GO TO CA14
	4.	TAFE/VET Certificate 3	GO TO CA14
	5.	TAFE/VET Certificate 4	GO TO CA14
	6.	TAFE/VET Certificate (Don't know level)	GO TO CA14
	7.	TAFE Diploma	GO TO CA14
	8.	TAFE Advanced Diploma/Associate Degree	GO TO CA14
	9.	A university Diploma	GO TO CA14
	10.	A university Advanced Diploma/Associate Degree	GO TO CA14
	11.	Bachelor Degree (includes honours)	GO TO CA14
	12.	Graduate Diploma/Graduate Certificate	GO TO CA14
	13.	Postgraduate Degree	
		(includes Doctoral Degree/Masters Degree)	GO TO CA14
	14.	Short course or recreational course	
		(eg Two week computing courses, etc)	
	15.	Something else (SPECIFY)	GO TO CA14
	16.	Single module only	
	17.	None	

18. Don't know

LCA010

#### ie. Bentikiew

**CA10 QUALIFICATION TYPE** 

		Frequency	Percent	Valid Percent	Cumulative Percent
Valid	1 Year 12 - but not at secondary school	1	.0	.4	.4
	2 Certificate 1	3	.1	1.1	1.4
	3 Certificate 2	10	.3	3.5	4.9
	4 Certificate 3	20	.5	7.0	12.0
	5 Certificate 4	40	1.0	14.1	26.1
	6 Certificate (DK level)	12	.3	4.2	30.3
	7 TAFE Diploma	28	.7	9.9	40.1
	8 TAFE Advanced Diploma/Assoc Degree	5	.1	1.8	41.9
	9 University Diploma	11	.3	3.9	45.8
	10 University Advanced Dip/Assoc Degree	3	.1	1.1	46.8
	11 Bachelor Degree (includes honours)	46	1.2	16.2	63.0
	12 Graduate Dip/Graduate Cert	34	.9	12.0	75.0
	13 Postgrad Degree (including Doctoral/Masters)	37	.9	13.0	88.0
	14 Short course or recreational course (eg Two week computing	6	.2	2.1	90.1
	15 Something else	20	.5	7.0	97.2
	16 Single module only	4	.1	1.4	98.6
	17 None	1	.0	.4	98.9
	18 Don't know	3	.1	1.1	100.0
	Total	284	7.3	100.0	
Missing	System	3630	92.7		
Total		3914	100.0		

### CA11 ARE YOU STILL DOING IT?

- 1. Yes
  - 2. No

#### GO TO PRE CA12 GO TO CA12

#### LCA011 CA11 CURRENT YR 12 TAFE/SHORT COURSE/MODULE/ETC

		Frequency	Percent	Valid Percent	Cumulative Percent
Valid	1 Yes	12	.3	80.0	80.0
	2 No	3	.1	20.0	100.0
	Total	15	.4	100.0	
Missing	System	3899	99.6		
Total		3914	100.0		

#### PRE CA12 IF CA10=1 GO TO C92 ELSE GO TO PRE D1

### CA12 WHICH MONTH AND YEAR DID YOU STOP DOING IT?

	04 - 07
Month	Year

#### LCA012 CA12 MONTH FINISHED STUDY

		Frequency	Percent	Valid Percent	Cumulative Percent
Valid	3 March	1	.0	33.3	33.3
	6 June	1	.0	33.3	66.7
	7 July	1	.0	33.3	100.0
	Total	3	.1	100.0	
Missing	System	3911	99.9		
Total		3914	100.0		

#### LCA012 CA12 YEAR FINISHED STUDY

		Frequency	Percent	Valid Percent	Cumulative Percent
Valid	6 2006	3	.1	100.0	100.0
Missing	System	3911	99.9		
Total		3914	100.0		

# CA13 DID YOU MAINLY STUDY FOR THIS QUALIFICATION FULL TIME OR PART TIME?

- 1. Full time
- 2. Part time
- 3. Equally full time and part time

#### LCA013 CA13 FULL-TIME OR PART-TIME STUDY

		Frequency	Percent	Valid Percent	Cumulative Percent
Valid	2 Part-time	3	.1	100.0	100.0
Missing	System	3911	99.9		
Total		3914	100.0		

#### NOW GO TO C82

#### CA14 WHAT WAS THE FULL NAME OF THE QUALIFICATION YOU STARTED? (RECORD FULL NAME EG. CERTIFICATE VI IN JOURNALISM, DIPLOMA IN AUTOMOTIVE ENGINEERING)

# CA15 WHAT WAS YOUR MAIN AREA OF STUDY WHEN YOU STARTED THIS COURSE?

#### LCA015 CA15 FOSCTEC CODE

		Frequency	Percent	Valid Percent	Cumulative Percent
Valid	1-999998 Area of study code	269	6.9	6.9	100.0
Missing	System	3645	93.1		
Total		3914	100.0		

#### CA16 WHAT WAS THE NAME OF THE INSTITUTION WHERE YOU FIRST STARTED THIS (CA14 QUAL)? (PROBE FOR FULL NAME OF INSTITUTION)

#### LCA016 CA16 INSTITUTION

		Frequency	Percent	Valid Percent	Cumulative Percent
5		263	6.7	97.8	97.8
	920000 Business or other college unknown state	1	.0	.4	98.1
	930000 Skillshare, job link or DEETYA	1	.0	.4	98.5
	960000 In-house	3	.1	1.1	99.6
	970000 non-classifiable	1	.0	.4	100.0
	Total	269	6.9	100.0	
Missing	System	3645	93.1		
Total		3914	100.0		

#### CA17 ARE YOU STILL DOING THAT (CA14 QUAL)?


GO TO CB1

1. Yes 2. No

#### LCA017 CA17 CURRENT QUALIFICATION STUDY

		Frequency	Percent	Valid Percent	Cumulative Percent
Valid	1 Yes	230	5.9	85.5	85.5
	2 No	39	1.0	14.5	100.0
	Total	269	6.9	100.0	
Missing	System	3645	93.1		
Total		3914	100.0		

# CA18 WHICH MONTH AND YEAR DID YOU STOP DOING THE (CA14 QUAL/QUAL FROM SAMPLE)?



#### LCA018 CA18 MONTH STOPPED STUDY

		Frequency	Percent	Valid Percent	Cumulative Percent
Valid	1 January	10	.3	2.9	2.9
	2 February	9	.2	2.6	5.5
	3 March	14	.4	4.0	9.5
	4 April	9	.2	2.6	12.1
	5 May	10	.3	2.9	14.9
	6 June	44	1.1	12.6	27.6
	7 July	22	.6	6.3	33.9
	8 August	11	.3	3.2	37.1
	9 September	18	.5	5.2	42.2
	10 October	31	.8	8.9	51.1
	11 November	83	2.1	23.9	75.0
	12 December	80	2.0	23.0	98.0
	88 Month unknown	7	.2	2.0	100.0
	Total	348	8.9	100.0	
Missing	System	3566	91.1		
Total		3914	100.0		

#### LCA018 CA18 YEAR STOPPED STUDY

		Frequency	Percent	Valid Percent	Cumulative Percent
Valid	5 2005	163	4.2	46.8	46.8
	6 2006	182	4.6	52.3	99.1
	88 Year unknown	3	.1	.9	100.0
	Total	348	8.9	100.0	
Missing	System	3566	91.1		
Total		3914	100.0		

#### CA19 DID YOU MAINLY STUDY FOR THIS QUALIFICATION FULL TIME OR PART TIME?

- 1. Full time
- 2. Part time
- 3. Equally full time and part time

#### LCA019 CA19 FULL-TIME OR PART-TIME STUDY

		Frequency	Percent	Valid Percent	Cumulative Percent
Valid	1 Full-time	160	4.1	46.0	46.0
	2 Part-time	177	4.5	50.9	96.8
	3 Equally full-time and part-time	11	.3	3.2	100.0
	Total	348	8.9	100.0	
Missing	System	3566	91.1		
Total		3914	100.0		

#### CA20 DID YOU COMPLETE IT, WITHDRAW FROM IT, DEFER YOUR STUDIES OR CHANGE TO A DIFFERENT COURSE?

- 1. Completed
- 2. Withdrew (INCL. DROPPED OUT, FAILED)
- 3. Deferred
- 4. Changed to another course

#### GO TO CA22 GO TO CA22 GO TO CC1

#### LCA020 CA20 STUDY COMPLETED, WITHDRAWN, DEFERRED OR CHANGED

		Frequency	Percent	Valid Percent	Cumulative Percent
Valid	1 Completed	245	6.3	70.4	70.4
	2 Withdrew (INCL DROPPED OUT, FAILED)	54	1.4	15.5	85.9
	3 Deferred	46	1.2	13.2	99.1
	4 Changed to another course	3	.1	.9	100.0
	Total	348	8.9	100.0	
Missing	System	3566	91.1		
Total		3914	100.0		

#### CA21 I'M GOING TO READ OUT SOME STATEMENTS ABOUT YOUR (CA14 QUAL/QUAL FROM SAMPLE). PLEASE TELL ME WHETHER YOU STRONGLY AGREE, AGREE, DISAGREE OR STRONGLY DISAGREE WITH EACH ONE.

- a The study or training developed my problem solving skills.
- b The study or training sharpened my analytic skills.
- c It helped me develop my ability to work as a team member.
- d As a result of the study or training,
- I feel confident about tackling unfamiliar problems.
- e It improved my skills in communication.
- f It helped me to develop the ability to plan my own work.
- g Overall I was satisfied with the quality of the study or training.
- h It has improved my career prospects.
  - 1. Strongly agree
  - 2. Agree
  - 3. Disagree
  - 4. Strongly Disagree
  - 5. (Unsure/can't say)

#### LCA021A CA21(1) PROBLEM SOLVING SKILLS

		Frequency	Percent	Valid Percent	Cumulative Percent
Valid	1 Strongly agree	78	2.0	31.8	31.8
	2 Agree	144	3.7	58.8	90.6
	3 Disagree	19	.5	7.8	98.4
	4 Strongly disagree	1	.0	.4	98.8
	5 Unsure/can't say	3	.1	1.2	100.0
	Total	245	6.3	100.0	
Missing	System	3669	93.7		
Total		3914	100.0		

#### LCA021B CA21(2) ANALYTIC SKILLS

		Frequency	Percent	Valid Percent	Cumulative Percent
Valid	1 Strongly agree	79	2.0	32.2	32.2
	2 Agree	150	3.8	61.2	93.5
	3 Disagree	11	.3	4.5	98.0
	4 Strongly disagree	1	.0	.4	98.4
	5 Unsure/can't say	4	.1	1.6	100.0
	Total	245	6.3	100.0	
Missing	System	3669	93.7		
Total		3914	100.0		

#### LCA021C CA21(3) ABILITY TO WORK AS A TEAM MEMBER

		Frequency	Percent	Valid Percent	Cumulative Percent
Valid	1 Strongly agree	57	1.5	23.3	23.3
	2 Agree	140	3.6	57.1	80.4
	3 Disagree	38	1.0	15.5	95.9
	4 Strongly disagree	3	.1	1.2	97.1
	5 Unsure/can't say	7	.2	2.9	100.0
	Total	245	6.3	100.0	
Missing	System	3669	93.7		
Total		3914	100.0		

#### LCA021D CA21(4) CONFIDENCE IN TACKLING UNFAMILIAR PROBLEMS

		Frequency	Percent	Valid Percent	Cumulative Percent
Valid	1 Strongly agree	65	1.7	26.5	26.5
	2 Agree	150	3.8	61.2	87.8
	3 Disagree	25	.6	10.2	98.0
	4 Strongly disagree	1	.0	.4	98.4
	5 Unsure/can't say	4	.1	1.6	100.0
	Total	245	6.3	100.0	
Missing	System	3669	93.7		
Total		3914	100.0		

#### LCA021E CA21(5) COMMUNICATION SKILLS

		Frequency	Percent	Valid Percent	Cumulative Percent
Valid	1 Strongly agree	76	1.9	31.0	31.0
	2 Agree	138	3.5	56.3	87.3
	3 Disagree	28	.7	11.4	98.8
	4 Strongly disagree	1	.0	.4	99.2
	5 Unsure/can't say	2	.1	.8	100.0
	Total	245	6.3	100.0	
Missing	System	3669	93.7		
Total		3914	100.0		

#### LCA021F CA21(6) WORK PLANNING

		Frequency	Percent	Valid Percent	Cumulative Percent
Valid	1 Strongly agree	66	1.7	26.9	26.9
	2 Agree	146	3.7	59.6	86.5
	3 Disagree	28	.7	11.4	98.0
	4 Strongly disagree	2	.1	.8	98.8
	5 Unsure/can't say	3	.1	1.2	100.0
	Total	245	6.3	100.0	
Missing	System	3669	93.7		
Total		3914	100.0		

#### LCA021G CA21(7) OVERALL SATISFACTION WITH QUALITY OF TRAINING

\_

		Frequency	Percent	Valid Percent	Cumulative Percent
Valid	1 Strongly agree	77	2.0	31.4	31.4
	2 Agree	140	3.6	57.1	88.6
	3 Disagree	20	.5	8.2	96.7
	4 Strongly disagree	5	.1	2.0	98.8
	5 Unsure/can't say	3	.1	1.2	100.0
	Total	245	6.3	100.0	
Missing	System	3669	93.7		
Total		3914	100.0		

#### LCA021H CA21(8) IMPROVED CAREER PROSPECTS

		Frequency	Percent	Valid Percent	Cumulative Percent
Valid	1 Strongly agree	120	3.1	49.0	49.0
	2 Agree	111	2.8	45.3	94.3
	3 Disagree	11	.3	4.5	98.8
	5 Unsure/can't say	3	.1	1.2	100.0
	Total	245	6.3	100.0	
Missing	System	3669	93.7		
Total		3914	100.0		

## NOW GO TO CA24

#### I AM GOING TO READ OUT A LIST OF REASONS WHY PEOPLE MIGHT **CA22** DEFER OR WITHDRAW FROM A COURSE OF STUDY. FOR EACH ONE PLEASE TELL ME WHETHER IT WAS A FACTOR IN YOUR DECISION. You had problems juggling study and work commitments 1. Yes No You wanted to get a job, apprenticeship or traineeship 2. Yes No Financially you couldn't afford to continue 3. Yes No 4. You just lost interest Yes No 5. You never really wanted to study Yes No The course turned out to be not what you wanted 6. Yes No It wouldn't have led to a good job or career 7. Yes No

- You had been getting poor results
   The study load was too heavy
- 10. You never really intended to complete the course Yes No

Yes

Yes

Yes

Yes

No

No

No

No

- 11. Because of problems with access or transport
- 12. Because of health or personal reasons

#### LCA022A CA22(1) PROBLEMS JUGGLING STUDY AND WORK

		Frequency	Percent	Valid Percent	Cumulative Percent
Valid	1 Yes	61	1.6	61.0	61.0
	2 No	39	1.0	39.0	100.0
	Total	100	2.6	100.0	
Missing	System	3814	97.4		
Total		3914	100.0		

#### LCA022B CA22(2) WANTED TO GET A JOB/APP.SHIP/TRAIN.SHIP

		Frequency	Percent	Valid Percent	Cumulative Percent
Valid	1 Yes	18	.5	18.0	18.0
	2 No	82	2.1	82.0	100.0
	Total	100	2.6	100.0	
Missing	System	3814	97.4		
Total		3914	100.0		

#### LCA022C CA22(3) FINANCIALLY YOU COULDN'T AFFORD TO CONTINUE

		Frequency	Percent	Valid Percent	Cumulative Percent
Valid	1 Yes	22	.6	22.0	22.0
	2 No	78	2.0	78.0	100.0
	Total	100	2.6	100.0	
Missing	System	3814	97.4		
Total		3914	100.0		

#### LCA022D CA22(4) YOU JUST LOST INTEREST

		Frequency	Percent	Valid Percent	Cumulative Percent
Valid	1 Yes	32	.8	32.0	32.0
	2 No	68	1.7	68.0	100.0
	Total	100	2.6	100.0	
Missing	System	3814	97.4		
Total		3914	100.0		

#### LCA022E CA22(5) YOU NEVER REALLY WANTED TO STUDY

		Frequency	Percent	Valid Percent	Cumulative Percent
Valid	1 Yes	11	.3	11.0	11.0
	2 No	89	2.3	89.0	100.0
	Total	100	2.6	100.0	
Missing	System	3814	97.4		
Total		3914	100.0		

### LCA022F CA22(6) THE COURSE TURNED OUT TO BE NOT WHAT WANTED

		Frequency	Percent	Valid Percent	Cumulative Percent
Valid	1 Yes	30	.8	30.0	30.0
	2 No	70	1.8	70.0	100.0
	Total	100	2.6	100.0	
Missing	System	3814	97.4		
Total		3914	100.0		

#### LCA022G CA22(7) IT WOULDN'T HAVE LED TO A GOOD JOB OR CAREER

-

		Frequency	Percent	Valid Percent	Cumulative Percent
Valid	1 Yes	14	.4	14.0	14.0
	2 No	86	2.2	86.0	100.0
	Total	100	2.6	100.0	
Missing	System	3814	97.4		
Total		3914	100.0		

#### LCA022H CA22(8) YOU HAD BEEN GETTING POOR RESULTS

		Frequency	Percent	Valid Percent	Cumulative Percent
Valid	1 Yes	12	.3	12.0	12.0
	2 No	88	2.2	88.0	100.0
	Total	100	2.6	100.0	
Missing	System	3814	97.4		
Total		3914	100.0		

#### LCA022I CA22(9) THE STUDY LOAD WAS TOO HEAVY

		Frequency	Percent	Valid Percent	Cumulative Percent
Valid	1 Yes	21	.5	21.0	21.0
	2 No	79	2.0	79.0	100.0
	Total	100	2.6	100.0	
Missing	System	3814	97.4		
Total		3914	100.0		

Ξ

#### LCA022J CA22(10) YOU NEVER REALLY INTENDED TO COMPLETE

		Frequency	Percent	Valid Percent	Cumulative Percent
Valid	1 Yes	4	.1	4.0	4.0
	2 No	96	2.5	96.0	100.0
	Total	100	2.6	100.0	
Missing	System	3814	97.4		
Total		3914	100.0		

### LCA022K CA22(11) PROBLEMS WITH ACCESS/TRANSPORT

		Frequency	Percent	Valid Percent	Cumulative Percent
Valid	1 Yes	5	.1	5.0	5.0
	2 No	95	2.4	95.0	100.0
	Total	100	2.6	100.0	
Missing	System	3814	97.4		
Total		3914	100.0		

#### LCA022L CA22(12) BECAUSE OF HEALTH OR PERSONAL REASONS

		Frequency	Percent	Valid Percent	Cumulative Percent
Valid	1 Yes	27	.7	27.0	27.0
	2 No	73	1.9	73.0	100.0
	Total	100	2.6	100.0	
Missing	System	3814	97.4		
Total		3914	100.0		

#### AND WHAT WAS YOUR MAIN REASON FOR **CA23** DEFERRING/WITHDRAWING?

- You had problems juggling study and work commitments 1.
  - You wanted to get a job, apprenticeship or traineeship
- Financially you couldn't afford to continue 3.
- You just lost interest 4.

2.

- 5. You never really wanted to study
- The course turned out to be not what you wanted 6.
- 7. It wouldn't have led to a good job or career
- You had been getting poor results 8.
- 9. The study load was too heavy
- You never really intended to complete the course 10.
- Because of problems with access or transport 11.
- Because of health or personal reasons 12.
- Other (SPECIFY 13.

#### LCA023 **CA23 MAIN REASON FOR DEFERRING/WITHDRAWING**

		Frequency	Percent	Valid Percent	Cumulative Percent
Valid	1 You had problems juggling study and work commitments	44	1.1	44.0	44.0
	2 You wanted to get a job, apprenticeship or traineeship	6	.2	6.0	50.0
	3 Financially you couldn't afford to continue	3	.1	3.0	53.0
	4 You just lost interest	4	.1	4.0	57.0
	5 You never really wanted to study	3	.1	3.0	60.0
	6 The course turned out to be not what you wanted	5	.1	5.0	65.0
	7 It wouldn't have led to a good job or career	5	.1	5.0	70.0
	9 The study load was too heavy	2	.1	2.0	72.0
	10 You never really intended to complete the course	1	.0	1.0	73.0
	11 Because of problems with access or transport	1	.0	1.0	74.0
	12 Because of health or personal reasons	15	.4	15.0	89.0
	14 Other	11	.3	11.0	100.0
	Total	100	2.6	100.0	
Missing	System	3814	97.4		
Total		3914	100.0		

## **CA24**

#### WHILE YOU WERE DOING THAT (CA14 QUAL/QUAL FROM SAMPLE), DID YOU STUDY AT THE SAME INSTITUTION THE WHOLE TIME? Yes

1. 2.

GO TO C82

No

#### **CA24 NO CHANGE OF INSTITUTION DURING STUDY** LCA024

		Frequency	Percent	Valid Percent	Cumulative Percent
Valid	1 Yes	336	8.6	97.4	97.4
	2 No	9	.2	2.6	100.0
	Total	345	8.8	100.0	
Missing	System	3569	91.2		
Total		3914	100.0		

#### CA25 WHAT INSTITUTION WERE YOU STUDYING AT WHEN YOU (FINISHED/STOPPED DOING) THAT COURSE? (PROBE FOR FULL NAME OF INSTITUTION)

#### LCA025 CA25 INSTITUTION CODE

		Frequency	Percent	Valid Percent	Cumulative Percent
campus inf	Institution codes – including campus information	8	.2	88.9	88.9
	960000 In-house	1	.0	11.1	100.0
	Total	9	.2	100.0	
Missing	System	3905	99.8		
Total		3914	100.0		

#### CA26 I AM GOING TO READ OUT A LIST OF REASONS WHY PEOPLE MIGHT CHANGE FROM ONE INSTITUTION TO ANOTHER. FOR EACH ONE PLEASE TELL ME WHETHER IT WAS A FACTOR IN YOUR DECISION TO MOVE TO CA25.

1.	The place you moved from wasn't your first choice.	Yes	No
2.	The place you went to provides better quality education	Yes	No
3.	You had been getting poor results	Yes	No
4.	The course at the first place wasn't exactly		
	what you wanted	Yes	No
5.	The course you wanted wasn't available		
	at the first institution	Yes	No
6.	Because of easier access or better transport	Yes	No
7.	Because of health or personal reasons	Yes	No

#### LCA026A CA26(1) THE PLACE YOU MOVED FROM WASN'T 1<sup>ST</sup> CHOICE

		Frequency	Percent	Valid Percent	Cumulative Percent
Valid	2 No	9	.2	100.0	100.0
Missing	System	3905	99.8		
Total		3914	100.0		

#### LCA026B CA26(2) MOVED TO GET BETTER QUALITY EDUCATION

		Frequency	Percent	Valid Percent	Cumulative Percent
Valid	1 Yes	3	.1	33.3	33.3
	2 No	6	.2	66.7	100.0
	Total	9	.2	100.0	
Missing	System	3905	99.8		
Total		3914	100.0		

#### LCA026C CA26(3) YOU HAD BEEN GETTING POOR RESULTS

		Frequency	Percent	Valid Percent	Cumulative Percent
Valid	2 No	9	.2	100.0	100.0
Missing	System	3905	99.8		
Total		3914	100.0		

#### LCA026D CA26(4) COURSE WASN'T EXACTLY WHAT YOU WANTED

		Frequency	Percent	Valid Percent	Cumulative Percent
Valid	1 Yes	2	.1	22.2	22.2
	2 No	7	.2	77.8	100.0
	Total	9	.2	100.0	
Missing	System	3905	99.8		
Total		3914	100.0		

## LCA026E CA26(5) DESIRED COURSE NOT AVAILABLE AT 1<sup>ST</sup> INSTITUTION

		Frequency	Percent	Valid Percent	Cumulative Percent
Valid	1 Yes	4	.1	44.4	44.4
	2 No	5	.1	55.6	100.0
	Total	9	.2	100.0	
Missing	System	3905	99.8		
Total		3914	100.0		

#### LCA026F CA26(6) EASIER ACCESS/BETTER TRANSPORT

		Frequency	Percent	Valid Percent	Cumulative Percent
Valid	1 Yes	3	.1	33.3	33.3
	2 No	6	.2	66.7	100.0
	Total	9	.2	100.0	
Missing	System	3905	99.8		
Total		3914	100.0		

#### LCA026G CA26(7) HEALTH OR PERSONAL REASONS

		Frequency	Percent	Valid Percent	Cumulative Percent
Valid	1 Yes	2	.1	22.2	22.2
	2 No	7	.2	77.8	100.0
	Total	9	.2	100.0	
Missing	System	3905	99.8		
Total		3914	100.0		

#### CA27 AND WHAT WAS YOUR MAIN REASON FOR CHANGING?

- 1. The place you moved from wasn't your first choice.
- 2. The place you went to provides better quality education
- You had been getting poor results 3.
- The course at the first place wasn't exactly what you wanted 4.
- The course you wanted wasn't available at the first institution 5.

)

- Because of easier access or better transport 6.
- 7. Because of health or personal reasons Other (SPECIFY 8.

#### LCA027 **CA27 MAIN REASON FOR CHANGING INSTITUTIONS**

		Frequency	Percent	Valid Percent	Cumulative Percent
Valid	2 The place you went to provides better quality education	1	.0	11.1	11.1
	5 The course you wanted wasn't available at the first institution	2	.1	22.2	33.3
	6 Because of easier access or better transport	1	.0	11.1	44.4
	7 Because of health or personal reasons	2	.1	22.2	66.7
	8 Other	3	.1	33.3	100.0
	Total	9	.2	100.0	
Missing	System	3905	99.8		
Total		3914	100.0		

#### NOW GO TO C82

#### IS IT THE SAME COURSE AS THE ONE YOU WERE DOING LAST **CA28** YEAR? 1. Yes GO TO CA39

2. No GO TO CA30

#### LCA028 **CA28 SAME COURSE AS REPORTED IN 2003**

		Frequency	Percent	Valid Percent	Cumulative Percent
Valid	1 Yes	370	9.5	97.9	97.9
	2 No	8	.2	2.1	100.0
	Total	378	9.7	100.0	
Missing	System	3536	90.3		
Total		3914	100.0		

#### IS IT THE SAME COURSE AS THE ONE YOU WERE DOING WHEN YOU **CA29** DEFERRED?

1. Yes 2.

#### GO TO CA39

No

#### LCA029 **CA29 SAME COURSE AS REPORTED AS DEFERRED IN 2003**

		Frequency	Percent	Valid Percent	Cumulative Percent
Valid	1 Yes	16	.4	88.9	88.9
	2 No	2	.1	11.1	100.0
	Total	18	.5	100.0	
Missing	System	3896	99.5		

Total 3914

# CA30 WHAT IS THE NAME OF THE COURSE YOU ARE DOING NOW?CA31 WHAT IS YOUR MAIN AREA OF STUDY IN THIS COURSE?

100.0

#### LCA031 CA31 FOSCTEC CODE

		Frequency	Percent	Valid Percent	Cumulative Percent
Valid	Institution codes – including campus information	10	.2	100.0	100.0
Missing	System	3905	99.8		
Total		3914	100.0		

#### CA32 I AM GOING TO READ OUT A LIST OF REASONS WHY PEOPLE MIGHT CHANGE FROM ONE COURSE TO ANOTHER. FOR EACH ONE PLEASE TELL ME WHETHER IT WAS A FACTOR IN YOUR DECISION TO CHANGE COURSE?

1.	Course costs were too high in the first course	Yes	No
2.	The first course was a pre-requisite for the second	Yes	No
3.	You didn't like the first course	Yes	No
4.	The first course turned out to be not what you wanted	Yes	No
5.	There were better career prospects		
	from the second course	Yes	No
6.	You had been getting poor results	Yes	No
7.	The study load was too heavy	Yes	No
8.	You would really have preferred to do the second course	Yes	No
9.	Because of health or personal reasons	Yes	No

#### LCA032A CA32(1) COURSE COSTS WERE TOO HIGH IN 1<sup>ST</sup> COURSE

		Frequency	Percent	Valid Percent	Cumulative Percent
Valid	2 No	10	.3	100.0	100.0
Missing	System	3904	99.7		
Total		3914	100.0		

#### LCA032B CA32(2) 1ST COURSE WAS A PRE-REQUISITE FOR 2ND

		Frequency	Percent	Valid Percent	Cumulative Percent
Valid	1 Yes	1	.0	10.0	10.0
	2 No	9	.2	90.0	100.0
	Total	10	.3	100.0	
Missing	System	3904	99.7		
Total		3914	100.0		

#### LCA032C CA32(3) YOU DIDN'T LIKE THE 1ST COURSE

		Frequency	Percent	Valid Percent	Cumulative Percent
Valid	1 Yes	4	.1	40.0	40.0
	2 No	6	.2	60.0	100.0
	Total	10	.3	100.0	
Missing	System	3904	99.7		
Total		3914	100.0		

#### LCA032D CA32(4) TURNED OUT TO BE NOT WHAT YOU WANTED

		Frequency	Percent	Valid Percent	Cumulative Percent
Valid	1 Yes	5	.1	50.0	50.0
	2 No	5	.1	50.0	100.0
	Total	10	.3	100.0	
Missing	System	3904	99.7		
Total		3914	100.0		

#### LCA032E CA32(5) BETTER CAREER PROSPECTS FROM 2<sup>ND</sup> COURSE

		Frequency	Percent	Valid Percent	Cumulative Percent
Valid	1 Yes	7	.2	70.0	70.0
	2 No	3	.1	30.0	100.0
	Total	10	.3	100.0	
Missing	System	3904	99.7		
Total		3914	100.0		

#### LCA032F CA32(6) YOU HAD BEEN GETTING POOR RESULTS

		Frequency	Percent	Valid Percent	Cumulative Percent
Valid	2 No	10	.3	100.0	100.0
Missing	System	3904	99.7		
Total		3914	100.0		

#### LCA032G CA32(7) THE STUDY LOAD WAS TOO HEAVY

		Frequency	Percent	Valid Percent	Cumulative Percent
Valid	2 No	10	.3	100.0	100.0
Missing	System	3904	99.7		
Total		3914	100.0		

## LCA032H CA32(8) WOULD REALLY HAVE PREFERRED 2<sup>ND</sup> COURSE

		Frequency	Percent	Valid Percent	Cumulative Percent
Valid	1 Yes	6	.2	60.0	60.0
	2 No	4	.1	40.0	100.0
	Total	10	.3	100.0	
Missing	System	3904	99.7		
Total		3914	100.0		

#### LCA032I CA32(9) HEALTH OR PERSONAL REASONS

		Frequency	Percent	Valid Percent	Cumulative Percent
Valid	1 Yes	1	.0	10.0	10.0
	2 No	9	.2	90.0	100.0
	Total	10	.3	100.0	
Missing	System	3904	99.7		
Total		3914	100.0		

#### CA33 AND WHAT WAS YOUR MAIN REASON FOR MAKING THE CHANGE?

- 1. Course costs were too high in the first course
- 2. The first course was a pre-requisite for the second
- 3. You didn't like the first course
- 4. The first course turned out to be not what you wanted
- 5. There were better career prospects
  - from the second course
- 6. You had been getting poor results
- 7. The study load was too heavy
- 8. You would really have preferred to do the second course
- 9. Because of health or personal reasons
- 10. Other (SPECIFY\_\_\_\_\_

#### LCA033 CA33 MAIN REASON FOR CHANGING COURSES

		Frequency	Percent	Valid Percent	Cumulative Percent
Valid	4 The first course turned out to be not what you wanted	2	.1	20.0	20.0
	5 There were better career prospects from the second course	2	.1	20.0	40.0
	8 You would really have preferred to do the second course	4	.1	40.0	80.0
	9 Because of health or personal reasons	1	.0	10.0	90.0
	10 Other	1	.0	10.0	100.0
	Total	10	.3	100.0	
Missing	System	3904	99.7		
Total		3914	100.0		

# CA34 WHEN YOU CHANGED COURSE DID YOU ALSO CHANGE INSTITUTION?

- 1. Yes
- 2. No

#### GO TO CA38

\_)

#### LCA034 CA34 CHANGED INSTITUTION WHEN CHANGING COURSE

		Frequency	Percent	Valid Percent	Cumulative Percent
Valid	1 Yes	3	.1	30.0	30.0
	2 No	7	.2	70.0	100.0
	Total	10	.3	100.0	
Missing	System	3904	99.7		
Total		3914	100.0		

#### CA35 WHERE DID YOU MOVE TO? (PROBE FOR FULL NAME OF INSTITUTION)

#### LCA035 CA35 INSTITUTION

		Frequency	Percent	Valid Percent	Cumulative Percent
Valid	Institution codes – including campus information	3	.1	100.0	100.0
Missing	System	3911	99.9		
Total		3914	100.0		

### CA36 I AM GOING TO READ OUT A LIST OF REASONS WHY PEOPLE MIGHT CHANGE FROM ONE INSTITUTION TO ANOTHER. FOR EACH ONE PLEASE TELL ME WHETHER IT WAS A FACTOR IN YOUR DECISION TO MOVE TO INST IN CA35?

1. The place you moved from wasn't your first choice.	Yes	No
2. The place you went to provides better quality education	Yes	No
<ol><li>You had been getting poor results</li></ol>	Yes	No
4. The course at the first place wasn't exactly		
what you wanted	Yes	No
5. The course you wanted wasn't available		
at the first institution	Yes	No
6. Because of easier access or better transport	Yes	No
7. Because of health or personal reasons	Yes	No

# LCA036A CA36(1) THE PLACE YOU MOVED FROM WASN'T 1<sup>ST</sup> CHOICE

		Frequency	Percent	Valid Percent	Cumulative Percent
Valid	1 Yes	1	.0	33.3	33.3
	2 No	2	.1	66.7	100.0
	Total	3	.1	100.0	
Missing	System	3911	99.9		
Total		3914	100.0		

#### LCA036B CA36(2) NEW PLACE PROVIDES BETTER QUALITY EDUCATION

		Frequency	Percent	Valid Percent	Cumulative Percent
Valid	1 Yes	1	.0	33.3	33.3
	2 No	2	.1	66.7	100.0
	Total	3	.1	100.0	
Missing	System	3911	99.9		
Total		3914	100.0		

#### LCA036C CA36(3) YOU HAD BEEN GETTING POOR RESULTS

		Frequency	Percent	Valid Percent	Cumulative Percent
Valid	2 No	3	.1	100.0	100.0
Missing	System	3911	99.9		
Total		3914	100.0		

#### LCA036D CA36(4) COURSE WASN'T EXACTLY WHAT YOU WANTED

		Frequency	Percent	Valid Percent	Cumulative Percent
Valid	1 Yes	1	.0	33.3	33.3
	2 No	2	.1	66.7	100.0
	Total	3	.1	100.0	
Missing	System	3911	99.9		
Total		3914	100.0		

### LCA036E CA36(5) DESIRED COURSE NOT AVAILABLE AT 1<sup>ST</sup> INSTITUTION

		Frequency	Percent	Valid Percent	Cumulative Percent
Valid	1 Yes	1	.0	33.3	33.3
	2 No	2	.1	66.7	100.0
	Total	3	.1	100.0	
Missing	System	3911	99.9		
Total		3914	100.0		

#### LCA036F CA36(6) EASIER ACCESS OR BETTER TRANSPORT

		Frequency	Percent	Valid Percent	Cumulative Percent
Valid	2 No	3	.1	100.0	100.0
Missing	System	3911	99.9		
Total		3914	100.0		

#### LCA036G CA36(7) HEALTH OR PERSONAL REASONS

		Frequency	Percent	Valid Percent	Cumulative Percent
Valid	2 No	3	.1	100.0	100.0
Missing	System	3911	99.9		
Total		3914	100.0		

#### CA37 AND WHAT WAS YOUR MAIN REASON FOR CHANGING?

- 1. The place you moved from wasn't your first choice.
- 2. The place you went to provides better quality education
- 3. You had been getting poor results
- 4. The course at the first place wasn't exactly what you wanted
- 5. The course you wanted wasn't available at the first institution
- 6. Because of easier access or better transport
- 7. Because of health or personal reasons
- 8. Other (SPECIFY\_\_\_\_\_)

#### LCA037 CA37 MAIN REASON FOR CHANGING INSTITUTIONS

		Frequency	Percent	Valid Percent	Cumulative Percent
Valid	2 The place you went to provides better quality education	1	.0	33.3	33.3
	4 The course at the first place wasn't exactly what you want	1	.0	33.3	66.7
	5 The course you wanted wasn't available at the first institution	1	.0	33.3	100.0
	Total	3	.1	100.0	
Missing	System	3911	99.9		
Total		3914	100.0		

### CA38 WHEN DID YOU CHANGE?

		04 - 0	7
Month		Year	

#### LCA038 CA38 MONTH BEGAN CURRENT STUDY

		Frequency	Percent	Valid Percent	Cumulative Percent
Valid	1 January	1	.0	10.0	10.0
	2 February	4	.1	40.0	50.0
	3 March	2	.1	20.0	70.0
	6 June	1	.0	10.0	80.0
	7 July	2	.1	20.0	100.0
	Total	10	.3	100.0	
Missing	System	3904	99.7		
Total		3914	100.0		

#### LCA038 CA38 YEAR BEGAN CURRENT STUDY

		Frequency	Percent	Valid Percent	Cumulative Percent
Valid	6 2006	10	.3	100.0	100.0
Missing	System	3904	99.7		
Total		3914	100.0		

#### NOW GO TO C92

# CA39 ARE YOU STILL STUDYING AT THE SAME UNIVERSITY OR TAFE AS (LAST YEAR/WHEN YOU DEFERRED)?

1. Yes 2. No GO TO C92

#### LCA039 CA39 NO CHANGE OF INSTITUTION SINCE LAST INTERVIEW

		Frequency	Percent	Valid Percent	Cumulative Percent
Valid	1 Yes	383	9.8	99.2	99.2
	2 No	3	.1	.8	100.0
	Total	386	9.9	100.0	
Missing	System	3528	90.1		
Total		3914	100.0		

#### CA40 WHERE ARE YOU STUDYING NOW? (PROBE FOR FULL NAME OF INSTITUTION)

#### LCA040 CA40 INSTITUTION

		Frequency	Percent	Valid Percent	Cumulative Percent
Valid	Institution codes – including campus information	2	.1	66.7	66.7
	960000 In-house	1	.0	33.3	100.0
	Total	3	.1	100.0	
Missing	System	3911	99.9		
Total		3914	100.0		

#### CA40A WHICH CAMPUS IS THAT?

#### CA41 I AM GOING TO READ OUT A LIST OF REASONS WHY PEOPLE MIGHT CHANGE FROM ONE INSTITUTION TO ANOTHER. FOR EACH ONE PLEASE TELL ME WHETHER IT WAS A FACTOR IN YOUR DECISION MOVE TO INST AT CA40?

1.	The place you moved from wasn't your first choice.	Yes	No
2.	The place you went to provides better quality education	Yes	No
3.	You had been getting poor results	Yes	No
4.	The course at the first place wasn't exactly		
	what you wanted	Yes	No
5.	The course you wanted wasn't available		
	at the first institution	Yes	No
6.	Because of easier access or better transport	Yes	No
7.	Because of health or personal reasons	Yes	No

### LCA041A CA41(1) THE PLACE YOU MOVED FROM WASN'T 1<sup>ST</sup> CHOICE

		Frequency	Percent	Valid Percent	Cumulative Percent
Valid	2 No	3	.1	100.0	100.0
Missing	System	3911	99.9		
Total		3914	100.0		

#### LCA041B CA41(2) NEW PLACE PROVIDES BETTER QUALITY EDUCATION

		Frequency	Percent	Valid Percent	Cumulative Percent
Valid	1 Yes	2	.1	66.7	66.7
	2 No	1	.0	33.3	100.0
	Total	3	.1	100.0	
Missing	System	3911	99.9		
Total		3914	100.0		

#### KCA041C CA41(3) YOU HAD BEEN GETTING POOR RESULTS

		Frequency	Percent	Valid Percent	Cumulative Percent
Valid	1 Yes	1	.0	33.3	33.3
	2 No	2	.1	66.7	100.0
	Total	3	.1	100.0	
Missing	System	3911	99.9		
Total		3914	100.0		

#### LCA041D CA41(4) COURSE WASN'T EXACTLY WHAT YOU WANTED

		Frequency	Percent	Valid Percent	Cumulative Percent
Valid	1 Yes	2	.1	66.7	66.7
	2 No	1	.0	33.3	100.0
	Total	3	.1	100.0	
Missing	System	3911	99.9		
Total		3914	100.0		

### LCA041E CA41(5) DESIRED COURSE NOT AVAILABLE AT 1<sup>ST</sup> INSTITUTION

		Frequency	Percent	Valid Percent	Cumulative Percent
Valid	2 No	3	.1	100.0	100.0
Missing	System	3911	99.9		
Total		3914	100.0		

#### LCA041F CA41(6) EASIER ACCESS OR BETTER TRANSPORT

		Frequency	Percent	Valid Percent	Cumulative Percent
Valid	1 Yes	1	.0	33.3	33.3
	2 No	2	.1	66.7	100.0
	Total	3	.1	100.0	
Missing	System	3911	99.9		
Total		3914	100.0		

#### LCA041G CA41(7) HEALTH OR PERSONAL REASONS

		Frequency	Percent	Valid Percent	Cumulative Percent
Valid	2 No	3	.1	100.0	100.0
Missing	System	3911	99.9		
Total		3914	100.0		

#### CA42 AND WHAT WAS YOUR MAIN REASON FOR CHANGING?

- 1. The place you moved from wasn't your first choice.
- 2. The place you went to provides better quality education
- 3. You had been getting poor results
- 4. The course at the first place wasn't exactly what you wanted
- 5. The course you wanted wasn't available at the first institution
- 6. Because of easier access or better transport
- 7. Because of health or personal reasons
- 8. Other (SPECIFY\_\_\_\_\_)

#### LCA042 CA42 MAIN REASON FOR CHANGING INSTITUTIONS

		Frequency	Percent	Valid Percent	Cumulative Percent
Valid	4 The course at the first place wasn't exactly what you want	1	.0	33.3	33.3
	6 Because of easier access or better transport	1	.0	33.3	66.7
	8 Other	1	.0	33.3	100.0
	Total	3	.1	100.0	
Missing	System	3911	99.9		
Total		3914	100.0		

#### NOW GO TO C92

#### ARE YOU CURRENTLY STUDYING FULL TIME OR PART TIME? CB1

- 1. Full time
- 2. Part time
- Equally full time and part time 3.

#### LCB001 **CB1 CURRENT STUDY IS FULL-TIME OR PART-TIME**

		Frequency	Percent	Valid Percent	Cumulative Percent
Valid	1 Full-time	82	2.1	35.7	35.7
	2 Part-time	146	3.7	63.5	99.1
	3 Equally full-time and part-time	2	.1	.9	100.0
	Total	230	5.9	100.0	
Missing	System	3684	94.1		
Total		3914	100.0		

CB2

#### HAVE YOU STUDIED AT THE SAME INSTITUTION FOR THE WHOLE TIME YOU'VE BEEN DOING THIS COURSE?

1. Yes 2.

No

GO TO C93

#### LCB002 **CB2 NO CHANGE OF INSTITUTION DURING COURSE**

		Frequency	Percent	Valid Percent	Cumulative Percent
Valid	1 Yes	230	5.9	100.0	100.0
Missing	System	3684	94.1		
Total		3914	100.0		

No person was interviewed for items LCB003 – LCB005. Frequency tables for these items are not included

CB3	WHE	RE ARE YOU STUDYING NOW? (PROBE FOR FULL NAME OF INSTITUTION)		
CB4	CHA PLE/	GOING TO READ OUT A LIST OF REASONS WHY PE NGE FROM ONE INSTITUTION TO ANOTHER. FOR E ASE TELL ME WHETHER IT WAS A FACTOR IN YOUF NOVE TO CB3.	ACH O	NE
	1.	The place you moved from wasn't your first choice.	Yes	No
	2.	The place you went to provides better quality education	Yes	No
	3.	You had been getting poor results	Yes	No
	4.	The course at the first place wasn't exactly		
	_	what you wanted	Yes	No
	5.	The course you wanted wasn't available		
		at the first institution	Yes	No
	6.	Because of easier access or better transport	Yes	No
	7.	Because of health or personal reasons	Yes	No
CB5	AND	WHAT WAS YOUR MAIN REASON FOR CHANGING?		
	1.	The place you moved from wasn't your first choice.		
	2.	The place you went to provides better quality education		
	3.	You had been getting poor results		
	4.	The course at the first place wasn't exactly what you wanted		
	5.	The course you wanted wasn't available at the first institution		
	6.	Because of easier access or better transport		
	7.	Because of health or personal reasons		
	8.	Other (SPECIFY)		

# **NOW GO TO C93**

#### CC1 WHILE YOU WERE DOING YOUR (CA14 QUAL/QUAL FROM SAMPLE), WERE YOU STUDYING AT THE SAME INSTITUTION THE WHOLE TIME?

1. Yes

2.

GO TO CC5

No

#### LCC001 **CC1 NO CHANGE OF INSTITUTION DURING COURSE**

		Frequency	Percent	Valid Percent	Cumulative Percent
Valid	1 Yes	3	.1	100.0	100.0
Missing	System	3911	99.9		
Total		3914	100.0		

#### WHAT OTHER INSTITUTION DID YOU STUDY YOUR (CA14 CC2 QUAL/QUAL FROM SAMPLE), AT? (PROBE FOR FULL NAME OF INSTITUTION)

#### LCC002 **CC2 INSTITUTION**

No person was interviewed for items LCC002 – LCC005. Frequency tables for these items are not included

#### I AM GOING TO READ OUT A LIST OF REASONS WHY PEOPLE MIGHT CC3 CHANGE FROM ONE INSTITUTION TO ANOTHER. FOR EACH ONE PLEASE TELL ME WHETHER IT WAS A FACTOR IN YOUR DECISION **TO MOVE TO CC2?** 1. The place you moved from wasn't your first choice. Yes No 2. The place you went to provides better quality education Yes No 3. You had been getting poor results Yes No 4. The course at the first place wasn't exactly what you wanted Yes No The course you wanted wasn't available 5. at the first institution Yes No

6. Because of easier access or better transport Yes No 7 Because of health or personal reasons No Yes

••	

CC4	A	AND WHAT WAS YOUR MAIN REASON FOR CHANGING?						
	1.	The place you moved from wasn't your first choice.						
	2.	The place you went to provides better quality education						

- You had been getting poor results 3.
- The course at the first place wasn't exactly what you wanted 4.
- The course you wanted wasn't available at the first institution 5.
- 6. Because of easier access or better transport
- 7. Because of health or personal reasons
- 8. Other (SPECIFY\_

#### CC5 I AM GOING TO READ OUT A LIST OF REASONS WHY PEOPLE MIGHT CHANGE FROM ONE COURSE TO ANOTHER. FOR EACH ONE PLEASE TELL ME WHETHER IT WAS A FACTOR IN YOUR DECISION TO MAKE THE CHANGE?

1.	Course costs were too high in the first course	Yes	No
2.	The first course was a pre-requisite for the second	Yes	No
3.	You didn't like the first course	Yes	No
4.	The first course turned out to be not what you wanted	Yes	No
5.	There were better career prospects		
	from the second course	Yes	No
6.	You had been getting poor results	Yes	No
7.	The study load was too heavy	Yes	No
8.	You would really have preferred to do the second course	Yes	No
9.	Because of health or personal reasons	Yes	No

# LCC005A CC5(1) COURSE COSTS WERE TOO HIGH IN 1<sup>ST</sup> COURSE

		Frequency	Percent	Valid Percent	Cumulative Percent
Valid	2 No	3	.1	100.0	100.0
Missing	System	3911	99.9		
Total		3914	100.0		

#### LCC005B CC5(2) 1<sup>ST</sup> COURSE WAS A PRE-REQUISITE FOR 2<sup>ND</sup>

		Frequency	Percent	Valid Percent	Cumulative Percent
Valid	1 Yes	1	.0	33.3	33.3
	2 No	2	.1	66.7	100.0
	Total	3	.1	100.0	
Missing	System	3911	99.9		
Total		3914	100.0		

# LCC005C CC5(3) YOU DIDN'T LIKE THE 1<sup>ST</sup> COURSE

		Frequency	Percent	Valid Percent	Cumulative Percent
Valid	2 No	3	.1	100.0	100.0
Missing	System	3911	99.9		
Total		3914	100.0		

# LCC005D CC5(4) 1<sup>ST</sup> COURSE TURNED OUT TO BE NOT WHAT WANTED

		Frequency	Percent	Valid Percent	Cumulative Percent
Valid	2 No	3	.1	100.0	100.0
Missing	System	3911	99.9		
Total		3914	100.0		

# LCC005E CC5(5) BETTER CAREER PROSPECTS FROM 2<sup>ND</sup> COURSE

		Frequency	Percent	Valid Percent	Cumulative Percent
Valid	1 Yes	3	.1	100.0	100.0
Missing	System	3911	99.9		
Total		3914	100.0		

#### LCC005F CC5(6) YOU HAD BEEN GETTING POOR RESULTS

		Frequency	Percent	Valid Percent	Cumulative Percent
Valid	2 No	3	.1	100.0	100.0
Missing	System	3911	99.9		
Total		3914	100.0		

#### LCC005G CC5(7) THE STUDY LOAD WAS TOO HEAVY

		Frequency	Percent	Valid Percent	Cumulative Percent
Valid	2 No	3	.1	100.0	100.0
Missing	System	3911	99.9		
Total		3914	100.0		

## LCC005H CC5(8) WOULD HAVE PREFERRED TO DO 2<sup>ND</sup> COURSE

_		Frequency	Percent	Valid Percent	Cumulative Percent
Valid	1 Yes	2	.1	66.7	66.7
	2 No	1	.0	33.3	100.0
	Total	3	.1	100.0	
Missing	System	3911	99.9		
Total		3914	100.0		

#### LCC005I CC5(9) HEALTH OR PERSONAL REASONS

		Frequency	Percent	Valid Percent	Cumulative Percent
Valid	2 No	3	.1	100.0	100.0
Missing	System	3911	99.9		
Total		3914	100.0		

#### CC6 AND WHAT WAS YOUR MAIN REASON FOR CHANGING?

- 1. Course costs were too high in the first course
- 2. The first course was a pre-requisite for the second
- 3. You didn't like the first course
- 4. The first course turned out to be not what you wanted
- 5. There were better career prospects
  - from the second course
- 6. You had been getting poor results
- 7. The study load was too heavy
- 8. You would really have preferred to do the second course
- 9. Because of health or personal reasons
- 10. Other (SPECIFY\_\_\_\_\_)

#### LCC006 CC6 MAIN REASON FOR CHANGING COURSES

		Frequency	Percent	Valid Percent	Cumulative Percent
Valid	2 The first course was a pre-requisite for the second	1	.0	33.3	33.3
	5 There were better career prospects from the second course	2	.1	66.7	100.0
	Total	3	.1	100.0	
Missing	System	3911	99.9		
Total		3914	100.0		

### NOW GO TO C82

#### CD1 WHEN DID YOU START THIS (APPRENTICESHIP/TRAINEESHIP)?

04 - 07					
Mor	nth	Year			

#### LCD001A CD1 MONTH STARTED APPRENTICESHIP/TRAINEESHIP

		Frequency	Percent	Valid Percent	Cumulative Percent
Valid	1 January	4	.1	11.4	11.4
	2 February	5	.1	14.3	25.7
	3 March	7	.2	20.0	45.7
	4 April	3	.1	8.6	54.3
	5 May	1	.0	2.9	57.1
	6 June	3	.1	8.6	65.7
	7 July	3	.1	8.6	74.3
	8 August	3	.1	8.6	82.9
	9 September	2	.1	5.7	88.6
	10 October	1	.0	2.9	91.4
	11 November	2	.1	5.7	97.1
	12 December	1	.0	2.9	100.0
	Total	35	.9	100.0	
Missing	System	3879	99.1		
Total		3914	100.0		

#### LCD001B CD1 YEAR STARTED APPRENTICESHIP/TRAINEESHIP

		Frequency	Percent	Valid Percent	Cumulative Percent
Valid	5 2005	4	.1	11.4	11.4
	6 2006	31	.8	88.6	100.0
	Total	35	.9	100.0	
Missing	System	3879	99.1		
Total		3914	100.0		

#### CD2 WHAT LEVEL CERTIFICATE WERE YOU DOING WHEN YOU STARTED? WAS IT A CERTIFICATE LEVEL 1,2,3 OR 4, OR SOMETHING ELSE?

- 1. Cert level 1
- 2. Cert level 2
- 3. Cert level 3
- 4. Cert level 4
- 5. Something else (SPECIFY\_\_\_\_\_)

#### LCD002 CD2 CERTIFICATE LEVEL

		Frequency	Percent	Valid Percent	Cumulative Percent
Valid	1 Cert level 1	3	.1	8.6	8.6
	2 Cert level 2	3	.1	8.6	17.1
	3 Cert level 3	13	.3	37.1	54.3
	4 Cert level 4	7	.2	20.0	74.3
	5 Something else	9	.2	25.7	100.0
	Total	35	.9	100.0	
Missing	System	3879	99.1		
Total		3914	100.0		

#### CD3 WHAT KIND OF (APPRENTICESHIP/TRAINEESHIP) WAS IT - WHAT WAS YOUR MAIN AREA OF TRAINING?

#### LCD003 CD3 FOSCTEC CODE

		Frequency	Percent	Valid Percent	Cumulative Percent
Valid	1-999998 Area of study code	35	.9	100.0	100.0
Missing	System	3879	99.1		
Total		3914	100.0		

# CD4 WERE YOUR CLASSES, OR OFF-THE-JOB TRAINING, PROVIDED BY A TAFE COLLEGE

1. Yes

#### 2. No

3. Don't know

# GO TO CD6

#### GO TO CD6

#### LCD004 CD4 CLASSES/OFF-THE-JOB TRAINING AT TAFE

		Frequency	Percent	Valid Percent	Cumulative Percent
Valid	1 Yes	13	.3	37.1	37.1
	2 No	21	.5	60.0	97.1
	3 Don't know	1	.0	2.9	100.0
	Total	35	.9	100.0	
Missing	System	3879	99.1		
Total		3914	100.0		

#### CD5 WHO DID PROVIDE THE CLASSES OR TRAINING THEN?

- 1. Employer/group employer
- 2. Business college
- 3. Other (SPECIFY\_\_\_\_\_)
- 4. Don't Know

#### LCD005 CD5 PROVIDER OF OFF-THE-JOB TRAINING

		Frequency	Percent	Valid Percent	Cumulative Percent
Valid	1 Employer/group employer	14	.4	66.7	66.7
	2 Business college	1	.0	4.8	71.4
	3 Other	4	.1	19.0	90.5
	4 Don't Know	2	.1	9.5	100.0
	Total	21	.5	100.0	
Missing	System	3893	99.5		
Total		3914	100.0		

#### CD6 WHEN YOU STARTED, WERE YOU EMPLOYED BY A GROUP TRAINING COMPANY, OR BY A PARTICULAR EMPLOYER?

- 1. Group Training Company
- 2. Particular Employer
- 3. Don't know

#### LCD006 CD6 TYPE OF EMPLOYER

		Frequency	Percent	Valid Percent	Cumulative Percent
Valid	1 Group Training Company	4	.1	11.4	11.4
	2 Particular Employer	28	.7	80.0	91.4
	3 Don't know	3	.1	8.6	100.0
	Total	35	.9	100.0	
Missing	System	3879	99.1		
Total		3914	100.0		

#### CD7 ARE YOU STILL DOING AN (APPRENTICESHIP/TRAINEESHIP)?

- 1. Yes
  - 2. No

#### GO TO CD16

#### LCD007 CD7 CURRENT APPRENTICESHIP/TRAINEESHIP

		Frequency	Percent	Valid Percent	Cumulative Percent
Valid	1 Yes	31	.8	88.6	88.6
	2 No	4	.1	11.4	100.0
	Total	35	.9	100.0	
Missing	System	3879	99.1		
Total		3914	100.0		

#### CD7A ARE YOU DOING THAT (APPRENCICESHIP/TRAINEESHIP) ON A FULL-TIME OR PART-TIME BASIS?

1	Full time
2	Part time

GO TO CD9 GO TO CD9

#### LCD007A CD7A CURRENT APPRENTICESHIP/TRAINEESHIP FULL-TIME / PART-TIME

		Frequency	Percent	Valid Percent	Cumulative Percent
Valid	1 Full-time	21	.5	67.7	67.7
	2 Part-time	10	.3	32.3	100.0
	Total	31	.8	100.0	
Missing	System	3883	99.2		
Total		3914	100.0		

#### CD8 ARE YOU STILL DOING IT?

1. Yes 2. No

GO TO CD16

#### LCD008 CD8 CURRENT APPRENTICESHIP/TRAINEESHIP

		Frequency	Percent	Valid Percent	Cumulative Percent
Valid	1 Yes	42	1.1	50.0	50.0
	2 No	42	1.1	50.0	100.0
	Total	84	2.1	100.0	
Missing	System	3830	97.9		
Total		3914	100.0		

#### CD8A ARE YOU DOING THAT (APPRENCICESHIP/TRAINEESHIP) ON A FULL-TIME OR PART-TIME BASIS?

- 1 Full time
- 2 Part time

_		Frequency	Percent	Valid Percent	Cumulative Percent
Valid	1 Full-time	36	.9	85.7	85.7
	2 Part-time	6	.2	14.3	100.0
	Total	42	1.1	100.0	
Missing	System	3872	98.9		
Total		3914	100.0		

#### CD9 ARE YOU STILL WITH THE SAME (GROUP TRAINING COMPANY/EMPLOYER) (AS WHEN YOU STARTED/ AS YOU WERE WITH AT THE TIME OF YOUR LAST INTERVIEW/AS YOU WERE WITH TWO YEARS AGO)?

1. Yes

2. No

GO TO CD15

#### LCD009 CD9 NO CHANGE OF EMPLOYER

		Frequency	Percent	Valid Percent	Cumulative Percent
Valid	1 Yes	69	1.8	94.5	94.5
	2 No	4	.1	5.5	100.0
	Total	73	1.9	100.0	
Missing	System	3841	98.1		
Total		3914	100.0		

#### CD10 ARE YOU NOW EMPLOYED BY A GROUP TRAINING COMPANY OR BY A PARTICULAR EMPLOYER?

- 1. Group Training Company
- 2. Particular employer

#### LCD010 CD10 TYPE OF EMPLOYER

		Frequency	Percent	Valid Percent	Cumulative Percent
Valid	1 Group Training Company	1	.0	25.0	25.0
	2 Particular Employer	3	.1	75.0	100.0
	Total	4	.1	100.0	
Missing System	System	3910	99.9		
Total		3914	100.0		

#### CD11 WHEN DID YOU CHANGE EMPLOYER?

 04 - 07

 Month
 Year

#### LCD011A CD11 MONTH CHANGED EMPLOYER

		Frequency	Percent	Valid Percent	Cumulative Percent
Valid	5 May	1	.0	25.0	25.0
	9 September	1	.0	25.0	50.0
	10 October	2	.1	50.0	100.0
	Total	4	.1	100.0	
Missing	System	3910	99.9		
Total		3914	100.0		

#### LCD011B CD11 YEAR CHANGED EMPLOYER

		Frequency	Percent	Valid Percent	Cumulative Percent
Valid	6 2006	4	.1	100.0	100.0
Missing	System	3910	99.9		
Total		3914	100.0		

#### CD12 WAS IT YOUR CHOICE TO CHANGE EMPLOYER, DID YOU HAVE TO LEAVE BECAUSE THE EMPLOYER WAS GOING OUT OF BUSINESS, OR WERE YOU LAID OFF OR FORCED TO CHANGE FOR SOME OTHER REASON?

- 1. Chose to change
- 2. Going out of business
- 3. Laid off/forced to change

#### GO TO CD15 GO TO CD15

#### LCD012 CD12 CIRCUMSTANCES OF CHANGING EMPLOYER

		Frequency	Percent	Valid Percent	Cumulative Percent
Valid	1 Chose to change	3	.1	75.0	75.0
	3 Laid off/forced to change	1	.0	25.0	100.0
	Total	4	.1	100.0	
Missing	System	3910	99.9		
Total		3914	100.0		

#### CD13 I'M GOING TO READ OUT SOME REASONS WHY PEOPLE MIGHT CHANGE EMPLOYER. FOR EACH ONE, PLEASE TELL ME WHETHER OR NOT IT WAS A FACTOR IN YOUR DECISION TO MAKE THE CHANGE.

1	. Someone offered you a better job?	Yes	No	
2	. You didn't get on with your boss or other			
	people at work?	Yes	No	
3	You weren't happy with the on the job training?	Yes	No	
4	. Because of problems with travelling or transport?	Yes	No	
5	. Because of health or personal reasons?	Yes	No	

#### LCD013A CD13(1) SOMEONE OFFERED YOU A BETTER JOB

		Frequency	Percent	Valid Percent	Cumulative Percent
Valid	1 Yes	2	.1	66.7	66.7
	2 No	1	.0	33.3	100.0
	Total	3	.1	100.0	
Missing	System	3911	99.9		
Total		3914	100.0		

#### LCD013B CD13(2) DIDN'T GET ON WITH YOUR BOSS OR OTHERS

		Frequency	Percent	Valid Percent	Cumulative Percent
Valid	2 No	3	.1	100.0	100.0
Missing	System	3911	99.9		
Total		3914	100.0		

#### LCD013C CD13(3) WEREN'T HAPPY WITH THE ON-THE-JOB TRAINING

		Frequency	Percent	Valid Percent	Cumulative Percent
Valid	1 Yes	1	.0	33.3	33.3
	2 No	2	.1	66.7	100.0
	Total	3	.1	100.0	
Missing	System	3911	99.9		
Total		3914	100.0		

#### LCD013D CD13(4) PROBLEMS WITH TRAVELLING OR TRANSPORT

		Frequency	Percent	Valid Percent	Cumulative Percent
Valid	1 Yes	1	.0	33.3	33.3
	2 No	2	.1	66.7	100.0
	Total	3	.1	100.0	
Missing	System	3911	99.9		
Total		3914	100.0		

#### LCD013E CD13(5) HEALTH OR PERSONAL REASONS

		Frequency	Percent	Valid Percent	Cumulative Percent
Valid	2 No	3	.1	100.0	100.0
Missing	System	3911	99.9		
Total		3914	100.0		


#### CD14 WHAT WAS THE MAIN REASON YOU CHANGED EMPLOYER?

- 1. Someone offered you a better job?
- 2. You didn't get on with your boss or other people at work?
- 3. You weren't happy with the on the job training?
- 4. Because of problems with travelling or transport?
- 5. Because of health or personal reasons?
- 6. Other (SPECIFY\_\_\_\_\_)

#### LCD014 CD14 MAIN REASON CHANGED EMPLOYER

		Frequency	Percent	Valid Percent	Cumulative Percent
Valid	1 Someone offered you a better job	1	.0	33.3	33.3
	3 You weren't happy with the on-the-job training	1	.0	33.3	66.7
	6 Other	1	.0	33.3	100.0
	Total	3	.1	100.0	
Missing	System	3911	99.9		
Total		3914	100.0		

#### CD15 WHEN DO YOU EXPECT TO FINISH YOUR (APPRENTICESHIP/TRAINEESHIP)?



#### LCD015A CD15 MONTH EXPECT TO FINISH APP'SHIP/TRAIN'SHIP


		Frequency	Percent	Valid Percent	Cumulative Percent
Valid	1 January	5	.1	6.8	6.8
	2 February	6	.2	8.2	15.1
	3 March	5	.1	6.8	21.9
	4 April	4	.1	5.5	27.4
	5 May	1	.0	1.4	28.8
	6 June	10	.3	13.7	42.5
	7 July	8	.2	11.0	53.4
	8 August	3	.1	4.1	57.5
	9 September	3	.1	4.1	61.6
	10 October	3	.1	4.1	65.8
	11 November	9	.2	12.3	78.1
	12 December	10	.3	13.7	91.8
	88 Month unknown	6	.2	8.2	100.0
	Total	73	1.9	100.0	
Missing	System	3841	98.1		
Total		3914	100.0		

#### LCD015B CD15 YEAR EXPECT TO FINISH APP'SHIP/TRAIN'SHIP

		Frequency	Percent	Valid Percent	Cumulative Percent
Valid	6 2006	10	.3	13.7	13.7
	7 2007	34	.9	46.6	60.3
	8 2008	13	.3	17.8	78.1
	9 2009	6	.2	8.2	86.3
	10 2010	4	.1	5.5	91.8
	88 Year unknown	6	.2	8.2	100.0
	Total	73	1.9	100.0	
Missing	System	3841	98.1		
Total		3914	100.0		

### **NOW GO TO PRED1**

#### CD16 WHEN DID YOU STOP DOING YOUR (APPRENTICESHIP/TRAINEESHIP)?



#### LCD016A CD16 MONTH STOPPED APPRENTICESHIP/TRAINEESHIP

		Frequency	Percent	Valid Percent	Cumulative Percent
Valid	1 January	3	.1	6.5	6.5
	2 February	3	.1	6.5	13.0
	3 March	5	.1	10.9	23.9
	4 April	3	.1	6.5	30.4
	5 May	3	.1	6.5	37.0
	6 June	2	.1	4.3	41.3
	7 July	1	.0	2.2	43.5
	8 August	2	.1	4.3	47.8
	9 September	2	.1	4.3	52.2
	10 October	10	.3	21.7	73.9
	11 November	8	.2	17.4	91.3
	12 December	4	.1	8.7	100.0
	Total	46	1.2	100.0	
Missing	System	3868	98.8		
Total		3914	100.0		

#### LCD016B CD16 YEAR STOPPED APPRENTICESHIP/TRAINEESHIP

		Frequency	Percent	Valid Percent	Cumulative Percent
Valid	5 2005	10	.3	21.7	21.7
	6 2006	36	.9	78.3	100.0
	Total	46	1.2	100.0	
Missing	System	3868	98.8		
Total		3914	100.0		

#### CD17 DID YOU FINISH IT, WITHDRAW FROM IT, HAVE YOU TAKEN TIME OUT OR HAVE YOU STOPPED FOR SOME OTHER REASON?

GO TO CD20

GO TO CD18 GO TO CD18

- 2. Withdrew
- 3. Time out

4.

Stopped for other reason (SPECIFY

LCD017 CD17 CIRCUMSTANCES OF ENDING APP'SHIP/TRAIN'SHIP

		Frequency	Percent	Valid Percent	Cumulative Percent
Valid	1 Finished	42	1.1	91.3	91.3
	2 Withdrew	3	.1	6.5	97.8
	4 Stopped for other reason	1	.0	2.2	100.0
	Total	46	1.2	100.0	
Missing	System	3868	98.8		
Total		3914	100.0		

#### CD17A WAS IT YOUR CHOICE TO STOP, DID YOU HAVE TO STOP BECAUSE THE EMPLOYER WAS GOING OUT OF BUSINESS, OR WERE YOU LAID OFF OR FORCED TO STOP FOR SOME OTHER REASON?

Chose to stop
 Going out of bus

3.

Going out of business Laid off/forced to stop

GO TO CD20 GO TO CD20

#### LCD017A CD17A REASON APP'SHIP/TRAIN'SHIP ENDED (OTHER REASON)

		Frequency	Percent	Valid Percent	Cumulative Percent
Valid	3 Laid off/forced to stop	1	.0	100.0	100.0
Missing	System	3913	100.0		
Total		3914	100.0		

#### CD18 I AM GOING TO READ OUT A LIST OF REASONS WHY PEOPLE MIGHT STOP DOING THEIR (APPRENTICESHIP/TRAINEESHIP). FOR EACH ONE PLEASE TELL ME WHETHER IT WAS A FACTOR IN YOUR DECISION 2

DEC			
1.	Someone offered you a better job?	Yes	No
2.	The pay was too low?	Yes	No
3.	You weren't happy with the job prospects in that industry?	Yes	No
4.	You basically didn't like the type of work	Yes	No
5.	You didn't get on with your boss or other		
	people at work?	Yes	No
6.	You weren't happy with the on-the-job training?	Yes	No
7.	You weren't happy with the off-the-job training?	Yes	No
8.	You found the study too difficult?	Yes	No
9.	Because of problems with travelling or transport?	Yes	No
10.	Because of health or personal reasons?	Yes	No

#### LCD018A CD18(1) SOMEONE OFFERED YOU A BETTER JOB

		Frequency	Percent	Valid Percent	Cumulative Percent
Valid	1 Yes	2	.1	66.7	66.7
	2 No	1	.0	33.3	100.0
	Total	3	.1	100.0	
Missing	System	3911	99.9		
Total		3914	100.0		

#### LCD018B CD18(2) THE PAY WAS TOO LOW

		Frequency	Percent	Valid Percent	Cumulative Percent
Valid	1 Yes	1	.0	33.3	33.3
	2 No	2	.1	66.7	100.0
	Total	3	.1	100.0	
Missing	System	3911	99.9		
Total		3914	100.0		

#### LCD018C CD18(3) WEREN'T HAPPY WITH THE JOB PROSPECTS

		Frequency	Percent	Valid Percent	Cumulative Percent
Valid	1 Yes	1	.0	33.3	33.3
	2 No	2	.1	66.7	100.0
	Total	3	.1	100.0	
Missing	System	3911	99.9		
Total		3914	100.0		

#### LCD018D CD18(4) DIDN'T LIKE THE TYPE OF WORK

		Frequency	Percent	Valid Percent	Cumulative Percent
Valid	1 Yes	1	.0	33.3	33.3
	2 No	2	.1	66.7	100.0
	Total	3	.1	100.0	
Missing	System	3911	99.9		
Total		3914	100.0		

#### LCD018E CD18(5) DIDN'T GET ON WITH YOUR BOSS OR OTHERS

		Frequency	Percent	Valid Percent	Cumulative Percent
Valid	1 Yes	1	.0	33.3	33.3
	2 No	2	.1	66.7	100.0
	Total	3	.1	100.0	
Missing	System	3911	99.9		
Total		3914	100.0		

#### LCD018F CD18(6) NOT HAPPY WITH THE ON-THE-JOB TRAINING

_		Frequency	Percent	Valid Percent	Cumulative Percent
Valid	1 Yes	2	.1	66.7	66.7
	2 No	1	.0	33.3	100.0
	Total	3	.1	100.0	
Missing	System	3911	99.9		
Total		3914	100.0		

=

		Frequency	Percent	Valid Percent	Cumulative Percent
Valid	1 Yes	1	.0	33.3	33.3
	2 No	2	.1	66.7	100.0
	Total	3	.1	100.0	
Missing	System	3911	99.9		
Total		3914	100.0		

#### LCD018H CD18(8) YOU FOUND THE STUDY TOO DIFFICULT

		Frequency	Percent	Valid Percent	Cumulative Percent
Valid	2 No	3	.1	100.0	100.0
Missing	System	3911	99.9		
Total		3914	100.0		

#### LCD018I CD18(9) PROBLEMS WITH TRAVELLING OR TRANSPORT

		Frequency	Percent	Valid Percent	Cumulative Percent
Valid	2 No	3	.1	100.0	100.0
Missing	System	3911	99.9		
Total		3914	100.0		

#### LCD018J CD18(10) HEALTH OR PERSONAL REASONS

		Frequency	Percent	Valid Percent	Cumulative Percent
Valid	2 No	3	.1	100.0	100.0
Missing	System	3911	99.9		
Total		3914	100.0		

#### CD19 AND WHAT WAS YOUR MAIN REASON FOR STOPPING?

- Someone offered you a better job? 1.
- 2. The pay was too low?
- 3. You weren't happy with the job prospects in that industry?
- You basically didn't like the type of work 4.
- 5. You didn't get on with your boss or other
  - people at work?
- You weren't happy with the on-the-job training? 6.
- You weren't happy with the off-the-job training? 7.
- You found the study too difficult? 8.
- Because of problems with travelling or transport? 9.
- 10. Because of health or personal reasons?
- Other (SPECIFY 11. )

#### LCD019 CD19 MAIN REASON FOR STOPPING APP'SHIP/TRAIN'SHIP

		Frequency	Percent	Valid Percent	Cumulative Percent
Valid	3 You weren't happy with the job prospects in that industry	1	.0	33.3	33.3
	5 You didn't get on with your boss or other people at work	1	.0	33.3	66.7
	11 Other	1	.0	33.3	100.0
	Total	3	.1	100.0	
Missing	System	3911	99.9		
Total		3914	100.0		

#### **CD20** WHILE YOU WERE DOING THAT (APPRENTICESHIP/TRAINEESHIP), WERE YOU WITH THE SAME (GROUP TRAINING **COMPANY/EMPLOYER) THE WHOLE TIME?**

GO TO C82

1. Yes 2. No

#### **LCD020 CD20 NO CHANGE OF EMPLOYER**

		Frequency	Percent	Valid Percent	Cumulative Percent
Valid	1 Yes	42	1.1	91.3	91.3
	2 No	4	.1	8.7	100.0
	Total	46	1.2	100.0	
Missing	System	3868	98.8		
Total		3914	100.0		

#### **CD21** DID YOU MOVE TO A GROUP TRAINING COMPANY OR TO A PARTICULAR EMPLOYER?

- Group Training Company 1.
- Particular employer 2.
- 3. Don't know

#### **CD21 TYPE OF EMPLOYER CHANGED TO** LCD021

		Frequency	Percent	Valid Percent	Cumulative Percent
Valid	1 Group Training Company	1	.0	25.0	25.0
	2 Particular Employer	3	.1	75.0	100.0
	Total	4	.1	100.0	
Missing	System	3910	99.9		
Total		3914	100.0		

#### CD22 WHEN DID YOU CHANGE EMPLOYER?

	04 - 07
Month	Year

#### LCD022A CD22 MONTH CHANGED EMPLOYER

		Frequency	Percent	Valid Percent	Cumulative Percent
Valid	2 February	1	.0	25.0	25.0
	3 March	1	.0	25.0	50.0
	5 May	1	.0	25.0	75.0
	6 June	1	.0	25.0	100.0
	Total	4	.1	100.0	
Missing	System	3910	99.9		
Total		3914	100.0		

#### LCD022B CD22 YEAR CHANGED EMPLOYER

		Frequency	Percent	Valid Percent	Cumulative Percent
Valid	5 2005	3	.1	75.0	75.0
	6 2006	1	.0	25.0	100.0
	Total	4	.1	100.0	
Missing	System	3910	99.9		
Total		3914	100.0		

#### CD23 WAS IT YOUR CHOICE TO CHANGE EMPLOYER, DID YOU HAVE TO LEAVE BECAUSE THE EMPLOYER WAS GOING OUT OF BUSINESS, OR WERE YOU LAID OFF OR FORCED TO CHANGE FOR SOME **OTHER REASON?** Chose to change 1.

- Going out of business
- 2. Laid off/forced to change 3.

#### GO TO C82 GO TO C82

#### LCD023 CD23 CIRCUMSTANCES OF CHANGING EMPLOYER

		Frequency	Percent	Valid Percent	Cumulative Percent
Valid	1 Chose to change	1	.0	25.0	25.0
	3 Laid off/forced to change	3	.1	75.0	100.0
	Total	4	.1	100.0	
Missing	System	3910	99.9		
Total		3914	100.0		

#### CD24 I'M GOING TO READ OUT SOME REASONS WHY PEOPLE MIGHT CHANGE EMPLOYER. FOR EACH ONE, PLEASE TELL ME WHETHER OR NOT IT WAS A FACTOR IN YOUR DECISION TO MAKE THE CHANGE.

1.	Someone offered you a better job?	Yes	No
2.	You didn't get on with your boss or other		
	people at work?	Yes	No
3.	You weren't happy with the on the job training?	Yes	No
4.	Because of problems with travelling or transport?	Yes	No
5.	Because of health or personal reasons?	Yes	No

-

#### LCD024A CD24(1) SOMEONE OFFERED YOU A BETTER JOB

		Frequency	Percent	Valid Percent	Cumulative Percent
Valid	1 Yes	1	.0	100.0	100.0
Missing	System	3913	100.0		
Total		3914	100.0		

#### LCD024B CD24(2) DIDN'T GET ON WITH YOUR BOSS OR OTHERS

		Frequency	Percent	Valid Percent	Cumulative Percent
Valid	1 Yes	1	.0	100.0	100.0
Missing	System	3913	100.0		
Total		3914	100.0		

#### LCD024C CD24(3) NOT HAPPY WITH THE OFF-THE-JOB TRAINING

		Frequency	Percent	Valid Percent	Cumulative Percent
Valid	1 Yes	1	.0	100.0	100.0
Missing	System	3913	100.0		
Total		3914	100.0		

#### LCD024D CD24(4) PROBLEMS WITH TRAVELLING OR TRANSPORT

		Frequency	Percent	Valid Percent	Cumulative Percent
Valid	2 No	1	.0	100.0	100.0
Missing	System	3913	100.0		
Total		3914	100.0		

#### LCD024E CD24(5) HEALTH OR PERSONAL REASONS

		Frequency	Percent	Valid Percent	Cumulative Percent
Valid	2 No	1	.0	100.0	100.0
Missing	System	3913	100.0		
Total		3914	100.0		

### CD25 WHAT WAS THE MAIN REASON YOU CHANGED EMPLOYER?

- 1. Someone offered you a better job
- 2. You didn't get on with your boss or other people at work
- 3. You weren't happy with the on the job training?
- 4. Because of problems with travelling or transport?
- 5. Because of health or personal reasons?
- 6. Other (SPECIFY\_\_\_\_\_

#### LCD025 CD25 MAIN REASON CHANGED EMPLOYER

		Frequency	Percent	Valid Percent	Cumulative Percent
Valid	3 You weren't happy with the on-the-job training	1	.0	100.0	100.0
Missing	System	3913	100.0		
Total		3914	100.0		

C82	ARE	YOU CURRENTLY DOING (READ OUT)	
	1.	An apprenticeship	GO TO C84
	2.	A traineeship, or	GO TO C84
	3.	Any other study or training at university, TAFE or other educational institution	
	4.	(None of these)	GO TO PRE D1

\_)

#### LC082 C82 CURRENT STUDY OR TRAINING (NOT ELSEWHERE REPORTED)

		Frequency	Percent	Valid Percent	Cumulative Percent
Valid	1 An apprenticeship	2	.1	.5	.5
	2 A traineeship	2	.1	.5	1.0
	3 Other study or training at university/TAFE/other education	47	1.2	11.8	12.8
	4 None of these	346	8.8	87.2	100.0
	Total	397	10.1	100.0	
Missing	System	3517	89.9		
Total		3914	100.0		

**C83** 

#### IS YOUR STUDY FULL-TIME OR PART-TIME?

- 1. Full-time
- 2. Part-time
- 3. Equally full time and part time

#### LC083 C83 FULL-TIME OR PART-TIME STUDY

		Frequency	Percent	Valid Percent	Cumulative Percent
Valid	1 Full-time	19	.5	40.4	40.4
	2 Part-time	28	.7	59.6	100.0
	Total	47	1.2	100.0	
Missing	System	3867	98.8		
Total		3914	100.0		

#### WHAT TYPE OF QUALIFICATION ARE YOU WORKING TOWARDS, FOR **C84** EXAMPLE, A DEGREE OR DIPLOMA, A TAFE CERTIFICATE OR SOME **OTHER QUALIFICATION?**

#### (IF CERTIFICATE : PROBE 'WHAT LEVEL CERTIFICATE IS THAT?') GO TO C91

- Year 12 at TAFE or elsewhere 1.
- 2. **TAFE/VET** Certificate 1
- 3. **TAFE/VET** Certificate 2
- TAFE/VET Certificate 3 4.
- **TAFE/VET** Certificate 4 5.
- 6. TAFE/VET Certificate (Don't know level)
- 7. **TAFE** Diploma
- TAFE Advanced Diploma/Associate Degree 8.
- 9. A university Diploma
- A university Advanced Diploma/Associate Degree 10.
- Bachelor Degree (includes honours) 11.
- Graduate Diploma/Graduate Certificate 12.
- Postgraduate Degree 13.
- (includes Doctoral Degree/Masters Degree)
- 14. Short course or recreational course
- (eg Two week computing courses, etc)
- Something else (SPECIFY 15. )
- Single module only 16.
- 17. None
- Don't know 18.

#### LC084 **C84 TYPE OF QUALIFICATION**

		-			Cumulative
Valid	4 Certificate 3	Frequency	Percent	Valid Percent	Percent
valiu		3	.1	5.9	5.9
	5 Certificate 4	8	.2	15.7	21.6
	7 TAFE Diploma	3	.1	5.9	27.5
	8 TAFE Advanced Diploma/Assoc Degree	3	.1	5.9	33.3
	9 University Diploma	1	.0	2.0	35.3
	10 University Advanced Dip/Assoc Degree	1	.0	2.0	37.3
	11 Bachelor Degree (includes honours)	11	.3	21.6	58.8
	12 Graduate Dip/Graduate Cert	5	.1	9.8	68.6
	13 Postgrad Degree (incl Doctoral/Masters)	9	.2	17.6	86.3
	14 Short course or recreational course	1	.0	2.0	88.2
	15 Something else	3	.1	5.9	94.1
	16 Single module only	1	.0	2.0	96.1
	17 None	1	.0	2.0	98.0
	18 Don't know	1	.0	2.0	100.0
	Total	51	.0	100.0	100.0
Missing	System	3863	98.7	100.0	
Total		3914	100.0		

#### PREC85 IF C82 = 1 OR 2 (APPRENTICESHIP/TRAINEESHIP), GO TO C87 ELSE CONTINUE

#### C85 WHAT IS THE NAME OF THE (TAFE COLLEGE/INSTITUTION) WHERE YOU ARE DOING THIS STUDY OR TRAINING?

#### LC085 C85 INSTITUTION

		Frequency	Percent	Valid Percent	Cumulative Percent
Valid	Institution codes - including campus information	45	1.1	95.7	95.7
	930000 Skillshare, job link or DEETYA	1	.0	2.1	97.9
	960000 In-house	1	.0	2.1	100.0
	Total	47	1.2	100.0	
Missing	System	3867	98.8		
Total		3914	100.0		

# C86 WHAT IS THE FULL NAME OF THIS QUALIFICATION? C87 WHAT IS YOUR MAIN AREA OF STUDY OR TRAINING IN THIS (APPRENTICESHIP/ TRAINEESHIP/ COURSE)?

#### LC087 C87 FOSCTEC CODE

		Frequency	Percent	Valid Percent	Cumulative Percent
Valid	1-999998 Area of study	51	1.3	1.3	100.0
Missing	System	3863	98.7	100.0	
Total		3914	100.0		

#### PRE C88 IF C82 = 3 (OTHER STUDY), GO TO C91 ELSE CONTINUE (APPRENTICES/TRAINEES)

C88	ARE YOUR CLASSES, OF BY A TAFE COLLEGE	R OFF-THE-JOB TRAINING, PROVIDED
1.	Yes	GO TO C90
2.	No	
3.	Don't know	GO TO C90

#### LC088 C88 CLASSES/OFF-THE-JOB TRAINING AT TAFE

		Frequency	Percent	Valid Percent	Cumulative Percent
Valid	1 Yes	2	.1	50.0	50.0
	2 No	2	.1	50.0	100.0
	Total	4	.1	100.0	
Missing	System	3910	99.9		
Total		3914	100.0		

#### C89 WHO DOES PROVIDE THE CLASSES OR TRAINING THEN?

- 1. Employer/group employer
- 2. Business college
- 3. Other (SPECIFY\_\_\_\_\_)
- 4. Don't Know

#### LC089 C89 PROVIDER OF OFF-THE-JOB TRAINING

		Frequency	Percent	Valid Percent	Cumulative Percent
Valid	1 Employer/group employer	2	.1	100.0	100.0
Missing	System	3912	99.9		
Total		3914	100.0		

# C90 ARE YOU EMPLOYED BY A GROUP TRAINING COMPANY, OR BY A PARTICULAR EMPLOYER?

- 1. Group Training Company
- 2. Particular Employer
- 3. Don't know

#### LC090 C90 TYPE OF EMPLOYER

		Frequency	Percent	Valid Percent	Cumulative Percent
Valid	1 Group Training Company	3	.1	75.0	75.0
	2 Particular Employer	1	.0	25.0	100.0
	Total	4	.1	100.0	
Missing	System	3910	99.9		
Total		3914	100.0		

# C91 WHEN DID YOU START THIS (APPRENTICESHIP/TRAINEESHIP/STUDY)?

	03 - 06
Month	Year

IF 'Don't know' RECORD: 88/88

#### LC091A C91 MONTH BEGAN APPRENTICESHIP/TRAINEESHIP

		Frequency	Percent	Valid Percent	Cumulative Percent
Valid	1 January	5	.1	9.8	9.8
	2 February	15	.4	29.4	39.2
	3 March	5	.1	9.8	49.0
	6 June	3	.1	5.9	54.9
	7 July	9	.2	17.6	72.5
	8 August	5	.1	9.8	82.4
	9 September	3	.1	5.9	88.2
	10 October	2	.1	3.9	92.2
	11 November	2	.1	3.9	96.1
	88 Month unknown	2	.1	3.9	100.0
	Total	51	1.3	100.0	
Missing	System	3863	98.7		
Total		3914	100.0		

#### LC091B C91B YEAR BEGAN APPRENTICESHIP/TRAINEESHIP

		Frequency	Percent	Valid Percent	Cumulative Percent
Valid	4 2004	1	.0	2.0	2.0
	5 2005	6	.2	11.8	13.7
	6 2006	42	1.1	82.4	96.1
	88 Year unknown	2	.1	3.9	100.0
	Total	51	1.3	100.0	
Missing	System	3863	98.7		
Total		3914	100.0		

#### NOW GO TO C93

#### C92A ARE YOU CURRENTLY STUDYING FULL TIME OR PART TIME?

- 1. Full time
- 2. Part time
- 3. Equally full time and part time

#### LC092A C92A CURRENTLY STUDYING FULL-TIME OR PART-TIME

		Frequency	Percent	Valid Percent	Cumulative Percent
Valid	1 Full-time	188	4.8	47.4	47.4
	2 Part-time	205	5.2	51.6	99.0
	3 Equally full-time and part-time	4	.1	1.0	100.0
	Total	397	10.1	100.0	
Missing	System	3517	89.9		
Total		3914	100.0		

#### C92B ARE YOU DOING YOUR APPRENTICESHIP/TRAINEESHIP) ON A FULL TIME OR PART TIME BASIS?

- Full time
- Part time

1 2

3 Equally full time and part time

#### LC092B C92B APPRENTICESHIP/TRAINEESHIP FULL-TIME OR PATR-TIME

		Frequency	Percent	Valid Percent	Cumulative Percent
Valid	1 Full-time	4	.1	100.0	100.0
Missing	System	3910	99.9		
Total		3914	100.0		

### C93 WHEN DO YOU EXPECT TO COMPLETE YOUR CURRENT (TRAINEESHIP/APPRENTICESHIP/STUDY)?

06 - 13					
Mor	Month				

#### LC093A C93 MONTH EXPECT TO FINISH STUDY/TRAINING

		Frequency	Percent	Valid Percent	Cumulative Percent
Valid	1 January	11	.3	1.6	1.6
	2 February	23	.6	3.4	5.0
	3 March	29	.7	4.3	9.3
	4 April	13	.3	1.9	11.2
	5 May	8	.2	1.2	12.4
	6 June	63	1.6	9.3	21.7
	7 July	43	1.1	6.3	28.0
	8 August	12	.3	1.8	29.8
	9 September	15	.4	2.2	32.0
	10 October	24	.6	3.5	35.5
	11 November	238	6.1	35.1	70.6
	12 December	159	4.1	23.5	94.1
	88 Month unknown	40	1.0	5.9	100.0
	Total	678	17.3	100.0	
Missing	System	3236	82.7		
Total		3914	100.0		

#### LC093B C93 YEAR EXPECT TO FINISH STUDY/TRAINING

		Frequency	Percent	Valid Percent	Cumulative Percent
Valid	6 2006	170	4.3	25.1	25.1
	7 2007	277	7.1	40.9	65.9
	8 2008	121	3.1	17.8	83.8
	9 2009	51	1.3	7.5	91.3
	10 2010	16	.4	2.4	93.7
	11 2011	6	.2	.9	94.5
	12 2012	5	.1	.7	95.3
	13 2013	1	.0	.1	95.4
	88 Year unknown	31	.8	4.6	100.0
	Total	678	17.3	100.0	
Missing	System	3236	82.7		
Total		3914	100.0		

#### PRE C94 IF C84 = 14-18, GO TO PRE D1 IF APPRENTICE/TRAINEE – GO TO PRE D1

# C94 ARE YOU PRESENTLY RECEIVING YOUTH ALLOWANCE, OR ABSTUDY PAYMENTS?

- 1. Yes
- 2. No
- 3. Don't Know

GO TO C97 GO TO C97

#### LC094 C94 CURRENTLY RECEIVING YOUTH ALLOWANCE/ABSTUDY

		Frequency	Percent	Valid Percent	Cumulative Percent
Valid	1 Yes	95	2.4	14.2	14.2
	2 No	573	14.6	85.7	99.9
	3 Don't know	1	.0	.1	100.0
	Total	669	17.1	100.0	
Missing	System	3245	82.9		
Total		3914	100.0		

#### C95 DELETED

# C96HOW MUCH PER FORTNIGHT DO YOU RECEIVE?Record Dollar Amount\$1 to 500Don't Know999

#### LC096 C96 FORTNIGHTLY YA/ABSTUDY

		Frequency	Percent	Valid Percent	Cumulative Percent
Valid	Less than \$100 per fortnight	2	.1	2.1	2.1
	\$100 to \$200 per fortnight	10	.3	10.5	12.6
	\$201 to \$300 per fortnight	19	.5	20.0	32.6
	\$301 to \$400 per fortnight	47	1.2	49.5	82.1
	\$401 to \$500 per fortnight	14	.4	14.7	96.8
	999 Do not know	3	.1	3.2	100.0
	Total	95	2.4	100.0	
Missing	System	3819	97.6		
Total		3914	100.0		

# C97 WHAT (OTHER) SOURCES OF INCOME DO YOU HAVE WHILE YOU ARE STUDYING?

#### (PROBE : 'WHAT OTHERS?') MULTIPLES ACCEPTED

- 1. Paid work
- 2. My parents or family
- 3. Scholarship or cadetship
- 4. Other Government Allowances
- 5. Other (SPECIFY\_\_\_\_\_)
- 6. (None/no other)

#### LC097A C97 INCOME SOURCES - PAID WORK

		Frequency	Percent	Valid Percent	Cumulative Percent
Valid	1 Applicable	537	13.7	80.3	80.3
	2 Not applicable	132	3.4	19.7	100.0
	Total	669	17.1	100.0	
Missing	System	3245	82.9		

Total

100.0

#### LC097B C97 INCOME SOURCES - PARENTS OR FAMILY

3914

		Frequency	Percent	Valid Percent	Cumulative Percent
Valid	1 Applicable	25	.6	3.7	3.7
	2 Not applicable	644	16.5	96.3	100.0
	Total	669	17.1	100.0	
Missing	System	3245	82.9		
Total		3914	100.0		

#### LC097C C97 INCOME SOURCES - SCHOLARSHIP/CADETSHIP

		Frequency	Percent	Valid Percent	Cumulative Percent
Valid	1 Applicable	60	1.5	9.0	9.0
	2 Not applicable	609	15.6	91.0	100.0
	Total	669	17.1	100.0	
Missing	System	3245	82.9		
Total		3914	100.0		

#### LC097D C97 INCOME SOURCES - GOVT ALLOWANCES (NOT YA/ABSTUDY)

		Frequency	Percent	Valid Percent	Cumulative Percent
Valid	1 Applicable	33	.8	4.9	4.9
	2 Not applicable	636	16.2	95.1	100.0
	Total	669	17.1	100.0	
Missing	System	3245	82.9		
Total		3914	100.0		

#### LC097E C97 OTHER INCOME SOURCES

		Frequency	Percent	Valid Percent	Cumulative Percent
Valid	1 Applicable	23	.6	3.4	3.4
	2 Not applicable	646	16.5	96.6	100.0
	Total	669	17.1	100.0	
Missing	System	3245	82.9		
Total		3914	100.0		

#### LC097F C97 NO INCOME SOURCES

		Frequency	Percent	Valid Percent	Cumulative Percent
Valid	1 Applicable	39	1.0	5.8	5.8
	2 Not applicable	630	16.1	94.2	100.0
	Total	669	17.1	100.0	
Missing	System	3245	82.9		
Total		3914	100.0		

#### C98 WHO PAYS FOR ANY COURSE FEES, EXCLUDING HECS? MULTIPLES ACCEPTED

- 1. No fees
- 2. Myself
- 3. My parents or family
- 4. My employer
- 5. The Government
- 6. Other (SPECIFY\_\_\_\_\_)

#### LC098A C98 NO COURSE FEES (EXCLUDING HECS)

		Frequency	Percent	Valid Percent	Cumulative Percent
Valid	1 Applicable	56	1.4	8.4	8.4
	2 Not applicable	613	15.7	91.6	100.0
	Total	669	17.1	100.0	
Missing	System	3245	82.9		
Total		3914	100.0		

#### LC098B C98 RESPONDENT PAYS COURSE FEES (EXCLUDING HECS)

		Frequency	Percent	Valid Percent	Cumulative Percent
Valid	1 Applicable	464	11.9	69.4	69.4
	2 Not applicable	205	5.2	30.6	100.0
	Total	669	17.1	100.0	
Missing	System	3245	82.9		
Total		3914	100.0		

#### LC098C C98 PARENTS/FAMILY PAY COURSE FEES (EXCLUDING HECS)

		Frequency	Percent	Valid Percent	Cumulative Percent
Valid	1 Applicable	35	.9	5.2	5.2
	2 Not applicable	634	16.2	94.8	100.0
	Total	669	17.1	100.0	
Missing	System	3245	82.9		
Total		3914	100.0		

#### LC098D C98 EMPLOYER PAYS COURSE FEES (EXCLUDING HECS)

		Frequency	Percent	Valid Percent	Cumulative Percent
Valid	1 Applicable	98	2.5	14.6	14.6
	2 Not applicable	571	14.6	85.4	100.0
	Total	669	17.1	100.0	
Missing	System	3245	82.9		
Total		3914	100.0		

		Frequency	Percent	Valid Percent	Cumulative Percent
Valid	1 Applicable	22	.6	3.3	3.3
	2 Not applicable	647	16.5	96.7	100.0
	Total	669	17.1	100.0	
Missing	System	3245	82.9		
Total		3914	100.0		

## LC098E C98 GOVT PAYS COURSE FEES (EXCLUDING HECS)

### LC098F C98 OTHER SOURCE OF COURSE FEES (EXCLUDING HECS)

		Frequency	Percent	Valid Percent	Cumulative Percent
Valid	1 Applicable	17	.4	2.5	2.5
	2 Not applicable	652	16.7	97.5	100.0
	Total	669	17.1	100.0	
Missing	System	3245	82.9		
Total		3914	100.0		

C99	ADV SIN(	NOW LIKE YOU TO THINK ABOUT ANY CAREERS G VICE YOU MAY HAVE RECEIVED SINCE YOUR LAST CE (DATE OF LAST INTERVIEW) HAVE YOU DONE A LOWING AT YOUR CURRENT EDUCATIONAL INSTI	INTERV	IEW. THE
	а	Talked to a careers guidance officer	Yes	No
	b	Completed a questionnaire		
		to find out your interests or abilities	Yes	No
	С	Attended an employer program on campus		
		such as information sessions and on-campus interviews	Yes	No
	d	Been provided with information on how to apply for a job	Yes	No
	е	Received information about further study,		
		such as graduate programs, other courses	Yes	No

## LC099A C99(1) TALKED TO CAREERS GUIDANCE OFFICER

		Frequency	Percent	Valid Percent	Cumulative Percent
Valid	1 Yes	56	1.4	8.4	8.4
	2 No	613	15.7	91.6	100.0
	Total	669	17.1	100.0	
Missing	System	3245	82.9		
Total		3914	100.0		

### LC099B C99(2) APTITUDE QUESTIONNAIRE

		Frequency	Percent	Valid Percent	Cumulative Percent
Valid	1 Yes	55	1.4	8.2	8.2
	2 No	614	15.7	91.8	100.0
	Total	669	17.1	100.0	
Missing	System	3245	82.9		
Total		3914	100.0		

### LC099C C99(3) ATTENDED ON-CAMPUS EMPLOYER PROGRAM

		Frequency	Percent	Valid Percent	Cumulative Percent
Valid	1 Yes	87	2.2	13.0	13.0
	2 No	582	14.9	87.0	100.0
	Total	669	17.1	100.0	
Missing	System	3245	82.9		
Total		3914	100.0		

### LC099D C99(4) RECEIVED INFORMATION ON HOW TO APPLY FOR JOBS

		Frequency	Percent	Valid Percent	Cumulative Percent
Valid	1 Yes	168	4.3	25.1	25.1
	2 No	501	12.8	74.9	100.0
	Total	669	17.1	100.0	
Missing	System	3245	82.9		
Total		3914	100.0		

### LC099E C99(5) RECEIVED INFORMATION ABOUT FURTHER STUDY

		Frequency	Percent	Valid Percent	Cumulative Percent
Valid	1 Yes	323	8.3	48.3	48.3
	2 No	346	8.8	51.7	100.0
	Total	669	17.1	100.0	
Missing	System	3245	82.9		
Total		3914	100.0		

## PRE C100 IF ANY 'YES' TO C99, CONTINUE ELSE GO TO PRE D1

## C100 FOR EACH 'YES' ASCERTAIN AS BELOW

а	How helpful was the information you received from the careers guidance officer? Was it(READ OUT)
b	How useful was completing the questionnaire to find out your interests or abilities?
	Was it(READ OUT)
С	How useful was attending the employer program on campus? Was it(READ OUT)
d	How useful was the information you received on how to apply for a job? Was it(READ OUT)
е	How useful was the information you received about further study? Was it(READ OUT)

- 1. Very useful
- 2. Somewhat useful
- 3. Not very useful
- 4. Not at all useful

### LC100A C100(1) HELPFULNESS - CAREERS GUIDANCE OFFICE

		Frequency	Percent	Valid Percent	Cumulative Percent
Valid	1 Very useful	16	.4	28.6	28.6
	2 Somewhat useful	39	1.0	69.6	98.2
	4 Not at all useful	1	.0	1.8	100.0
	Total	56	1.4	100.0	
Missing	System	3858	98.6		
Total		3914	100.0		

### LC100B C100(2) HELPFULNESS - APTITUDE QUESTIONNAIRE

		Frequency	Percent	Valid Percent	Cumulative Percent
Valid	1 Very useful	9	.2	16.4	16.4
	2 Somewhat useful	36	.9	65.5	81.8
	3 Not very useful	5	.1	9.1	90.9
	4 Not at all useful	5	.1	9.1	100.0
	Total	55	1.4	100.0	
Missing	System	3859	98.6		
Total		3914	100.0		

### LC100C C100(3) HELPFULNESS - EMPLOYER PROGRAM

		Frequency	Percent	Valid Percent	Cumulative Percent
Valid	1 Very useful	29	.7	33.3	33.3
	2 Somewhat useful	48	1.2	55.2	88.5
	3 Not very useful	10	.3	11.5	100.0
	Total	87	2.2	100.0	
Missing	System	3827	97.8		

Total

100.0

## LC100D C100(4) HELPFULNESS - JOB APPLICATION ASSISTANCE

3914

		Frequency	Percent	Valid Percent	Cumulative Percent
Valid	1 Very useful	66	1.7	39.3	39.3
	2 Somewhat useful	83	2.1	49.4	88.7
	3 Not very useful	10	.3	6.0	94.6
	4 Not at all useful	9	.2	5.4	100.0
	Total	168	4.3	100.0	
Missing	System	3746	95.7		
Total		3914	100.0		

## LC100E C100(5) HELPFULNESS - INFORMATION ABOUT FURTHER STUDY

		Frequency	Percent	Valid Percent	Cumulative Percent
Valid	1 Very useful	90	2.3	27.9	27.9
	2 Somewhat useful	180	4.6	55.7	83.6
	3 Not very useful	33	.8	10.2	93.8
	4 Not at all useful	20	.5	6.2	100.0
	Total	323	8.3	100.0	
Missing	System	3591	91.7		
Total		3914	100.0		

### LC101 WHAT QUALIFICATIONS, IF ANY, HAVE YOU COMPLETED SINCE LEAVING SECONDARY SCHOOL, FOR EXAMPLE, A DIPLOMA, A CERTIFICATE, A BACHELOR DEGREE?

- 1. Certificate 1
- 2. Certificate 2
- 3. Certificate 3
- 4. Certificate 4
- 5. Certificate (Don't know level)
- 6. Traineeship
- 7. Apprenticeship
- 8. Diploma
- 9. Advanced Diploma/Associate Degree
- 10. Bachelor Degree
- 11. Bachelor Degree with honours
- 12. (Post) Graduate Diploma/Certificate
- 13. Masters Degree
- 14. PhD or other Doctorate
- 15. Something else (SPECIFY\_\_\_\_)
- 16. None
- 17. Don't know

### LC101A C101(1) POST SCHOOL QUALIFICATIONS: CERTIFICATE 1

		Frequency	Percent	Valid Percent	Cumulative Percent
Valid	1 Applicable	79	2.0	2.0	2.0
	2 Not applicable	3835	98.0	98.0	100.0
	Total	3914	100.0	100.0	

\_

\_

		Frequency	Percent	Valid Percent	Cumulative Percent
Valid	1 Applicable	253	6.5	6.5	6.5
	2 Not applicable	3661	93.5	93.5	100.0
	Total	3914	100.0	100.0	

### LC101C C101(3) POST SCHOOL QUALIFICATIONS: CERTIFICATE 3

		Frequency	Percent	Valid Percent	Cumulative Percent
Valid	1 Applicable	544	13.9	13.9	13.9
	2 Not applicable	3370	86.1	86.1	100.0
	Total	3914	100.0	100.0	

### LC101D C101(4) POST SCHOOL QUALIFICATIONS: CERTIFICATE 4

		Frequency	Percent	Valid Percent	Cumulative Percent
Valid	1 Applicable	375	9.6	9.6	9.6
	2 Not applicable	3539	90.4	90.4	100.0
	Total	3914	100.0	100.0	

## LC101E C101(5) POST SCHOOL QUALIFICATIONS: CERTIFICATE (DON'T KNOW LEVEL)

		Frequency	Percent	Valid Percent	Cumulative Percent
Valid	1 Applicable	123	3.1	3.1	3.1
	2 Not applicable	3791	96.9	96.9	100.0
	Total	3914	100.0	100.0	

### LC101F C101(6) POST SCHOOL QUALIFICATIONS: TRAINEESHIP

		Frequency	Percent	Valid Percent	Cumulative Percent
Valid	1 Applicable	79	2.0	2.0	2.0
	2 Not applicable	3835	98.0	98.0	100.0
	Total	3914	100.0	100.0	

### LC101G C101(7) POST SCHOOL QUALIFICATIONS: APPRENTICESHIP

		Frequency	Percent	Valid Percent	Cumulative Percent
Valid	1 Applicable	177	4.5	4.5	4.5
	2 Not applicable	3737	95.5	95.5	100.0
	Total	3914	100.0	100.0	

LC101H	C101(8) POST SCHOOL	QUALIFICATIONS: DIPLOMA
--------	---------------------	-------------------------

		Frequency	Percent	Valid Percent	Cumulative Percent
Valid	1 Applicable	448	11.4	11.4	11.4
	2 Not applicable	3466	88.6	88.6	100.0
	Total	3914	100.0	100.0	

## LC101I C101(9) POST SCHOOL QUALIFICATIONS: ADVANCED DIPLOMA/ASSOC DEGREE

		Frequency	Percent	Valid Percent	Cumulative Percent
Valid	1 Applicable	115	2.9	2.9	2.9
	2 Not applicable	3799	97.1	97.1	100.0
	Total	3914	100.0	100.0	

### LC101J C101(10) POST SCHOOL QUALIFICATIONS: BACHELOR DEGREE

		Frequency	Percent	Valid Percent	Cumulative Percent
Valid	1 Applicable	1393	35.6	35.6	35.6
	2 Not applicable	2521	64.4	64.4	100.0
	Total	3914	100.0	100.0	

## LC101K C101(11) POST SCHOOL QUALIFICATIONS: BACHELOR DEGREE WITH HONOURS

		Frequency	Percent	Valid Percent	Cumulative Percent
Valid	1 Applicable	219	5.6	5.6	5.6
	2 Not applicable	3695	94.4	94.4	100.0
	Total	3914	100.0	100.0	

### LC101L C101(12) POST SCHOOL QUALIFICATIONS: (POST) GRAD DIP/CERTIFICATE

		Frequency	Percent	Valid Percent	Cumulative Percent
Valid	1 Applicable	154	3.9	3.9	3.9
	2 Not applicable	3760	96.1	96.1	100.0
	Total	3914	100.0	100.0	

### LC101M C101(13) POST SCHOOL QUALIFICATIONS: MASTERS DEGREE

		Frequency	Percent	Valid Percent	Cumulative Percent
Valid	1 Applicable	50	1.3	1.3	1.3
	2 Not applicable	3864	98.7	98.7	100.0
	Total	3914	100.0	100.0	

### LC101N C101(14) POST SCHOOL QUALIFICATIONS: PHD OR OTHER DOCTORATE

		Frequency	Percent	Valid Percent	Cumulative Percent
Valid	1 Applicable	3	.1	.1	.1
	2 Not applicable	3911	99.9	99.9	100.0
	Total	3914	100.0	100.0	

### LC1010 C101(15) POST SCHOOL QUALIFICATIONS: SOMETHING ELSE SPECIFY

		Frequency	Percent	Valid Percent	Cumulative Percent
Valid	1 Applicable	52	1.3	1.3	1.3
	2 Not applicable	3862	98.7	98.7	100.0
	Total	3914	100.0	100.0	

### LC101P C101(16) POST SCHOOL QUALIFICATIONS: NONE

		Frequency	Percent	Valid Percent	Cumulative Percent
Valid	1 Applicable	882	22.5	22.5	22.5
	2 Not applicable	3032	77.5	77.5	100.0
	Total	3914	100.0	100.0	

### LC101Q C101(17) POST SCHOOL QUALIFICATIONS: DON'T KNOW

		Frequency	Percent	Valid Percent	Cumulative Percent
Valid	1 Applicable	9	.2	.2	.2
	2 Not applicable	3905	99.8	99.8	100.0
	Total	3914	100.0	100.0	

### PRE C101A : IF ANY CERTIFICATE MENTIONED IN C101, ASK C101A ELSE GO TO C102

### C101A (WAS YOUR CERTIFICATE/WERE ANY OF YOUR CERTIFICATES) PART OF AN APPRENTICESHIP OR TRAINEESHIP? MULTIPLE RESPONSE

- 1. Yes -Apprenticeship
- 2. Yes Traineeship
- 3. No Neither

### LC101A1 C101A(1) YES - CERTIFICATES PART OF APPRENTICESHIP

		Frequency	Percent	Valid Percent	Cumulative Percent
Valid	1 Applicable	166	4.2	15.4	15.4
	2 Not applicable	912	23.3	84.6	100.0
	Total	1078	27.5	100.0	
Missing	System	2836	72.5		
Total		3914	100.0		

### LC101A2 C101A(2) YES - CERTIFICATES PART OF TRAINEESHIP

		Frequency	Percent	Valid Percent	Cumulative Percent
Valid	1 Applicable	258	6.6	23.9	23.9
	2 Not applicable	820	21.0	76.1	100.0
	Total	1078	27.5	100.0	
Missing	System	2836	72.5		
Total		3914	100.0		

### LC101A3 C101A(3) CERTIFICATE(S) NOT PART OF APPRENTICESHIP/TRAINEESHIP

		Frequency	Percent	Valid Percent	Cumulative Percent
Valid	1 Applicable	658	16.8	61.0	61.0
	2 Not applicable	420	10.7	39.0	100.0
	Total	1078	27.5	100.0	
Missing	System	2836	72.5		
Total		3914	100.0		

C102 DO YOU HOLD ANY OTHER QUALIFICATIONS OR CERTIFICATES THAT
MIGHT HELP IN SECURING EMPLOYMENT? FOR EXAMPLE,
FIRST AIDE CERTIFICATES, RESPONSIBLE SERVING OF
ALCOHOL CERTIFICATE, SECURITY LICENCE, ARTICULATED
DRIVING LICENCE MULTIPLE RESPONSE
1 First Aide Certificate

- 1. First Aide Certificate
- 2. Responsible Serving of Alcohol
- 3. Responsible Conduct of Gambling
- 4. Articulated Driving Licence
- 5. Fork-lift licence
- 6. Other 9SPECIFY \_\_\_\_\_)
- 7. No, none
- 8. Don't know

## LC102A C102A(1) OTHER NON-FORMAL QUAL: FIRST AID CERTIFICATE

		Frequency	Percent	Valid Percent	Cumulative Percent
Valid	1 Yes	1254	32.0	32.0	32.0
	2 No	2660	68.0	68.0	100.0
_	Total	3914	100.0	100.0	

# LC102B C102A(2) OTHER NON-FORMAL QUAL: RESPONSIBLE SERVING OF ALCOHOL

		Frequency	Percent	Valid Percent	Cumulative Percent
Valid	1 Yes	462	11.8	11.8	11.8
	2 No	3452	88.2	88.2	100.0
	Total	3914	100.0	100.0	

## LC102C C102A(3) OTHER NON-FORMAL QUAL: RESPONSIBLE CONDUCT OF GAMBLING

		Frequency	Percent	Valid Percent	Cumulative Percent
Valid	1 Yes	122	3.1	3.1	3.1
	2 No	3792	96.9	96.9	100.0
	Total	3914	100.0	100.0	

### LC102D C102A(4) OTHER NON-FORMAL QUAL: ARTICULATED DRIVING LICENCE

		Frequency	Percent	Valid Percent	Cumulative Percent
Valid	1 Yes	53	1.4	1.4	1.4
	2 No	3861	98.6	98.6	100.0
	Total	3914	100.0	100.0	

### LC102E C102A(5) OTHER NON-FORMAL QUAL: FORK-LIFT LICENCE

		Frequency	Percent	Valid Percent	Cumulative Percent
Valid	1 Yes	165	4.2	4.2	4.2
	2 No	3749	95.8	95.8	100.0
	Total	3914	100.0	100.0	

### LC102F C102A(6) OTHER NON-FORMAL QUAL: OTHER

		Frequency	Percent	Valid Percent	Cumulative Percent
Valid	1 Yes	738	18.9	18.9	18.9
	2 No	3176	81.1	81.1	100.0
	Total	3914	100.0	100.0	

### LC102G C102A(7) OTHER NON-FORMAL QUAL: NO, NONE

		Frequency	Percent	Valid Percent	Cumulative Percent
Valid	1 Yes	1947	49.7	49.7	49.7
	2 No	1967	50.3	50.3	100.0
_	Total	3914	100.0	100.0	

### LC102H C102A(8) OTHER NON-FORMAL QUAL: DON'T KNOW

		Frequency	Percent	Valid Percent	Cumulative Percent
Valid	1 Yes	22	.6	.6	.6
	2 No	3892	99.4	99.4	100.0
	Total	3914	100.0	100.0	

### **SECTION D: WORK**

### **EVERYONE ANSWERS THIS SECTION.**

## PRE D1 : IF CD7=1 OR CD8=1 OR C82=1 OR 2, GO TO D4 ELSE GO TO D1

### D1 DO YOU CURRENTLY WORK IN A JOB, YOUR OWN BUSINESS OR ON A FARM? 1 Yes GO TO D4 2 No

3 Waiting to start job

### GO TO PRE D5

### LD001 D1 CURRENTLY WORK IN A JOB/BUSINESS/FARM

		Frequency	Percent	Valid Percent	Cumulative Percent
Valid	1 Yes	3455	88.3	90.0	90.0
	2 No	369	9.4	9.6	99.7
	3 Waiting to start job	13	.3	.3	100.0
	Total	3837	98.0	100.0	
Missing	System	77	2.0		
Total		3914	100.0		

## D2 DO YOU HAVE A JOB OR BUSINESS THAT YOU ARE AWAY FROM BECAUSE OF HOLIDAYS, SICKNESS OR ANY OTHER REASON?

1. Yes 2. No

GO TO PRE D5

### LD002 D2 AWAY FROM JOB/BUSINESS DUE TO HOLIDAYS/SICK

		Frequency	Percent	Valid Percent	Cumulative Percent
Valid	1 Yes	36	.9	9.8	9.8
	2 No	333	8.5	90.2	100.0
	Total	369	9.4	100.0	
Missing	System	3545	90.6		
Total		3914	100.0		

### D3 DELETED

### D4

## DO YOU CURRENTLY HAVE MORE THAN ONE JOB?

1. Yes 2. No GO TO PRE D7 GO TO PRE D7

### LD004 D4 MORE THAN ONE JOB

		Frequency	Percent	Valid Percent	Cumulative Percent
Valid	1 Yes	363	9.3	10.2	10.2
	2 No	3205	81.9	89.8	100.0
	Total	3568	91.2	100.0	
Missing	System	346	8.8		
Total		3914	100.0		

## PRE D5 IF SAMPLE SAYS "JOB LAST YEAR" GO TO D5 IF SAMPLE SAYS "NO JOB LAST YEAR" GO TO PRE D46

## D5 AT YOUR LAST INTERVIEW, YOU TOLD US YOU WERE WORKING FOR (EMPLOYER FROM SAMPLE). WHEN DID YOU FINISH THAT JOB?

		05 - 0	1
Mor	nth	Year	

IF 'Don't know' RECORD: 88/88 Didn't have a job at the last interview 87 GO TO PRE D46

## LD005A D5 MONTH FINISHED JOB

		Frequency	Percent	Valid Percent	Cumulative Percent
Valid	1 January	16	.4	9.6	9.6
	2 February	18	.5	10.8	20.5
	3 March	7	.2	4.2	24.7
	4 April	6	.2	3.6	28.3
	5 May	10	.3	6.0	34.3
	6 June	13	.3	7.8	42.2
	7 July	13	.3	7.8	50.0
	8 August	13	.3	7.8	57.8
	9 September	10	.3	6.0	63.9
	10 October	17	.4	10.2	74.1
	11 November	15	.4	9.0	83.1
	12 December	25	.6	15.1	98.2
	88 Month unknown	3	.1	1.8	100.0
	Total	166	4.2	100.0	
Missing	System	3748	95.8		
Total		3914	100.0		

### LD005B D5 YEAR FINISHED JOB

		Frequency	Percent	Valid Percent	Cumulative Percent
Valid	5 2005	48	1.2	28.9	28.9
	6 2006	116	3.0	69.9	98.8
	88 Don't know	2	.1	1.2	100.0
	Total	166	4.2	100.0	
Missing	System	3748	95.8		
Total		3914	100.0		

## D6 WHAT WAS THE MAIN REASON YOU LEFT THAT JOB?

- 1. Was only a school holiday job/student vacation job
- 2. Was (other) temporary or seasonal job
- 3. Got laid off/sacked/retrenched
- 4. Not satisfied with job (eg. hours of work/pay/other working conditions/boss or other workers
- 5. Went to live somewhere else
- 6. Reasons to do with study
- 7. To get another job/better job (e.g. more money/better working conditions)
- 8. Other (SPECIFY\_\_\_\_\_)

### LD006 D6 MAIN REASON LEFT JOB

		Frequency	Percent	Valid Percent	Cumulative Percent
Valid	2 Was (other) temporary or seasonal job	7	.2	4.2	4.2
	3 Got laid off/sacked/retrenched	9	.2	5.4	9.6
	4 Not satisfied with job	19	.5	11.4	21.1
	5 Went to live somewhere else	25	.6	15.1	36.1
	6 Reasons to do with study	31	.8	18.7	54.8
	7 To get another job/better job	11	.3	6.6	61.4
	8 Other	25	.6	15.1	76.5
	9 Pregnancy/family commitments	39	1.0	23.5	100.0
	Total	166	4.2	100.0	
Missing	System	3748	95.8		
Total		3914	100.0		

### GO TO PRE D46

## PRE D7 IF SAMPLE SAYS "JOB LAST YEAR" GO TO D7 IF SAMPLE SAYS "NO JOB LAST YEAR" GO TO PRE D10

### D7

### AT YOUR LAST INTERVIEW, YOU TOLD US YOU WERE WORKING FOR (EMPLOYER FROM SAMPLE). DO YOU STILL HAVE THAT JOB?

1. Yes 2. No GO TO D12

No

- 3. Didn't have a job at the last interview GO TO PRE D10
- 4. Yes Same job but company name changed
  - (SPECIFY\_\_\_\_\_) GO TO D12

## LD007 D7 STILL HAVE JOB REPORTED AT LAST INTERVIEW

		Frequency	Percent	Valid Percent	Cumulative Percent
Valid	1 Yes (including company changed name)	2463	62.9	72.7	72.7
	2 No	925	23.6	27.3	100.0
	Total	3388	86.6	100.0	
Missing	System	526	13.4		
Total		3914	100.0		

## D8 WHEN DID YOU FINISH THAT JOB?

		05 - 0	7
Mor	nth	Year	

IF 'Don't know' RECORD:

88/88

### LD008A D8 MONTH FINISHED JOB

		Frequency	Percent	Valid Percent	Cumulative Percent
Valid	1 January	79	2.0	8.5	8.5
	2 February	90	2.3	9.7	18.3
	3 March	78	2.0	8.4	26.7
	4 April	73	1.9	7.9	34.6
	5 May	60	1.5	6.5	41.1
	6 June	85	2.2	9.2	50.3
	7 July	55	1.4	5.9	56.2
	8 August	35	.9	3.8	60.0
	9 September	70	1.8	7.6	67.6
	10 October	64	1.6	6.9	74.5
	11 November	84	2.1	9.1	83.6
	12 December	148	3.8	16.0	99.6
	88 Month unknown	4	.1	.4	100.0
	Total	925	23.6	100.0	
Missing	System	2989	76.4		
Total		3914	100.0		

### LD008B D8 YEAR FINISHED JOB

		Frequency	Percent	Valid Percent	Cumulative Percent
Valid	5 2005	281	7.2	30.4	30.4
	6 2006	642	16.4	69.4	99.8
	88 Don't know	2	.1	.2	100.0
	Total	925	23.6	100.0	
Missing	System	2989	76.4		
Total		3914	100.0		

### D9 WHAT WAS THE MAIN REASON YOU LEFT THAT JOB?

- 1. Was only a school holiday job/student vacation job
- 2. Was (other) temporary or seasonal job
- 3. Got laid off/sacked/retrenched
- 4. Not satisfied with job (eg. hours of work/pay/other working conditions/boss or other workers
- 5. Went to live somewhere else
- 6. Reasons to do with study
- 7. To get another job/better job (e.g. more money/better working conditions)
- 8. Other (SPECIFY\_\_\_\_\_)

### LD009 D9 MAIN REASON LEFT JOB

		Frequency	Percent	Valid Percent	Cumulative Percent
Valid	1 Was only a school holiday job/student vacation job	5	.1	.5	.5
	2 Was (other) temporary or seasonal job	48	1.2	5.2	5.7
	3 Got laid off/sacked/retrenched	54	1.4	5.8	11.6
	4 Not satisfied with job	224	5.7	24.2	35.8
	5 Went to live somewhere else	85	2.2	9.2	45.0
	6 Reasons to do with study	35	.9	3.8	48.8
	7 To get another job/better job	411	10.5	44.4	93.2
	8 Other	50	1.3	5.4	98.6
	9 Pregnancy/family commitments	13	.3	1.4	100.0
	Total	925	23.6	100.0	
Missing	System	2989	76.4		
Total		3914	100.0		

## PRE D10 IF D

## IF D4 = 1 GO TO D11 IF D4 = 2 GO TO D10

D10 ALTOGETHER, HOW MANY HOURS DO YOU USUALLY WORK EACH WEEK IN YOUR PRESENT JOB? IF HOURS VARY ASK: IN YOUR LAST FOUR WEEKS OF WORK, HOW MANY HOURS PER WEEK, ON AVERAGE, HAVE YOU WORKED, INCLUDING PAID HOLIDAYS?

> Record Numeric Response Don't know

1 to 100 999

### LD010 D10 HOURS WORKED

		Frequency	Percent	Valid Percent	Cumulative Percent
Valid	1 to 10 hours per week	44	1.1	4.4	4.4
	11 to 20 hours per week	156	4.0	15.6	20.0
	31 to 50 hours per week	706	18.0	70.5	90.5
	51 to 70 hours per week	67	1.7	6.7	97.2
	71 to 100 hours per week	14	.4	1.4	98.6
	999 Do not know	14	.4	1.4	100.0
	Total	1001	25.6	100.0	
Missing	System	2913	74.4		

Total

100.0

3914

### NOW GO TO D17

### D11 I'D LIKE TO ASK YOU ABOUT YOUR MAIN JOB, THAT IS, THE JOB IN WHICH YOU USUALLY WORK THE MOST HOURS. HOW MANY HOURS DO YOU USUALLY WORK EACH WEEK IN YOUR MAIN JOB? IF HOURS VARY, ASK: IN YOUR LAST FOUR WEEKS OF WORK, HOW MANY HOURS PER WEEK, ON AVERAGE, HAVE YOU WORKED, INCLUDING PAID HOLIDAYS?

Record Numeric Response Don't know 1 to 100 999

### LD011 D11 HOURS WORKED

		Frequency	Percent	Valid Percent	Cumulative Percent
Valid	1 to 10 hours per week	8	.2	7.7	7.7
	11 to 20 hours per week	29	.7	27.9	35.6
	31 to 50 hours per week	59	1.5	56.7	92.3
	51 to 70 hours per week	4	.1	3.8	96.2
	999 Do not know	4	.1	3.8	100.0
	Total	104	2.7	100.0	
Missing	System	3810	97.3		
Total		3914	100.0		

### NOW GO TO D17

## D12 IN YOUR JOB WITH (EMPLOYER FROM D7=4 OR SAMPLE), HOW MANY HOURS DO YOU USUALLY WORK EACH WEEK? IF HOURS VARY ASK: IN YOUR LAST FOUR WEEKS OF WORK, HOW MANY HOURS PER WEEK, ON AVERAGE, HAVE YOU WORKED, INCLUDING PAID HOLIDAYS?

Record Numeric Response Don't know 1 to 100 999

## LD012 D12 HOURS WORKED

		Frequency	Percent	Valid Percent	Cumulative Percent
Valid	1 to 10 hours per week	122	3.1	5.0	5.0
	11 to 20 hours per week	313	8.0	12.7	17.7
	31 to 50 hours per week	1827	46.7	74.2	91.8
	51 to 70 hours per week	155	4.0	6.3	98.1
	71 to 100 hours per week	19	.5	.8	98.9
	999 Do not know	27	.7	1.1	100.0
	Total	2463	62.9	100.0	
Missing	System	1451	37.1		
Total		3914	100.0		

### D13 I HAVE A FEW QUESTIONS ABOUT HOW YOUR JOB MIGHT HAVE CHANGED SINCE YOUR LAST INTERVIEW. FIRSTLY, YOUR PAY - DO YOU NOW EARN MORE, LESS, OR ABOUT THE SAME PER HOUR AS YOU DID AT THE TIME OF YOUR LAST INTERVIEW?

- 1. More per hour
- 2. Less per hour
- 3. About the Same

### LD013 D13 CHANGE OF WORK CONDITIONS - PAY

		Frequency	Percent	Valid Percent	Cumulative Percent
Valid	1 More per hour	1677	42.8	68.1	68.1
	2 Less per hour	57	1.5	2.3	70.4
	3 About the same	729	18.6	29.6	100.0
	Total	2463	62.9	100.0	
Missing	System	1451	37.1		
Total		3914	100.0		

### D14 COMPARED TO LAST YEAR IN THIS JOB, IS THE TYPE OF WORK YOU DO MORE-SKILLED, LESS-SKILLED OR IS IT ABOUT THE SAME?

- 1. More skilled
- 2. Less skilled
- 3. About the same

### LD014 D14 CHANGE OF WORK CONDITIONS - SKILLS

		Frequency	Percent	Valid Percent	Cumulative Percent
Valid	1 More skilled	1165	29.8	47.3	47.3
	2 Less skilled	34	.9	1.4	48.7
	3 About the same	1264	32.3	51.3	100.0
	Total	2463	62.9	100.0	
Missing	System	1451	37.1		
Total		3914	100.0		

### D15 WOULD YOU SAY YOU HAVE MORE OR LESS RESPONSIBILITY, OR IS IT ABOUT THE SAME?

- 1. More responsibility
- 2. Less responsibility
- 3. About the same

### LD015 D15 CHANGE OF WORK CONDITIONS - RESPONSIBILITY

		Frequency	Percent	Valid Percent	Cumulative Percent
Valid	1 More responsibility	1476	37.7	59.9	59.9
	2 Less responsibility	50	1.3	2.0	62.0
	3 About the same	937	23.9	38.0	100.0
	Total	2463	62.9	100.0	
Missing	System	1451	37.1		
Total		3914	100.0		

# D16 IN YOUR JOB WITH (EMPLOYER FROM D7=4 OR SAMPLE), HAVE YOU HAD A PROMOTION SINCE YOUR LAST INTERVIEW?

- 1. Yes
- 2. No
- 3. Don't Know

### LD016 D16 JOB PROMOTION SINCE LAST INTERVIEW

		Frequency	Percent	Valid Percent	Cumulative Percent
Valid	1 Yes	735	18.8	29.8	29.8
	2 No	1714	43.8	69.6	99.4
	3 Don't Know	14	.4	.6	100.0
	Total	2463	62.9	100.0	
Missing	System	1451	37.1		
Total		3914	100.0		

## D17 DO YOU WORK FOR WAGES OR SALARY, ARE YOU SELF-EMPLOYED IN YOUR OWN BUSINESS, OR DO YOU WORK IN SOME OTHER WAY?

- 1. Wages/salary
- 2. Self-employed
- 3. Other way

GO TO D20 GO TO D21

### LD017 D17 WAGES/SALARY/SELF-EMPLOYED

		Frequency	Percent	Valid Percent	Cumulative Percent
Valid	1 Wages/salary	3287	84.0	92.1	92.1
	2 Self-employed	233	6.0	6.5	98.7
	3 Other way	48	1.2	1.3	100.0
	Total	3568	91.2	100.0	
Missing	System	346	8.8		
Total		3914	100.0		

### D18 HOW OFTEN DO YOU GET PAID?

- 1. Weekly
- 2. Fortnightly
- 3. Monthly
- 4. Other (SPECIFY\_\_\_\_\_)

## LD018 D18 FREQUENCY OF PAY

		Frequency	Percent	Valid Percent	Cumulative Percent
Valid	1 Weekly	1016	26.0	30.9	30.9
	2 Fortnightly	1838	47.0	55.9	86.8
	3 Monthly	418	10.7	12.7	99.5
	4 Other	15	.4	.5	100.0
	Total	3287	84.0	100.0	
Missing	System	627	16.0		
Total		3914	100.0		

### IF D18=4 OR D17=3, - ASK FOR WEEKLY INCOME IN D19 AND D21

### D19 HOW MUCH IS YOUR USUAL GROSS (WEEKLY/FORTNIGHTLY/MONTHLY) PAY FROM THAT JOB - THAT IS, BEFORE TAX OR ANYTHING ELSE IS TAKEN OUT? IF ONLY HOURLY RATE KNOWN – RECORD RATE

Record Numeric Response	\$1 to 8000	GO TO D21
ONLY Hourly rate available	8888	GO TO D19a
ONLY Annual salary available	7777	GO TO D19b
Don't Know	9999	GO TO D21

### LD019 D19 GROSS PAY

		Frequency	Percent	Valid Percent	Cumulative Percent
Valid	Less than \$500	269	6.9	8.2	8.2
	\$501 to \$1000	683	17.5	20.8	29.0
	\$1001 to \$2000	1072	27.4	32.6	61.6
	\$2001 to \$3000	323	8.3	9.8	71.4
	\$3001 to \$4000	126	3.2	3.8	75.2
	\$4001 to \$5000	86	2.2	2.6	77.9
	\$5001 to \$6000	38	1.0	1.2	79.0
	\$6001 to \$9000	36	.9	1.1	80.1
	Only Annual Salary available	269	6.9	8.2	88.3
	Only Hourly rate available	136	3.5	4.1	92.4
	Do not know/Refused	249	6.4	7.6	100.0
	Total	3287	84.0	100.0	
Missing	System	627	16.0		
Total		3914	100.0		

# D19A HOW MUCH PER HOUR IS YOUR PAY - BEFORE TAX OR ANYTHING ELSE IS TAKEN OUT?

Record Numeric Response Don't Know \$1 to 98 99

## LD019A D19A HOURLY RATE

		Frequency	Percent	Valid Percent	Cumulative Percent
Valid	\$1-\$10.99 per hour	1	.0	.7	.7
	\$11-\$20.99 per hour	89	2.3	65.4	66.2
	\$21-\$30.99 per hour	36	.9	26.5	92.6
	\$31-\$40.99 per hour	6	.2	4.4	97.1
	\$41-\$50 per hour	3	.1	2.2	99.3
	Over \$50 Per hour	1	.0	.7	100.0
	Total	136	3.5	100.0	
Missing	System	3778	96.5		
Total		3914	100.0		

## NOW GO TO D21

# D19B HOW MUCH PER YEAR IS YOUR PAY – BEFORE TAX OR ANYTHING ELSE IS TAKEN OUT?

Record Numeric response Don't Know \$1 to \$200 000 999999

### LD019B D19B PAY PER YEAR

		Frequency	Percent	Valid Percent	Cumulative Percent
Valid	\$1-\$29999 per year	8	.2	3.0	3.0
	2 \$30000-\$49999 per year	111	2.8	41.3	44.2
	3 \$50000-\$69999 per year	116	3.0	43.1	87.4
	4 \$70000-\$89999 per year	26	.7	9.7	97.0
	5 \$90000-\$99999 per year	3	.1	1.1	98.1
	6 Over \$100000 per year	5	.1	1.9	100.0
	Total	269	6.9	100.0	
Missing	System	3645	93.1		
Total		3914	100.0		

### NOW GO TO D21

### D20 ON AVERAGE, HOW MUCH DO YOU EARN PER WEEK, BEFORE TAX BUT AFTER DEDUCTING BUSINESS EXPENSES?

Record Numeric Response\$1 to 8,000Don't Know9999

### LD020 D20 WEEKLY BUSINESS EARNINGS

		Frequency	Percent	Valid Percent	Cumulative Percent
Valid	Less than \$500 per week	58	1.5	24.9	24.9
	\$500-\$1000 per week	75	1.9	32.2	57.1
	\$1001-\$1500 per week	31	.8	13.3	70.4
	\$1501-\$2000 per week	16	.4	6.9	77.3
	More than \$2000 per week	15	.4	6.4	83.7
	9999 Do not know/refused	38	1.0	16.3	100.0
	Total	233	6.0	100.0	
Missing	System	3681	94.0		
Total		3914	100.0		

### NOW GO TO D23

### D21 AND HOW MUCH IS YOUR USUAL (WEEKLY/FORTNIGHTLY/MONTHLY) TAKE HOME PAY FROM THAT JOB?

Record Numeric Response Don't Know \$1 to 8000 9999

### LD021 D21 TAKE HOME PAY

		Frequency	Percent	Valid Percent	Cumulative Percent
Valid	Less than \$500	472	12.1	14.2	14.2
	\$501 to \$1000	896	22.9	26.9	41.0
	\$1001 to \$2000	1298	33.2	38.9	79.9
	\$2001 to \$3000	220	5.6	6.6	86.5
	\$3001 to \$4000	131	3.3	3.9	90.5
	\$4001 to \$8000	62	1.6	1.9	92.3
	9999 Do not know/refused	256	6.5	7.7	100.0
	Total	3335	85.2	100.0	
Missing	System	579	14.8		
Total		3914	100.0		

# D22 DOES YOUR JOB ENTITLE YOU TO ANY FORM OF PAID ANNUAL LEAVE OR SICK LEAVE, APART FROM PUBLIC HOLIDAYS?

1. Yes

2. No

3. Don't know

### LD022 D22 ENTITLED TO HOLIDAY/SICK PAY

		Frequency	Percent	Valid Percent	Cumulative Percent
Valid	1 Yes	2694	68.8	80.8	80.8
	2 No	629	16.1	18.9	99.6
	3 Don't know	12	.3	.4	100.0
	Total	3335	85.2	100.0	
Missing	System	579	14.8		
Total		3914	100.0		

D23 IS THE

# IS THE JOB YOU HAVE NOW THE TYPE OF JOB YOU WOULD LIKE AS A CAREER?

- 1. Yes
- 2. No
- 3. Can't say/Don't know

### LD023 D23 JOB AS CAREER

		Frequency	Percent	Valid Percent	Cumulative Percent
Valid	1 Yes	2277	58.2	63.8	63.8
	2 No	1030	26.3	28.9	92.7
	3 Don't know/Can't say	261	6.7	7.3	100.0
	Total	3568	91.2	100.0	
Missing	System	346	8.8		
Total		3914	100.0		

## PRE D24 IF D17=1 CONTINUE ELSE GO TO D25

D24 I'D NOW LIKE TO ASK HOW SATISFIED YOU ARE WITH THIS JOB. FOR EACH STATEMENT I READ OUT, PLEASE TELL ME WHETHER YOU ARE VERY SATISFIED, FAIRLY SATISFIED, FAIRLY DISSATISFIED OR VERY DISSATISFIED WITH THIS ASPECT OF YOUR JOB. FIRSTLY, HOW SATISFIED ARE YOU WITH ....

- a The kind of work you do
- b Your immediate boss or supervisor
- c Other people you work with
- d The pay you get
- e Opportunities for training
- f The tasks you are assigned
- g Recognition you get for tasks well done
- h Your opportunities for promotion
  - 1 Very satisfied
  - 2 Fairly satisfied
  - 3 Fairly dissatisfied
  - 4 Very dissatisfied
  - 5 Can't say/Don't know
  - 6 (Not applicable)

### LD024A D24(1) THE KIND OF WORK YOU DO

		Frequency	Percent	Valid Percent	Cumulative Percent
Valid	1 Very satisfied	1251	32.0	38.1	38.1
	2 Fairly satisfied	1819	46.5	55.3	93.4
	3 Fairly dissatisfied	166	4.2	5.1	98.4
	4 Very dissatisfied	40	1.0	1.2	99.7
	5 Can't say/Don't know	7	.2	.2	99.9
	6 Not applicable	4	.1	.1	100.0
	Total	3287	84.0	100.0	
Missing	System	627	16.0		
Total		3914	100.0		

### LD024B D24(2) IMMEDIATE BOSS OR SUPERVISOR

		Frequency	Percent	Valid Percent	Cumulative Percent
Valid	1 Very satisfied	1487	38.0	45.2	45.2
	2 Fairly satisfied	1454	37.1	44.2	89.5
	3 Fairly dissatisfied	223	5.7	6.8	96.3
	4 Very dissatisfied	91	2.3	2.8	99.0
	5 Can't say/Don't know	12	.3	.4	99.4
	6 Not applicable	20	.5	.6	100.0
	Total	3287	84.0	100.0	
Missing	System	627	16.0		
Total		3914	100.0		

LD024C	D24(3)	OTHER PEOPLE YOU WORK WITH
--------	--------	----------------------------

		Frequency	Percent	Valid Percent	Cumulative Percent
Valid	1 Very satisfied	1549	39.6	47.1	47.1
	2 Fairly satisfied	1585	40.5	48.2	95.3
	3 Fairly dissatisfied	103	2.6	3.1	98.5
	4 Very dissatisfied	17	.4	.5	99.0
	5 Can't say/Don't know	7	.2	.2	99.2
	6 Not applicable	26	.7	.8	100.0
	Total	3287	84.0	100.0	
Missing	System	627	16.0		
Total		3914	100.0		

### LD024D D24(4) PAY YOU GET

		Frequency	Percent	Valid Percent	Cumulative Percent
Valid	1 Very satisfied	731	18.7	22.2	22.2
	2 Fairly satisfied	2036	52.0	61.9	84.2
	3 Fairly dissatisfied	397	10.1	12.1	96.3
	4 Very dissatisfied	110	2.8	3.3	99.6
	5 Can't say/Don't know	10	.3	.3	99.9
	6 Not applicable	3	.1	.1	100.0
	Total	3287	84.0	100.0	
Missing	System	627	16.0		
Total		3914	100.0		

## LD024E D24(5) OPPORTUNITIES FOR TRAINING

		Frequency	Percent	Valid Percent	Cumulative Percent
Valid	1 Very satisfied	1048	26.8	31.9	31.9
	2 Fairly satisfied	1505	38.5	45.8	77.7
	3 Fairly dissatisfied	514	13.1	15.6	93.3
	4 Very dissatisfied	116	3.0	3.5	96.8
	5 Can't say/Don't know	30	.8	.9	97.7
	6 Not applicable	74	1.9	2.3	100.0
	Total	3287	84.0	100.0	
Missing	System	627	16.0		
Total		3914	100.0		

## LD024F D24(6) TASKS YOU ARE ASSIGNED

		Frequency	Percent	Valid Percent	Cumulative Percent
Valid	1 Very satisfied	879	22.5	26.7	26.7
	2 Fairly satisfied	2137	54.6	65.0	91.8
	3 Fairly dissatisfied	214	5.5	6.5	98.3
	4 Very dissatisfied	42	1.1	1.3	99.5
	5 Can't say/Don't know	9	.2	.3	99.8
	6 Not applicable	6	.2	.2	100.0
	Total	3287	84.0	100.0	
Missing	System	627	16.0		
Total		3914	100.0		

### LD024G D24(7) RECOGNITION YOU GET FOR TASKS WELL DONE

		Frequency	Percent	Valid Percent	Cumulative Percent
Valid	1 Very satisfied	942	24.1	28.7	28.7
	2 Fairly satisfied	1661	42.4	50.5	79.2
	3 Fairly dissatisfied	490	12.5	14.9	94.1
	4 Very dissatisfied	163	4.2	5.0	99.1
	5 Can't say/Don't know	17	.4	.5	99.6
	6 Not applicable	14	.4	.4	100.0
	Total	3287	84.0	100.0	
Missing	System	627	16.0		
Total		3914	100.0		

### LD024H D24(8) YOUR OPPORTUNITIES FOR PROMOTION

		Frequency	Percent	Valid Percent	Cumulative Percent
Valid	1 Very satisfied	688	17.6	20.9	20.9
	2 Fairly satisfied	1556	39.8	47.3	68.3
	3 Fairly dissatisfied	628	16.0	19.1	87.4
	4 Very dissatisfied	183	4.7	5.6	92.9
	5 Can't say/Don't know	43	1.1	1.3	94.3
	6 Not applicable	189	4.8	5.7	100.0
	Total	3287	84.0	100.0	
Missing	System	627	16.0		
Total		3914	100.0		

### D25 IN YOUR (MAIN) JOB WHAT KIND OF WORK DO YOU DO? (PROBE FOR JOB TITLE AND DESCRIPTION OF MAIN DUTIES PERFORMED IN JOB)

### LD025 D25 ASCO CODE

		Frequency	Percent	Valid Percent	Cumulative Percent
Valid	0 Do not know	1	.0	.0	.0
	1100 to 9999 ASCO 4 digit code	3567	91.1	100.0	100.0
	Total	3568	91.2	100.0	
Missing	System	346	8.8		
Total		3914	100.0		

## PRE D26 IF D7 = 1 OR 4,GO TO PRE D30 ELSE CONTINUE

### D26 WHO DO YOU WORK FOR? (RECORD BUSINESS NAME OF EMPLOYER IF SELF EMPLOYED, RECORD BUSINESS NAME, IF ANY, OR NAME OF RESPONDENT)

## **D27** WHAT IS (EMPLOYER FROM D26) MAIN KIND OF BUSINESS?

(PROBE FOR DESCRIPTION OF MAIN BUSINESS ACTIVITIES

eg Manufactures men's shirts, Sells electrical appliances, Fast food retailer)

### LD027 D27 ANZSIC CODE

		Frequency	Percent	Valid Percent	Cumulative Percent
Valid	001 to 969 ANZSIC 3 digit code	1101	28.1	99.6	99.6
	999	4	.1	.4	100.0
	Total	1105	28.2	100.0	
Missing	System	2809	71.8		
Total		3914	100.0		

### **D28** WHEN DID YOU BEGIN WORKING FOR (EMPLOYER FROM D26)?

5 - 07
′ear

IF 'Don't know' RECORD:

88/88

### LD028A D28 MONTH BEGAN JOB

		Frequency	Percent	Valid Percent	Cumulative Percent
Valid	1 January	114	2.9	10.3	10.3
	2 February	113	2.9	10.2	20.5
	3 March	86	2.2	7.8	28.3
	4 April	67	1.7	6.1	34.4
	5 May	74	1.9	6.7	41.1
	6 June	103	2.6	9.3	50.4
	7 July	113	2.9	10.2	60.6
	8 August	74	1.9	6.7	67.3
	9 September	114	2.9	10.3	77.6
	10 October	99	2.5	9.0	86.6
	11 November	84	2.1	7.6	94.2
	12 December	46	1.2	4.2	98.4
	88 Month unknown	18	.5	1.6	100.0
	Total	1105	28.2	100.0	
Missing	System	2809	71.8		
Total		3914	100.0		

		Frequency	Percent	Valid Percent	Cumulative Percent
Valid	5 2005	186	4.8	16.8	16.8
	6 2006	900	23.0	81.4	98.3
	88 Don't know	19	.5	1.7	100.0
	Total	1105	28.2	100.0	
Missing	System	2809	71.8		
Total		3914	100.0		

### LD028B D28 YEAR BEGAN JOB

## PRE D29 IF D17=2 OR 3 - GO TO PRE D41

### D29 HOW DID YOU GET THIS JOB, FOR EXAMPLE, THROUGH CENTRELINK OR A JOB NETWORK MEMBER, DID YOU SEE AN AD IN THE NEWSPAPER, OR WHAT?

- 1. Through Centrelink- notice board or touch screens
- 2. Through Job Network member (referral or touch screens)
- 3. Through another employment agency
- 4. Job was advertised (inc. newspaper / radio / TV / Internet)
- 5. Got a job through friend or relative
- 6. Employer approached me
- 7. Written / Phoned / Approached employer to ask if any jobs available
- 8. Checked factory noticeboards
- 9. Posted resume on the net
- 10. Through school / college / university
- 11. Other (SPECIFY\_\_\_\_\_)

### LD029 D29 HOW FOUND JOB

		Frequency	Percent	Valid Percent	Cumulative Percent
Valid	1 Through Centrelink- notice board or touchscreens	1	.0	.1	.1
	2 Through Job Network member (referral or touchscreens)	15	.4	1.5	1.6
	3 Through another employment agency	103	2.6	10.2	11.7
	4 Job was advertised (inc. newspaper / radio / TV / Internet	364	9.3	35.9	47.6
	5 Got a job through friend or relative	227	5.8	22.4	70.0
	6 Employer approached me	114	2.9	11.2	81.3
	7 Written / Phoned / Approached employer	123	3.1	12.1	93.4
	8 Checked workplace noticeboards	6	.2	.6	94.0
	9 Posted resume on the net	6	.2	.6	94.6
	10 Through school / college / university	21	.5	2.1	96.6
	11 Other	34	.9	3.4	100.0
	Total	1014	25.9	100.0	
Missing	System	2900	74.1		
Total		3914	100.0		

## PRE D30

IF D7=1 OR 4, AND D17=1 INSERT EMPLOYER FROM D12 INTO D30, D32, D35, D36, D40

IF D17=1 AND D26 ANSWERED, INSERT EMPLOYER FROM D26

**ELSE GO TO PRE D41** 

D30 NOW I'D LIKE TO ASK ABOUT ANY JOB TRAINING YOU MAY HAVE DONE SINCE YOUR LAST INTERVIEW. THIS DOES NOT INCLUDE FORMAL STUDY FOR APPRENTICESHIPS OR TRAINEESHIPS.

> AS PART OF YOUR JOB WITH (EMPLOYER FROM D12/D26) HAVE YOU ATTENDED ANY CLASSROOM BASED TRAINING OR LECTURES AT YOUR WORKPLACE, SINCE YOUR LAST INTERVIEW?

```
1. Yes
2. No
```

GO TO D32

### LD030 D30 CLASSROOM-BASED WORKPLACE TRAINING

		Frequency	Percent	Valid Percent	Cumulative Percent
Valid	1 Yes	1603	41.0	48.8	48.8
	2 No	1684	43.0	51.2	100.0
	Total	3287	84.0	100.0	
Missing	System	627	16.0		
Total		3914	100.0		

## D31 APPROXIMATELY HOW MANY HOURS HAVE YOU SPENT AT THESE TRAINING CLASSES?

\_\_\_\_ hours

### LD031 D31 HOURS OF TRAINING

		Frequency	Percent	Valid Percent	Cumulative Percent
Valid	1 to 20 hours	916	23.4	57.1	57.1
	21 to 40 hours	359	9.2	22.4	79.5
	41 to 60 hours	102	2.6	6.4	85.9
	61 to 80 hours	56	1.4	3.5	89.4
	81 to 100 hours	39	1.0	2.4	91.8
	More than 100 hours	66	1.7	4.1	95.9
	999 Do not know	65	1.7	4.1	100.0
	Total	1603	41.0	100.0	
Missing	System	2311	59.0		
Total		3914	100.0		

## D32 AS PART OF YOUR JOB WITH (EMPLOYER FROM D12/D26) HAVE YOU ATTENDED ANY TRAINING CLASSES ANYWHERE ELSE?

1. Yes 2. No

GO TO D34

## LD032 D32 TRAINING OUTSIDE WORKPLACE

		Frequency	Percent	Valid Percent	Cumulative Percent
Valid	1 Yes	836	21.4	25.4	25.4
	2 No	2451	62.6	74.6	100.0
	Total	3287	84.0	100.0	
Missing	System	627	16.0		
Total		3914	100.0		

### D33 APPROXIMATELY HOW MANY HOURS HAVE YOU SPENT AT THESE OTHER TRAINING CLASSES?

\_\_\_\_ hours

### LD033 D33 HOURS OF TRAINING

		Frequency	Percent	Valid Percent	Cumulative Percent
Valid	1 to 20 hours	493	12.6	59.0	59.0
	21 to 40 hours	198	5.1	23.7	82.7
	41 to 60 hours	51	1.3	6.1	88.8
	61 to 80 hours	27	.7	3.2	92.0
	81 to 100 hours	15	.4	1.8	93.8
	More than 100 hours	20	.5	2.4	96.2
	999 Do not know	32	.8	3.8	100.0
	Total	836	21.4	100.0	
Missing	System	3078	78.6		
Total		3914	100.0		

### D34 APART FROM CLASSES, HAVE YOU RECEIVED ANY KIND OF JOB TRAINING AT ALL FROM OTHER PEOPLE AT WORK?

1. Yes

2. No

### LD034 D34 OTHER WORKPLACE JOB TRAINING

		Frequency	Percent	Valid Percent	Cumulative Percent
Valid	1 Yes	1539	39.3	46.8	46.8
	2 No	1748	44.7	53.2	100.0
	Total	3287	84.0	100.0	
Missing	System	627	16.0		
Total		3914	100.0		

## PRE D35 IF TRAINING RECEIVED – D30=1 OR D32=1 OR D34=1, GO TO D35 ELSE GO TO PRE D41 D35 SOMETIMES JOB TRAINING CAN HELP WITH PROMOTION OR FINDING ANOTHER JOB. HAS YOUR JOB TRAINING HELPED YOU TO GET A PROMOTION, A PAY RISE OR A MORE RESPONSIBLE JOB WITH (EMPLOYER FROM D12/D26)? 1. Yes 2. No

### LD035 D35 TRAINING LED TO PROMOTION

		Frequency	Percent	Valid Percent	Cumulative Percent
Valid	1 Yes	995	25.4	42.4	42.4
	2 No	1354	34.6	57.6	100.0
	Total	2349	60.0	100.0	
Missing	System	1565	40.0		
Total		3914	100.0		

### D36 DO YOU THINK IT COULD HELP YOU LATER ON TO GET A PROMOTION, A PAY RISE OR A MORE RESPONSIBLE JOB WITH (EMPLOYER FROM D12/D26)?

1. Yes

2. No

3. Don't know

### LD036 D36 TRAINING COULD LEAD TO PROMOTION

		Frequency	Percent	Valid Percent	Cumulative Percent
Valid	1 Yes	856	21.9	63.2	63.2
	2 No	410	10.5	30.3	93.5
	3 Don't know	88	2.2	6.5	100.0
	Total	1354	34.6	100.0	
Missing	System	2560	65.4		
Total		3914	100.0		

### D37 COULD IT HELP YOU GET A MORE RESPONSIBLE KIND OF JOB, DOING THE SAME KIND OF WORK, WITH ANOTHER EMPLOYER?

- 1. Yes
- 2. No
- 3. Don't know

### LD037 D37 MORE RESPONSIBILITY

		Frequency	Percent	Valid Percent	Cumulative Percent
Valid	1 Yes	1925	49.2	81.9	81.9
	2 No	311	7.9	13.2	95.2
	3 Don't know	113	2.9	4.8	100.0
	Total	2349	60.0	100.0	
Missing	System	1565	40.0		
Total		3914	100.0		

# D38 COULD IT HELP YOU GET A DIFFERENT KIND OF JOB WITH ANOTHER EMPLOYER?

- 1. Yes
- 2. No
- 3. Don't know

### LD038 D38 MORE EMPLOYABLE

		Frequency	Percent	Valid Percent	Cumulative Percent
Valid	1 Yes	1561	39.9	66.5	66.5
	2 No	644	16.5	27.4	93.9
	3 Don't know	144	3.7	6.1	100.0
	Total	2349	60.0	100.0	
Missing	System	1565	40.0		
Total		3914	100.0		

### D39 TO WHAT EXTENT ARE YOU USING THE SKILLS AND KNOWLEDGE GAINED FROM YOUR JOB TRAINING? WOULD YOU SAY... (READ OUT)

- 1. To a great extent
- 2. To some extent
- 3. Very little
- 4. Not at all
- 5. (Can't say Don't know)

### LD039 D39 USE OF TRAINING

		Frequency	Percent	Valid Percent	Cumulative Percent
Valid	1 To a great extent	1151	29.4	49.0	49.0
	2 To some extent	1037	26.5	44.1	93.1
	3 Very little	141	3.6	6.0	99.1
	4 Not at all	15	.4	.6	99.8
	5 (Can't say/Don't know)	5	.1	.2	100.0
	Total	2349	60.0	100.0	
Missing	System	1565	40.0		
Total		3914	100.0		

### D40 IN YOUR JOB WITH (EMPLOYER FROM D12/D26), DO YOU THINK YOU'VE HAD TOO MUCH JOB TRAINING, TOO LITTLE, OR ABOUT THE RIGHT AMOUNT FOR THE WORK YOU DO?

- 1. Too much
- 2. Too little
- 3. About right

### LD040 D40 SUITABLE AMOUNT OF TRAINING

		Frequency	Percent	Valid Percent	Cumulative Percent
Valid	1 Too much	41	1.0	1.7	1.7
	2 Too little	527	13.5	22.4	24.2
	3 About right	1781	45.5	75.8	100.0
	Total	2349	60.0	100.0	
Missing	System	1565	40.0		
Total		3914	100.0		

### PRE D41 IF MORE THAN ONE JOB (D4=1) THEN GO TO D41 IF D10, D11 OR D12=LESS THAN 30 HOURS THEN GO TO D42 ELSE GO TO D44

### D41 YOU SAID EARLIER THAT YOU HAVE MORE THAN ONE JOB. ALTOGETHER, HOW MANY HOURS EACH WEEK DO YOU USUALLY WORK IN ALL YOUR JOBS?

Record number of hours Don't know 1 TO 100 999

## LD041 D41 WEEKLY HOURS WORKED

		Frequency	Percent	Valid Percent	Cumulative Percent
Valid	1 to 10 hours per week	9	.2	2.5	2.5
	11 to 30 hours per week	55	1.4	15.2	17.6
	31 to 50 hours per week	186	4.8	51.2	68.9
	51 to 70 hours per week	82	2.1	22.6	91.5
	71 to 100 hours per week	12	.3	3.3	94.8
	999 Do not know	19	.5	5.2	100.0
	Total	363	9.3	100.0	
Missing	System	3551	90.7		
Total		3914	100.0		

## PRE D42 IF D41=30 HOURS OR MORE, OR D41=999 (DON'T KNOW), GO TO D44 **ELSE CONTINUE**

#### WOULD YOU RATHER BE WORKING FULL TIME THAT IS, 30 HOURS A D42 WEEK OR MORE, OR PART TIME?

Prefer full time 1. 2. Prefer part time

GO TO D44

#### **D42 PREFER FULL-TIME WORK** LD042

		Frequency	Percent	Valid Percent	Cumulative Percent
Valid	1 Prefer full-time	128	3.3	30.0	30.0
	2 Prefer part-time	298	7.6	70.0	100.0
	Total	426	10.9	100.0	
Missing	System	3488	89.1		
Total		3914	100.0		

#### ARE YOU LOOKING FOR FULL TIME WORK? D43

1. Yes 2.

No

GO TO PRE D46

#### LD043 **D43 LOOKING FOR FULL-TIME WORK**

		Frequency	Percent	Valid Percent	Cumulative Percent
Valid	1 Yes	58	1.5	45.3	45.3
	2 No	70	1.8	54.7	100.0
	Total	128	3.3	100.0	
Missing	System	3786	96.7		
Total		3914	100.0		

#### D44 ARE YOU LOOKING FOR WORK AT ALL AT THE MOMENT - EITHER AN ADDITIONAL JOB OR A NEW JOB?

1. Yes

2. No

### GO TO PRE D46

#### LD044 **D44 LOOKING FOR ANY WORK**

		Frequency	Percent	Valid Percent	Cumulative Percent
Valid	1 Yes	651	16.6	18.5	18.5
	2 No	2859	73.0	81.5	100.0
	Total	3510	89.7	100.0	
Missing	System	404	10.3		
Total		3914	100.0		

# D45 ARE YOU LOOKING FOR AN ADDITIONAL JOB, OR DO YOU WANT TO CHANGE JOBS?

- 1. Additional job
- 2. Change jobs

### LD045 D45 LOOKING FOR NEW OR EXTRA JOB

		Frequency	Percent	Valid Percent	Cumulative Percent
Valid	1 Additional job	106	2.7	16.3	16.3
	2 Change jobs	545	13.9	83.7	100.0
	Total	651	16.6	100.0	
Missing	System	3263	83.4		
Total		3914	100.0		

PRE D	<ul> <li>IF SAMPLE WRONG (D5=87) - D46D</li> <li>IF SAMPLE SAYS JOB LAST YEAR</li> <li>BUT NO JOB NOW (D1=3 OR D2=2) - D46A</li> <li>IF JOB NOW BUT NOT JOB FROM LAST YEAR (D7=2) - D46B</li> <li>IF SAMPLE WRONG (D7=3) AND JOB NOW (D4=1/2) - D46C</li> <li>IF JOB NOW (D4=1/2) AND SAMPLE SAYS</li> <li>NO JOB LAST YEAR - D46C</li> <li>IF NOT CURRENTLY WORKING OR WAITING</li> <li>TO START (D2=2 OR D1=3) AND</li> <li>SAMPLE SAYS NO JOB LAST YEAR - D46D</li> <li>IF STILL WORKING IN JOB FROM LAST YEAR (D7=1 OR 4) - D46E</li> </ul>
D46A	APART FROM THE JOB YOU HAD AT (EMPLOYER FROM SAMPLE), HOW MANY OTHER JOBS, IF ANY, HAVE YOU HAD SINCE YOUR LAST INTERVIEW? INCLUDE BOTH PART-TIME AND FULL-TIME JOBS.
D46B	APART FROM THE JOB AT (EMPLOYER FROM SAMPLE), AND THE JOB YOU HAVE NOW AT (EMPLOYER FROM D26), HOW MANY OTHER JOBS, IF ANY, HAVE YOU HAD SINCE YOUR LAST INTERVIEW? INCLUDE BOTH PART-TIME AND FULL-TIME JOBS (AND ANY SECOND JOB YOU HAVE AT THE MOMENT).
D46C	APART FROM YOUR JOB WITH (EMPLOYER FROM D26), HOW MANY OTHER JOBS, IF ANY, HAVE YOU HAD SINCE THE LAST INTERVIEW? INCLUDE BOTH PART-TIME AND FULL-TIME JOBS (AND ANY SECOND JOB YOU HAVE AT THE MOMENT).
D46D	SINCE WE LAST INTERVIEWED YOU, HOW MANY JOBS, IF ANY, HAVE YOU HAD? INCLUDE BOTH PART-TIME AND FULL-TIME JOBS.
D46E	APART FROM YOUR JOB WITH (EMPLOYER FROM D7=4 OR SAMPLE), HOW MANY OTHER JOBS, IF ANY, HAVE YOU HAD SINCE YOUR LAST INTERVIEW? INCLUDE BOTH PART-TIME AND FULL- TIME JOBS (AND ANY SECOND JOB YOU HAVE AT THE MOMENT). RECORD NUMBER

RECORD	NUMBER
--------	--------

#### D46 NUMBER OF (OTHER) JOBS SINCE LAST INTERVIEW LD046

		Frequency	Percent	Valid Percent	Cumulative Percent
Valid	0	3124	79.8	79.8	79.8
	1	593	15.2	15.2	95.0
	2	131	3.3	3.3	98.3
	3	42	1.1	1.1	99.4
	4	10	.3	.3	99.6
	5	8	.2	.2	99.8
	6	3	.1	.1	99.9
	7	2	.1	.1	100.0
	9	1	.0	.0	100.0
	Total	3914	100.0	100.0	

### PRE D47 IF D46=0 AND EITHER CURRENTLY NOT WORKING (D2=2) OR WAITING TO START (D1=3) - GO TO PRE F1 ELSE CONTINUE

## D47 SINCE YOUR LAST INTERVIEW, WHICH WAS ON (DATE OF INTERVIEW) DURING WHICH MONTHS HAVE YOU WORKED?

(CODE ALL MONTHS DURING WHICH RESPONDENT WORKED)

- 1 July 2005
- 2 August 2005
- 3 September 2005
- 4 October 2005
- 5 November 2005
- 6 December 2005
- 7 January 2006
- 8 February 2006
- 9 March 2006
- 10 April 2006
- 11 May 2006
- 12 June 2006
- 13 July 2006
- 14 August 2006
- 15 September 2006
- 16 During every month up to the present month

### LD047A D47A MONTHS WORKED - AUGUST 2005

		Frequency	Percent	Valid Percent	Cumulative Percent
Valid	1 Applicable	2501	63.9	68.3	68.3
	2 Not applicable	1160	29.6	31.7	100.0
	Total	3661	93.5	100.0	
Missing	System	253	6.5		
Total		3914	100.0		

#### LD047B D47B MONTHS WORKED - SEPTEMBER 2005

		Frequency	Percent	Valid Percent	Cumulative Percent
Valid	1 Applicable	2585	66.0	70.6	70.6
	2 Not applicable	1076	27.5	29.4	100.0
	Total	3661	93.5	100.0	
Missing	System	253	6.5		
Total		3914	100.0		

### LD047C D47C MONTHS WORKED - OCTOBER 2005

		Frequency	Percent	Valid Percent	Cumulative Percent
Valid	1 Applicable	2630	67.2	71.8	71.8
	2 Not applicable	1031	26.3	28.2	100.0
	Total	3661	93.5	100.0	
Missing	System	253	6.5		
Total		3914	100.0		

### LD047D D47D MONTHS WORKED - NOVEMBER 2005

		Frequency	Percent	Valid Percent	Cumulative Percent
Valid	1 Applicable	2826	72.2	77.2	77.2
	2 Not applicable	835	21.3	22.8	100.0
	Total	3661	93.5	100.0	
Missing	System	253	6.5		
Total		3914	100.0		

### LD047E D47E MONTHS WORKED - DECEMBER 2005

		Frequency	Percent	Valid Percent	Cumulative Percent
Valid	1 Applicable	2899	74.1	79.2	79.2
	2 Not applicable	762	19.5	20.8	100.0
	Total	3661	93.5	100.0	
Missing	System	253	6.5		
Total		3914	100.0		

### LD047F D47F MONTHS WORKED - JANUARY 2006

		Frequency	Percent	Valid Percent	Cumulative Percent
Valid	1 Applicable	2885	73.7	78.8	78.8
	2 Not applicable	776	19.8	21.2	100.0
	Total	3661	93.5	100.0	
Missing	System	253	6.5		
Total		3914	100.0		

### LD047G D47G MONTHS WORKED - FEBRUARY 2006

		Frequency	Percent	Valid Percent	Cumulative Percent
Valid	1 Applicable	2920	74.6	79.8	79.8
	2 Not applicable	741	18.9	20.2	100.0
	Total	3661	93.5	100.0	
Missing	System	253	6.5		
Total		3914	100.0		

### LD047H D47H MONTHS WORKED - MARCH 2006

		Frequency	Percent	Valid Percent	Cumulative Percent
Valid	1 Applicable	648	16.6	82.0	82.0
	2 Not applicable	142	3.6	18.0	100.0
	Total	790	20.2	100.0	
Missing	System	3124	79.8		
Total		3914	100.0		

### LD047I D47I MONTHS WORKED - APRIL 2006

		Frequency	Percent	Valid Percent	Cumulative Percent
Valid	1 Applicable	2929	74.8	80.0	80.0
	2 Not applicable	732	18.7	20.0	100.0
	Total	3661	93.5	100.0	
Missing	System	253	6.5		
Total		3914	100.0		

### LD047J D47J MONTHS WORKED - MAY 2006

		Frequency	Percent	Valid Percent	Cumulative Percent
Valid	1 Applicable	2931	74.9	80.1	80.1
	2 Not applicable	730	18.7	19.9	100.0
	Total	3661	93.5	100.0	
Missing	System	253	6.5		
Total		3914	100.0		

### LD047K D47K MONTHS WORKED - JUNE 2006

		Frequency	Percent	Valid Percent	Cumulative Percent
Valid	1 Applicable	2950	75.4	80.6	80.6
	2 Not applicable	711	18.2	19.4	100.0
	Total	3661	93.5	100.0	
Missing	System	253	6.5		
Total		3914	100.0		

### LD047L D47L MONTHS WORKED - JULY 2006

		Frequency	Percent	Valid Percent	Cumulative Percent
Valid	1 Applicable	2964	75.7	81.0	81.0
	2 Not applicable	697	17.8	19.0	100.0
	Total	3661	93.5	100.0	
Missing	System	253	6.5		
Total		3914	100.0		

### LD047M D47M MONTHS WORKED - AUGUST 2006

		Frequency	Percent	Valid Percent	Cumulative Percent
Valid	1 Applicable	2972	75.9	81.2	81.2
	2 Not applicable	689	17.6	18.8	100.0
	Total	3661	93.5	100.0	
Missing	System	253	6.5		
Total		3914	100.0		

#### LD047N D47N MONTHS WORKED - SEPTEMBER 2006

		Frequency	Percent	Valid Percent	Cumulative Percent
Valid	1 Applicable	2988	76.3	81.6	81.6
	2 Not applicable	673	17.2	18.4	100.0
	Total	3661	93.5	100.0	
Missing	System	253	6.5		
Total		3914	100.0		

#### LD0470 D470 MONTHS WORKED - OCTOBER 2006

		Frequency	Percent	Valid Percent	Cumulative Percent
Valid	1 Applicable	2975	76.0	81.3	81.3
	2 Not applicable	686	17.5	18.7	100.0
	Total	3661	93.5	100.0	
Missing	System	253	6.5		
Total		3914	100.0		

#### LD047P D47P MONTHS WORKED - NOVEMBER 2006

		Frequency	Percent	Valid Percent	Cumulative Percent
Valid	1 Applicable	962	24.6	26.3	26.3
	2 Not applicable	2699	69.0	73.7	100.0
	Total	3661	93.5	100.0	
Missing	System	253	6.5		
Total		3914	100.0		

#### LD047Q D47Q MONTHS WORKED - DECEMBER 2006

		Frequency	Percent	Valid Percent	Cumulative Percent
Valid	1 Applicable	236	6.0	6.4	6.4
	2 Not applicable	3425	87.5	93.6	100.0
	Total	3661	93.5	100.0	
Missing	System	253	6.5		
Total		3914	100.0		

#### LD047R D47R MONTHS WORKED - JANUARY 2007

		Frequency	Percent	Valid Percent	Cumulative Percent
Valid	1 Applicable	24	.6	.7	.7
	2 Not applicable	3637	92.9	99.3	100.0
	Total	3661	93.5	100.0	
Missing	System	253	6.5		
Total		3914	100.0		

## D48 THERE HAVE BEEN (DISPLAY NUMBER OF WEEKS) WEEKS SINCE YOUR LAST INTERVIEW. IN HOW MANY OF THOSE (SAY NUMBER OF WEEKS) WEEKS WOULD YOU SAY YOU HAVE DONE ANY PAID WORK IN A JOB OR YOUR OWN BUSINESS?

Weeks

#### LD048 D48 NUMBER OF WEEKS WORKED SINCE LAST INTERVIEW

		Frequency	Percent	Valid Percent	Cumulative Percent
Valid	1 to 20 weeks	132	3.4	3.6	3.6
	21 to 40 weeks	330	8.4	9.0	12.6
	41 to 60 weeks	2375	60.7	64.9	77.5
	61 to 80 weeks	82	2.1	2.2	79.7
	99 Do not know	742	19.0	20.3	100.0
	Total	3661	93.5	100.0	
Missing	System	253	6.5		
Total		3914	100.0		

## **SECTION E: JOB HISTORY**

#### PRE E1 IF D4 NOT ANSWERED AND D46=0, GO TO PRE F1 IF D4 NOT ANSWERED AND D46>0, GO TO E1 IF D4=2 AND D46=0, GO TO PRE E24 IF D4=2 AND D46>0, GO TO E2A IF D4=1 GO TO E3

#### E1 NOW I HAVE A FEW QUESTIONS ABOUT YOUR MOST RECENT JOB. IN YOUR MOST RECENT JOB, WHO DID YOU WORK FOR? (RECORD BUSINESS NAME OF EMPLOYER IF SELF EMPLOYED, RECORD BUSINESS NAME, OR NAME OF RESPONDENT)

#### NOW GO TO E2B

#### E2A NOW I HAVE A FEW QUESTIONS ABOUT YOUR MOST RECENT OTHER JOB WHAT KIND OF WORK DID YOU DO IN THAT JOB?

#### E2B WHAT KIND OF WORK DID YOU DO IN THAT JOB?

#### NOW GO TO E4

#### E3 THINKING ABOUT THE SECOND JOB YOU HAVE NOW, WHAT KIND OF WORK DO YOU DO IN THAT JOB?

#### LE003 E2A/E2B/E3 ASCO CODE

		Frequency	Percent	Valid Percent	Cumulative Percent
Valid	0 Do not know	3	.1	.4	.4
	1100 to 9999 ASCO 4 digit code	803	20.5	99.6	100.0
	Total	806	20.6	100.0	
Missing	System	3108	79.4		
Total		3914	100.0		

E4

# WHAT WAS/IS YOUR EMPLOYER'S MAIN KIND OF BUSINESS? (PROBE FOR DESCRIPTION OF MAIN BUSINESS ACTIVITIES,

e.g. Manufactures men's shirts, Sells electrical appliances, Fast food retailer)

#### LE004 E4 ANZSIC CODE

		Frequency	Percent	Valid Percent	Cumulative Percent
Valid	001 to 969 ANZSIC 3 digit code	787	20.1	99.6	99.6
	999 Unclassifiable/Don't know	3	.1	.4	100.0
	Total	790	20.2	100.0	
Missing	System	3124	79.8		
Total		3914	100.0		

#### E5 HOW MANY HOURS PER WEEK DID/DO YOU USUALLY WORK IN THAT JOB? (IF HOURS VARY ASK AND RECORD HOW MANY HOURS PER WEEK ON AVERAGE)

,	
Record Numeric Response	1 TO 100
Don't Know	999

#### LE005 E5 HOURS WORKED PER WEEK

		Frequency	Percent	Valid Percent	Cumulative Percent
Valid	1 to 10 hours per week	251	6.4	31.8	31.8
	11 to 30 hours per week	248	6.3	31.4	63.2
	31 to 50 hours per week	226	5.8	28.6	91.8
	51 to 70 hours per week	24	.6	3.0	94.8
	71 to 100 hours per week	11	.3	1.4	96.2
	999 Do not know	30	.8	3.8	100.0
	Total	790	20.2	100.0	
Missing	System	3124	79.8		
Total		3914	100.0		

# PRE E5a IF E3 ANSWERED AND E5>D12, GO TO E5a ELSE GO TO E6

#### E5A YOU SAID THAT YOU WORK MORE HOURS IN THIS JOB THAN YOU DO IN YOUR JOB WITH (EMPLOYER FROM SAMPLE), WOULD YOU CONSIDER THIS JOB TO BE YOUR MAIN JOB?

- 1. Definite YES
- 2. Hours really vary between the two jobs
- 3. Definite NO (just more hours at this point)

GO TO E6

#### LE005A E5A RE-DEFINITION OF SECOND JOB AS MAIN JOB

		Frequency	Percent	Valid Percent	Cumulative Percent
Valid	Yes - redefine second 2nd job as main job	71	1.8	84.5	84.5
	No - hours vary between the 2 jobs	3	.1	3.6	88.1
	No - just more hours at this point	10	.3	11.9	100.0
	Total	84	2.1	100.0	
Missing	System	3830	97.9		
Total		3914	100.0		

## E5B WHO DO YOU WORK FOR IN THIS JOB? (RECORD BUSINESS NAME OF EMPLOYER

IF SELF EMPLOYED, RECORD BUSINESS NAME, OR NAME OF RESPONDENT)

#### DID/DO YOU WORK FOR WAGES OR SALARY WITH AN EMPLOYER, **E6** WERE/ARE YOU SELF EMPLOYED IN YOUR OWN BUSINESS, OR **DID/DO YOU WORK IN SOME OTHER WAY?**

- 4. Wages/salary 5.
- Own business
- Other way 6.
- 7. Don't know

#### GO TO E8 GO TO E8 GO TO PRE E9

GO TO E7b GO TO E7b GO TO PRE E9

#### E6 WAGES/SALARY/SELF-EMPLOYED LE006

		Frequency	Percent	Valid Percent	Cumulative Percent
Valid	1 Wages/salary	659	16.8	83.4	83.4
	2 Own business	89	2.3	11.3	94.7
	3 Other way	39	1.0	4.9	99.6
	4 Don't know	3	.1	.4	100.0
	Total	790	20.2	100.0	
Missing	System	3124	79.8		
Total		3914	100.0		

#### E7

#### HOW MUCH WAS/IS YOUR USUAL GROSS WEEKLY PAY FROM THAT JOB - THAT IS, BEFORE TAX OR ANYTHING ELSE WAS TAKEN OUT?

Record Numeric Response	\$1 to 8000
ONLY Hourly rate available	8888
Annual salary	7777
Don't know	9999

#### LE007 **E7 GROSS WEEKLY PAY**

		Frequency	Percent	Valid Percent	Cumulative Percent
Valid	Less than \$500	275	7.0	50.8	50.8
	\$501 to \$1000	127	3.2	23.5	74.3
	\$1001 to \$2000	55	1.4	10.2	84.5
	\$2001 to \$3000	6	.2	1.1	85.6
	\$3001 to \$4000	2	.1	.4	86.0
	\$4001 to \$8000	3	.1	.6	86.5
	9999 Do not know/refused	73	1.9	13.5	100.0
	Total	541	13.8	100.0	
Missing	System	3373	86.2		
Total		3914	100.0		

#### HOW MUCH PER HOUR WAS/IS YOUR PAY - BEFORE TAX OR E7A ANYTHING ELSE WAS TAKEN OUT?

**Record Numeric Response** Don't Know

\$1 to 98 99

#### **E7A HOURLY RATE LE007A**

		Frequency	Percent	Valid Percent	Cumulative Percent
Valid	\$1-\$10.99 per hour	2	.1	2.1	2.1
	\$11-\$20.99 per hour	59	1.5	61.5	63.5
	\$21-\$30.99 per hour	22	.6	22.9	86.5
	\$31-\$40.99 per hour	8	.2	8.3	94.8
	\$41-\$50 per hour	2	.1	2.1	96.9
	Over \$50 Per Hour	2	.1	2.1	99.0
	99 Do not know/Refused	1	.0	1.0	100.0
	Total	96	2.5	100.0	
Missing	System	3818	97.5		
Total		3914	100.0		

#### NOW GO TO PRE E9

# E7B HOW MUCH PER YEAR IS YOUR PAY - BEFORE TAX OR ANYTHING ELSE IS TAKEN OUT?

Record Numeric Response Don't Know \$1 to 200,000 999999

#### LE007B E7B ANNUAL SALARY

		Frequency	Percent	Valid Percent	Cumulative Percent
Valid	\$1-\$29999 per year	2	.1	9.1	9.1
	2 \$30000-\$49999 per year	12	.3	54.5	63.6
	3 \$50000-\$69999 per year	6	.2	27.3	90.9
	4 \$70000-\$89999 per year	1	.0	4.5	95.5
	999999 Do not know	1	.0	4.5	100.0
	Total	22	.6	100.0	
Missing	System	3892	99.4		
Total		3914	100.0		

#### NOW GO TO PRE E9

#### E8 ON AVERAGE, HOW MUCH DID/DO YOU EARN PER WEEK, BEFORE TAX BUT AFTER DEDUCTING BUSINESS EXPENSES?

Record Numeric Response Don't Know \$1 to 8000 9999

#### LE008 E8 WEEKLY BUSINESS EARNINGS

		Frequency	Percent	Valid Percent	Cumulative Percent
Valid	Less than \$500 per week	65	1.7	50.8	50.8
	\$500-\$1000 per week	17	.4	13.3	64.1
	\$1001-\$1500 per week	1	.0	.8	64.8
	\$1501-\$2000 per week	4	.1	3.1	68.0
	More than \$2000 per week	6	.2	4.7	72.7
	9999 Do not know/refused	35	.9	27.3	100.0
	Total	128	3.3	100.0	
Missing	System	3786	96.7		
Total		3914	100.0		

#### PREE9 IF D46=2 OR MORE - GO TO E9 OTHERWISE GO TO PRE E15

#### E9 NOW THINKING OF YOUR NEXT MOST RECENT OTHER JOB, WHAT KIND OF WORK DID YOU DO IN THAT JOB?

#### LE009 E9 ASCO CODE

		Frequency	Percent	Valid Percent	Cumulative Percent
Valid	0 Do not know	2	.1	1.0	1.0
	1100 to 9999 ASCO 4 digit code	195	5.0	99.0	100.0
	Total	197	5.0	100.0	
Missing	System	3717	95.0		
Total		3914	100.0		

#### E10 WHAT WAS YOUR EMPLOYER'S MAIN KIND OF BUSINESS?

#### LE010 E10 ANZSIC CODE

		Frequency	Percent	Valid Percent	Cumulative Percent
Valid	001 to 969 ANZSIC 3 digit code	194	5.0	98.5	98.5
	999	3	.1	1.5	100.0
	Total	197	5.0	100.0	
Missing	System	3717	95.0		
Total		3914	100.0		

# E11 HOW MANY HOURS PER WEEK DID YOU USUALLY WORK IN THAT JOB?

(IF HOURS VARY ASK AND RECORD HOW MANY HOURS PER WEEK ON AVERAGE)

Record Numeric Response1 TO 100Don't Know999

#### LE011 E11 HOURS WORKED PER WEEK

		Frequency	Percent	Valid Percent	Cumulative Percent
Valid	1 to 10 hours per week	54	1.4	27.4	27.4
	11 to 30 hours per week	53	1.4	26.9	54.3
	31 to 50 hours per week	61	1.6	31.0	85.3
	51 to 70 hours per week	5	.1	2.5	87.8
	71 to 100 hours per week	2	.1	1.0	88.8
	999 Do not know	22	.6	11.2	100.0
	Total	197	5.0	100.0	
Missing	System	3717	95.0		
Total		3914	100.0		

#### E12 DID YOU WORK FOR WAGES OR SALARY WITH AN EMPLOYER, WERE YOU SELF EMPLOYED IN YOUR OWN BUSINESS, OR DID YOU WORK IN SOME OTHER WAY?

1.	Wages/salary	
2.	Own business	GO TO E14
3.	Other way	GO TO E14
4.	Don't know	GO TO PRE E15

#### LE012 E12 WAGES/SALARY/SELF-EMPLOYED

		Frequency	Percent	Valid Percent	Cumulative Percent
Valid	1 Wages/salary	172	4.4	87.3	87.3
	2 Own business	15	.4	7.6	94.9
	3 Other way	6	.2	3.0	98.0
	4 Don't know	4	.1	2.0	100.0
	Total	197	5.0	100.0	
Missing	System	3717	95.0		
Total		3914	100.0		

#### E13 HOW MUCH WAS YOUR USUAL GROSS WEEKLY PAY FROM THAT JOB - THAT IS, BEFORE TAX OR ANYTHING ELSE WAS TAKEN OUT?

Record Numeric Response	\$1 to 8000	GO TO PRE E15
ONLY Hourly rate available	8888	GO TO E13a
Only Annual salary available	7777	GO TO E13b
Don't Know	9999	GO TO PRE E15

#### LE013 E13 GROSS WEEKLY PAY

		Frequency	Percent	Valid Percent	Cumulative Percent
Valid	Less than \$500 per week	57	1.5	33.1	33.1
	\$500-\$1000 per week	50	1.3	29.1	62.2
	\$1001-\$1500 per week	7	.2	4.1	66.3
	\$1501-\$2000 per week	2	.1	1.2	67.4
	\$2001-\$3000 per week	3	.1	1.7	69.2
	Only Annual salary available	2	.1	1.2	70.3
	Only Hourly rate available	32	.8	18.6	89.0
	Do not know/refused	19	.5	11.0	100.0
	Total	172	4.4	100.0	
Missing	System	3742	95.6		
Total		3914	100.0		

## E13A HOW MUCH PER HOUR WAS YOUR PAY – BEFORE TAX OR ANYTHING ELSE WAS TAKEN OUT?

ANT I HING ELSE WAS	IAKEN UUI
Record Numeric Response	\$1 to 98
Don't Know	99

**NOW GO TO PRE E15** 

#### LE013A E13A HOURLY RATE

		Frequency	Percent	Valid Percent	Cumulative Percent
Valid	\$11-\$20.99 per hour	26	.7	81.3	81.3
	\$21-\$30.99 per hour	2	.1	6.3	87.5
	\$31-\$40.99 per hour	3	.1	9.4	96.9
	\$41-\$50 per hour	1	.0	3.1	100.0
	Total	32	.8	100.0	
Missing	System	3882	99.2		
Total		3914	100.0		

#### E13B HOW MUCH PER YEAR WAS YOUR PAY - BEFORE TAX OR ANYTHING ELSE IS TAKEN OUT? Record Numeric Response \$1 to 200,000

	Don't Kn	OW	999	9999	
		Frequency	Percent	Valid Percent	Cumulative Percent
Valid	\$42000	1	.0	50.0	50.0
	\$43700	1	.0	50.0	100.0
	Total	2	.1	100.0	
Missing	System	3912	99.9		
Total		3914	100.0		

#### NOW GO TO PRE E15

#### ON AVERAGE, HOW MUCH DID YOU EARN PER WEEK, BEFORE TAX E14 **BUT AFTER DEDUCTING BUSINESS EXPENSES?**

Record Numeric Response Don't Know

\$1 to 8000 9999

#### LE014 **E14 WEEKLY BUSINESS EARNINGS**

		Frequency	Percent	Valid Percent	Cumulative Percent
Valid	Less than \$500 per week	9	.2	42.9	42.9
	\$500-\$1000 per week	2	.1	9.5	52.4
	\$1001-\$1500 per week	2	.1	9.5	61.9
	\$1501-\$2000 per week	1	.0	4.8	66.7
	9999 Do not know/refused	7	.2	33.3	100.0
	Total	21	.5	100.0	
Missing	System	3893	99.5		
Total		3914	100.0		

#### PREE15 IF E1 IS ANSWERED AND E6=1, GO TO E15 **OTHERWISE GO TO PRE F1**

#### E15 THE NEXT QUESTIONS ARE ABOUT ANY JOB TRAINING YOU MAY HAVE DONE WITH [EMPLOYER FROM E1]. THIS DOES NOT INCLUDE FORMAL STUDY FOR APPRENTICESHIPS OR TRAINEESHIPS.

AS PART OF YOUR JOB WITH (EMPLOYER AT E1) DID YOU ATTEND ANY CLASSROOM BASED TRAINING OR LECTURES AT YOUR WORKPLACE?

1. Yes 2.

No

GO TO E17

#### LE015 E15 CLASSROOM-BASED WORKPLACE TRAINING

		Frequency	Percent	Valid Percent	Cumulative Percent
Valid	1 Yes	17	.4	20.5	20.5
	2 No	66	1.7	79.5	100.0
	Total	83	2.1	100.0	
Missing	System	3831	97.9		
Total		3914	100.0		

#### E16 APPROXIMATELY HOW MANY HOURS DID YOU SPEND AT THESE TRAINING CLASSES?

hours

#### LE016 **E16 HOURS OF TRAINING**

		Frequency	Percent	Valid Percent	Cumulative Percent
Valid	1 to 20 hours	12	.3	70.6	70.6
	21 to 40 hours	4	.1	23.5	94.1
	999 Do not know	1	.0	5.9	100.0
	Total	17	.4	100.0	
Missing	System	3897	99.6		
Total		3914	100.0		

## E17 AS PART OF YOUR JOB WITH (EMPLOYER AT E1) DID YOU ATTEND ANY TRAINING CLASSES ANYWHERE ELSE?

1. Yes 2. No

GO TO E19

#### LE017 E17 TRAINING OUTSIDE WORKPLACE

		Frequency	Percent	Valid Percent	Cumulative Percent
Valid	1 Yes	3	.1	3.6	3.6
	2 No	80	2.0	96.4	100.0
	Total	83	2.1	100.0	
Missing	System	3831	97.9		
Total		3914	100.0		

# E18 APPROXIMATELY HOW MANY HOURS DID YOU SPEND AT THESE OTHER TRAINING CLASSES?

hours

#### LE018 E18 HOURS OF TRAINING

		Frequency	Percent	Valid Percent	Cumulative Percent
Valid	1 to 20 hours	2	.1	66.7	66.7
	999 Do not know	1	.0	33.3	100.0
	Total	3	.1	100.0	
Missing	System	3911	99.9		
Total		3914	100.0		

# E19

## APART FROM CLASSES, DID YOU RECEIVE ANY KIND OF JOB TRAINING AT ALL FROM OTHER PEOPLE AT WORK?

1. Yes 2. No

#### LE019 E19 OTHER WORKPLACE JOB TRAINING

		Frequency	Percent	Valid Percent	Cumulative Percent
Valid	1 Yes	33	.8	39.8	39.8
	2 No	50	1.3	60.2	100.0
	Total	83	2.1	100.0	
Missing	System	3831	97.9		
Total		3914	100.0		

#### PRE E20 IF TRAINING RECEIVED – E15=1 OR E17=1 OR E19=1, GO TO E20 OTHERWISE GO TO PRE E24

#### SOMETIMES JOB TRAINING CAN HELP WITH PROMOTION OR E20 FINDING ANOTHER JOB. DID YOUR JOB TRAINING HELP YOU TO GET A PROMOTION, A PAY RISE OR A MORE RESPONSIBLE JOB WITH (EMPLOYER AT E1)? Yes 1. 2.

No

#### LE020 **E20 TRAINING LED TO PROMOTION**

		Frequency	Percent	Valid Percent	Cumulative Percent
Valid	1 Yes	8	.2	19.5	19.5
	2 No	33	.8	80.5	100.0
	Total	41	1.0	100.0	
Missing	System	3873	99.0		
Total		3914	100.0		

#### E21 DO YOU THINK IT COULD HELP YOU GET A MORE RESPONSIBLE KIND OF JOB, DOING THE SAME KIND OF WORK, WITH ANOTHER **EMPLOYER?**

- 1. Yes
- 2. No
- 3. Don't know

#### LE021 **E21 MORE RESPONSIBILITY**

		Frequency	Percent	Valid Percent	Cumulative Percent
Valid	1 Yes	24	.6	58.5	58.5
	2 No	14	.4	34.1	92.7
	3 Don't know	3	.1	7.3	100.0
	Total	41	1.0	100.0	
Missing	System	3873	99.0		
Total		3914	100.0		

#### E22 DO YOU THINK IT COULD HELP YOU GET A DIFFERENT KIND OF

JOB?

- Yes 1.
- 2. No
- Don't know 3.

#### LE022 **E22 MORE EMPLOYABLE**

		Frequency	Percent	Valid Percent	Cumulative Percent
Valid	1 Yes	22	.6	53.7	53.7
	2 No	15	.4	36.6	90.2
	3 Don't know	4	.1	9.8	100.0
	Total	41	1.0	100.0	
Missing	System	3873	99.0		
Total		3914	100.0		

#### E23 IN YOUR JOB WITH (EMPLOYER AT E1), DO YOU THINK YOU HAD TOO MUCH JOB TRAINING, TOO LITTLE, OR ABOUT THE RIGHT AMOUNT FOR THE WORK YOU DID?

- 1. Too much
- 2. Too little
- 3. About right

#### LE023 E23 SUITABLE AMOUNT OF TRAINING

		Frequency	Percent	Valid Percent	Cumulative Percent
Valid	2 Too little	8	.2	19.5	19.5
	3 About right	33	.8	80.5	100.0
	Total	41	1.0	100.0	
Missing	System	3873	99.0		
Total		3914	100.0		

<b>PRE E24</b>	IF C101 IS NOT 8-12, GO TO PRE F1
	IFD4 NOT ANSWERED, GO TO PRE F1
	IF CA21 NOT ANSWERED , GO TO PRE F1
	IF D12<30, AND E5<30, GO TO PREF1
	IF D10, D11 OR D12=>30, CONTINUE USING EMPLOYER FROM
	D12/D26
	IF E5=>30 AND E5A=1,2, CONTINUE USING EMPLOYER FROM
	E5B
	ELSE GO TO PRE E1

E24 I'M GOING TO ASK YOU WHETHR YOU NEED CERTAIN SKILLS IN YOUR JOB (EMPLOYER FROM D12/D26/E5B). PLEASE TELL ME WHETHER YOU THINK EACH OF THE FOLLOWING ARE VERY IMPORTANT, IMPORTANT, OR NOT IMPORTANT OR NOT IMPORTANT FOR THAT JOB

- a Communication, including oral and written communication
- b Being able to work in a team
- c Problem-solving
- d Initiative and creativity
- e Planning and organisation
- f Self-management, being able to monitor your own performance and development
- g Learning skills, how to apply things you have learnt and continuing to learn
- h Using technology, such as IT and other technology used in you workplace
  - 1 Very important
  - 2 Important
  - 3 Not important
  - 4 Can't say/Don't know

#### LE024A E24A IMPORTANCE OF JOB SKILLS - COMMUNICATION

		Frequency	Percent	Valid Percent	Cumulative Percent
Valid	1 Very important	135	3.4	88.8	88.8
	2 Important	15	.4	9.9	98.7
	3 Not important	1	.0	.7	99.3
	4 Don't know	1	.0	.7	100.0
	Total	152	3.9	100.0	
Missing	System	3762	96.1		

Total

100.0

\_

\_

\_

## LE024B E24B IMPORTANCE OF JOB SKILLS - TEAMWORK

3914

		Frequency	Percent	Valid Percent	Cumulative Percent
Valid	1 Very important	112	2.9	73.7	73.7
	2 Important	34	.9	22.4	96.1
	3 Not important	5	.1	3.3	99.3
	4 Don't know	1	.0	.7	100.0
	Total	152	3.9	100.0	
Missing	System	3762	96.1		
Total		3914	100.0		

#### LE024C E24C IMPORTANCE OF JOB SKILLS – PROBLEM-SOLVING

		Frequency	Percent	Valid Percent	Cumulative Percent
Valid	1 Very important	109	2.8	71.7	71.7
	2 Important	36	.9	23.7	95.4
	3 Not important	6	.2	3.9	99.3
	4 Don't know	1	.0	.7	100.0
	Total	152	3.9	100.0	
Missing	System	3762	96.1		
Total		3914	100.0		

## LE024D E24D IMPORTANCE OF JOB SKILLS – INITIATIVE AND CREATIVITY

		Frequency	Percent	Valid Percent	Cumulative Percent
Valid	1 Very important	84	2.1	55.3	55.3
	2 Important	51	1.3	33.6	88.8
	3 Not important	16	.4	10.5	99.3
	4 Don't know	1	.0	.7	100.0
	Total	152	3.9	100.0	
Missing	System	3762	96.1		
Total		3914	100.0		

## LE024E E24E IMPORTANCE OF JOB SKILLS – PLANNING AND ORGANISATION

		Frequency	Percent	Valid Percent	Cumulative Percent
Valid	1 Very important	118	3.0	77.6	77.6
	2 Important	28	.7	18.4	96.1
	3 Not important	5	.1	3.3	99.3
	4 Don't know	1	.0	.7	100.0
	Total	152	3.9	100.0	
Missing	System	3762	96.1		
Total		3914	100.0		

LE024F E24F IMPORTANCE OF JOB SKILLS – SELF-MANAGEMEI
---

		Frequency	Percent	Valid Percent	Cumulative Percent
Valid	1 Very important	112	2.9	73.7	73.7
	2 Important	30	.8	19.7	93.4
	3 Not important	9	.2	5.9	99.3
	4 Don't know	1	.0	.7	100.0
	Total	152	3.9	100.0	
Missing	System	3762	96.1		
Total		3914	100.0		

#### LE024G E24G IMPORTANCE OF JOB SKILLS – LEARNING SKILLS

		Frequency	Percent	Valid Percent	Cumulative Percent
Valid	1 Very important	103	2.6	67.8	67.8
	2 Important	40	1.0	26.3	94.1
	3 Not important	8	.2	5.3	99.3
	4 Don't know	1	.0	.7	100.0
	Total	152	3.9	100.0	
Missing	System	3762	96.1		
Total		3914	100.0		

#### LE024H E24H IMPORTANCE OF JOB SKILLS – USING TECHNOLOGY

\_

		Frequency	Percent	Valid Percent	Cumulative Percent
Valid	1 Very important	80	2.0	52.6	52.6
	2 Important	57	1.5	37.5	90.1
	3 Not important	12	.3	7.9	98.0
	4 Don't know	3	.1	2.0	100.0
	Total	152	3.9	100.0	
Missing	System	3762	96.1		
Total		3914	100.0		

# E25 FOR ANY SKILL AREAS THAT WERE VERY IMPORTANT OR IMPORTANT

#### E25 HOW WELL DO YOU THINK YOUR UNIVERSITY STUDIES PREPARED YOU FOR THE (E24) SKILLS YOU NEED IN YOUR CURRENT JOB. WOULD YOU SAY VERY WELL, WELL, POORLY OR NOT AT ALL?

- a Communication skills
- b Teamwork skills
- c Problem-solving skills
- d Initiative and creativity skills
- e Planning and organising skills
- f Self-management skills
- g Learning skills
- h Technology skills
  - 1. Very well
  - 2. Well
  - 3. Poorly
  - 4. Not at all
  - 5. Can't say/Don't know

#### LE025A E25(A) NEEDS MET BY UNIVERSITY STUDIES – COMMUNICATIONS

		Frequency	Percent	Valid Percent	Cumulative Percent
Valid	Very well	47	1.2	31.3	31.3
	Well	77	2.0	51.3	82.7
	Poorly	17	.4	11.3	94.0
	Not at all	9	.2	6.0	100.0
	Total	150	3.8	100.0	
Missing	System	3764	96.2		
Total		3914	100.0		

#### LE025B E25(B) NEEDS MET BY UNIVERSITY STUDIES – TEAMWORK

		Frequency	Percent	Valid Percent	Cumulative Percent
Valid	Very well	38	1.0	26.0	26.0
	Well	76	1.9	52.1	78.1
	Poorly	23	.6	15.8	93.8
	Not at all	9	.2	6.2	100.0
	Total	146	3.7	100.0	
Missing	System	3768	96.3		
Total		3914	100.0		

#### LE025C E25(C) NEEDS MET BY UNIVERSITY STUDIES - PROBLEM SOLVING

		Frequency	Percent	Valid Percent	Cumulative Percent
Valid	Very well	55	1.4	37.9	37.9
	Well	68	1.7	46.9	84.8
	Poorly	16	.4	11.0	95.9
	Not at all	6	.2	4.1	100.0
	Total	145	3.7	100.0	
Missing	System	3769	96.3		
Total		3914	100.0		

	•=					
		Frequency	Percent	Valid Percent	Cumulative Percent	
Valid	Very well	35	.9	25.9	25.9	
	Well	72	1.8	53.3	79.3	
	Poorly	23	.6	17.0	96.3	
	Not at all	5	.1	3.7	100.0	
	Total	135	3.4	100.0		
Missing	System	3779	96.6			
Total		3914	100.0			

#### LE025D E25(D) NEEDS MET BY UNIVERSITY STUDIES - INITIATIVE AND CRÈATIVITY

#### LE025E E25(E) NEEDS MET BY UNIVERSITY STUDIES - PLANNING AND ORGANISATION

		Frequency	Percent	Valid Percent	Cumulative Percent
Valid	Very well	41	1.0	28.1	28.1
	Well	80	2.0	54.8	82.9
	Poorly	19	.5	13.0	95.9
	Not at all	6	.2	4.1	100.0
	Total	146	3.7	100.0	
Missing	System	3768	96.3		
Total		3914	100.0		

#### LE025F E25(F) NEEDS MET BY UNIVERSITY STUDIES - SELF-MANAGEMENT

		Frequency	Percent	Valid Percent	Cumulative Percent
Valid	Very well	49	1.3	34.5	34.5
	Well	73	1.9	51.4	85.9
	Poorly	15	.4	10.6	96.5
	Not at all	5	.1	3.5	100.0
	Total	142	3.6	100.0	
Missing	System	3772	96.4		
Total		3914	100.0		

#### LE025G E25(G) NEEDS MET BY UNIVERSITY STUDIES - LEARNING

		Frequency	Percent	Valid Percent	Cumulative Percent
Valid	Very well	63	1.6	44.1	44.1
	Well	66	1.7	46.2	90.2
	Poorly	10	.3	7.0	97.2
	Not at all	4	.1	2.8	100.0
	Total	143	3.7	100.0	
Missing	System	3771	96.3		
Total		3914	100.0		

# LE025H E25(H) NEEDS MET BY UNIVERSITY STUDIES - USING TECHNOLOGY

		Frequency	Percent	Valid Percent	Cumulative Percent
Valid	Very well	39	1.0	28.5	28.5
	Well	65	1.7	47.4	75.9
	Poorly	26	.7	19.0	94.9
	Not at all	6	.2	4.4	99.3
	Don't know	1	.0	.7	100.0
	Total	137	3.5	100.0	
Missing	System	3777	96.5		
Total		3914	100.0		

#### SECTION F: JOB SEARCH ACTIVITY

## PRE F1 IF D4 = 1 OR 2, GO TO F7 ELSE CONTINUE



2. No

GO TO F7

LF001 F1 LOOKING FOR WORK IN LAST 4 WEEKS

		Frequency	Percent	Valid Percent	Cumulative Percent
Valid	1 Yes	88	2.2	25.4	25.4
	2 No	258	6.6	74.6	100.0
	Total	346	8.8	100.0	
Missing	System	3568	91.2		
Total		3914	100.0		

#### HAVE YOU BEEN LOOKING FOR FULL TIME WORK, OR ONLY PART TIME WORK? (IF LOOKING FOR BOTH FULL AND PART TIME JOB, CODE AS FULL TIME)

1. Full time

F2

#### GO TO F4

2. Only part time

#### LF002 F2 LOOKING FOR FULL-TIME OR PART-TIME WORK

		Frequency	Percent	Valid Percent	Cumulative Percent
Valid	1 Full-time	63	1.6	71.6	71.6
	2 Only part-time	25	.6	28.4	100.0
	Total	88	2.2	100.0	
Missing	System	3826	97.8		
Total		3914	100.0		

#### F3 IF YOU COULD, WOULD YOU PREFER TO HAVE A FULL TIME JOB?

1. Yes

2. No

#### LF003 F3 PREFER FULL-TIME WORK

		Frequency	Percent	Valid Percent	Cumulative Percent
Valid	1 Yes	4	.1	16.0	16.0
	2 No	21	.5	84.0	100.0
	Total	25	.6	100.0	
Missing	System	3889	99.4		
Total		3914	100.0		

#### F4 I AM GOING TO READ A LIST OF THINGS THAT PEOPLE DO WHEN LOOKING FOR A JOB. AS I READ EACH OF THEM PLEASE TELL ME WHICH. IF ANY. YOU HAVE DONE IN THE LAST FOUR WEEKS.

WHIC	, IF ANT, TOU HAVE DONE IN THE LAST FOUR	K WEENS.	
1.	Been Registered with Centrelink as a jobseeker	Yes	No
2.	Checked Centrelink touch screens	Yes	No
3.	Checked or registered with a Job Network member	Yes	No
4.	Checked with another employment agency	Yes	No
5.	Looked at job advertisements in newspapers or		
	on the internet	Yes	No
6.	Answered job advertisements in newspapers or		
	on the internet	Yes	No
7.	Contacted friends or relatives about a job	Yes	No
8.	Written, phoned or approached an employer about a job	Yes	No
9.	Checked factory noticeboards	Yes	No
10.	Posted your resume on the net or checked for replies	Yes	No
11.	Asked school or another organisation for advice	Yes	No
12.	Other (SPECIFY)		

#### LF004A F4(1) BEEN REGISTERED WITH CENTRELINK AS A JOB-SEEKER

		Frequency	Percent	Valid Percent	Cumulative Percent
Valid	1 Yes	30	.8	34.1	34.1
	2 No	58	1.5	65.9	100.0
	Total	88	2.2	100.0	
Missing	System	3826	97.8		
Total		3914	100.0		

#### LF004B F4(2) CHECKED CENTRELINK TOUCHSCREENS

		Frequency	Percent	Valid Percent	Cumulative Percent
Valid	1 Yes	22	.6	25.0	25.0
	2 No	66	1.7	75.0	100.0
	Total	88	2.2	100.0	
Missing	System	3826	97.8		
Total		3914	100.0		

#### LF004C F4(3) CHECKED OR REGISTERED WITH A JOB NETWORK

		Frequency	Percent	Valid Percent	Cumulative Percent
Valid	1 Yes	29	.7	33.0	33.0
	2 No	59	1.5	67.0	100.0
	Total	88	2.2	100.0	
Missing	System	3826	97.8		
Total		3914	100.0		

#### LF004D F4(4) CHECKED WITH ANOTHER EMPLOYMENT AGENCY

		Frequency	Percent	Valid Percent	Cumulative Percent
Valid	1 Yes	36	.9	40.9	40.9
	2 No	52	1.3	59.1	100.0
	Total	88	2.2	100.0	
Missing	System	3826	97.8		
Total		3914	100.0		

\_

#### LF004E F4(5) LOOKED AT JOB ADVERTISEMENTS IN NEWSPAPER

		Frequency	Percent	Valid Percent	Cumulative Percent
Valid	1 Yes	36	.9	40.9	40.9
	2 No	52	1.3	59.1	100.0
	Total	88	2.2	100.0	
Missing	System	3826	97.8		
Total		3914	100.0		

# LF004F F4(6) ANSWERED JOB ADVERTISEMENTS IN NEWSPAPER OR ON INTERNET

\_

		Frequency	Percent	Valid Percent	Cumulative Percent
Valid	1 Yes	78	2.0	88.6	88.6
	2 No	10	.3	11.4	100.0
	Total	88	2.2	100.0	
Missing	System	3826	97.8		
Total		3914	100.0		

#### LF004G F4(7) CONTACTED FRIENDS OR RELATIVES ABOUT A JOB

		Frequency	Percent	Valid Percent	Cumulative Percent
Valid	1 Yes	47	1.2	53.4	53.4
	2 No	41	1.0	46.6	100.0
	Total	88	2.2	100.0	
Missing	System	3826	97.8		
Total		3914	100.0		

#### LF004H F4(8) WRITTEN / PHONED / APPROACHED EMPLOYER

		Frequency	Percent	Valid Percent	Cumulative Percent
Valid	1 Yes	54	1.4	61.4	61.4
	2 No	34	.9	38.6	100.0
	Total	88	2.2	100.0	
Missing	System	3826	97.8		
Total		3914	100.0		

#### LF004I F4(9) CHECKED WORKPLACE NOTICEBOARDS

		Frequency	Percent	Valid Percent	Cumulative Percent
Valid	1 Yes	24	.6	27.3	27.3
	2 No	64	1.6	72.7	100.0
	Total	88	2.2	100.0	
Missing	System	3826	97.8		
Total		3914	100.0		

### LF004J F4(10) POSTED RESUME ON THE NET OR CHECKED FOR REPLIES

		Frequency	Percent	Valid Percent	Cumulative Percent
Valid	1 Yes	35	.9	39.8	39.8
	2 No	53	1.4	60.2	100.0
	Total	88	2.2	100.0	
Missing	System	3826	97.8		
Total		3914	100.0		

#### LF004K F4(11) ASKED SCHOOL OR ANOTHER ORGANISATION FOR ADVICE

		Frequency	Percent	Valid Percent	Cumulative Percent
Valid	1 Yes	11	.3	12.5	12.5
	2 No	77	2.0	87.5	100.0
	Total	88	2.2	100.0	
Missing	System	3826	97.8		
Total		3914	100.0		

### LF004L F4(12) ANY OTHER JOB SEARCH ACTIVITY

		Frequency	Percent	Valid Percent	Cumulative Percent
Valid	1 Yes	20	.5	22.7	22.7
	2 No	68	1.7	77.3	100.0
	Total	88	2.2	100.0	
Missing	System	3826	97.8		
Total		3914	100.0		

HA\ PLE PRC	I GOING TO READ OUT SOME PROBLEMS THA /E WHEN LOOKING FOR WORK. AS I READ EA ASE TELL ME WHETHER YOU HAVE OR HAVE DBLEM /E YOU PERSONALLY HAD TROUBLE FINDING	CH OF TH NOT HA	HEM D THAT
1.	Because of a health problem or some disability	Yes	No
2.	Because employers think you are too young	Yes	No
3.	Because of problems with childcare	Yes	No
4.	Because you don't have suitable transport	Yes	No
5.	Because you don't have enough or the right kind of		
	education or training	Yes	No
6.	Because you don't have enough work experience	Yes	No
7.	Because there aren't enough jobs available	Yes	No
8.	Because of being (male/female)	Yes	No
9.	Because of your racial or ethnic background	Yes	No
10.	Because you need better reading and writing skills	Yes	No
11.	Because you don't have good interview skills	Yes	No
12.	Because of a lack of skills in writing job applications	Yes	No
13.	Because you lack confidence	Yes	No
14.	Because you are not good with numbers	Yes	No

## LF005A F5(1) HEALTH PROBLEM OR SOME DISABILITY

		Frequency	Percent	Valid Percent	Cumulative Percent
Valid	1 Yes	14	.4	15.9	15.9
	2 No	74	1.9	84.1	100.0
	Total	88	2.2	100.0	
Missing	System	3826	97.8		
Total		3914	100.0		

## LF005B F5(2) EMPLOYERS THINK YOU ARE TOO YOUNG

		Frequency	Percent	Valid Percent	Cumulative Percent
Valid	1 Yes	8	.2	9.1	9.1
	2 No	80	2.0	90.9	100.0
	Total	88	2.2	100.0	
Missing	System	3826	97.8		
Total		3914	100.0		

# LF005C F5(3) PROBLEMS WITH CHILDCARE

		Frequency	Percent	Valid Percent	Cumulative Percent
Valid	1 Yes	10	.3	11.4	11.4
	2 No	78	2.0	88.6	100.0
	Total	88	2.2	100.0	
Missing	System	3826	97.8		
Total		3914	100.0		

#### LF005D F5(4) YOU DON'T HAVE SUITABLE TRANSPORT

		Frequency	Percent	Valid Percent	Cumulative Percent
Valid	1 Yes	12	.3	13.6	13.6
	2 No	76	1.9	86.4	100.0
	Total	88	2.2	100.0	
Missing	System	3826	97.8		
Total		3914	100.0		

## LF005E F5(5) NOT ENOUGH OR THE RIGHT KIND OF EDUCATION

		Frequency	Percent	Valid Percent	Cumulative Percent
Valid	1 Yes	24	.6	27.3	27.3
	2 No	64	1.6	72.7	100.0
	Total	88	2.2	100.0	
Missing	System	3826	97.8		
Total		3914	100.0		

#### LF005F F5(6) YOU DON'T HAVE ENOUGH WORK EXPERIENCE

		Frequency	Percent	Valid Percent	Cumulative Percent
Valid	1 Yes	30	.8	34.1	34.1
	2 No	58	1.5	65.9	100.0
	Total	88	2.2	100.0	
Missing	System	3826	97.8		
Total		3914	100.0		

## LF005G F5(7) THERE AREN'T ENOUGH JOBS AVAILABLE

		Frequency	Percent	Valid Percent	Cumulative Percent
Valid	1 Yes	27	.7	30.7	30.7
	2 No	61	1.6	69.3	100.0
	Total	88	2.2	100.0	
Missing	System	3826	97.8		
Total		3914	100.0		

#### LF005H F5(8) BEING (MALE/FEMALE)

		Frequency	Percent	Valid Percent	Cumulative Percent
Valid	1 Yes	5	.1	5.7	5.7
	2 No	83	2.1	94.3	100.0
	Total	88	2.2	100.0	
Missing	System	3826	97.8		
Total		3914	100.0		

#### LF005I F5(9) YOUR RACIAL OR ETHNIC BACKGROUND

		Frequency	Percent	Valid Percent	Cumulative Percent
Valid	1 Yes	1	.0	1.1	1.1
	2 No	87	2.2	98.9	100.0
	Total	88	2.2	100.0	
Missing	System	3826	97.8		
Total		3914	100.0		

## LF005J F5(10) YOU NEED BETTER READING AND WRITING SKILLS

		Frequency	Percent	Valid Percent	Cumulative Percent
Valid	1 Yes	2	.1	2.3	2.3
	2 No	86	2.2	97.7	100.0
	Total	88	2.2	100.0	
Missing	System	3826	97.8		
Total		3914	100.0		

#### LF005K F5(11) YOU DON'T HAVE GOOD INTERVIEW SKILLS

		Frequency	Percent	Valid Percent	Cumulative Percent
Valid	1 Yes	9	.2	10.2	10.2
	2 No	79	2.0	89.8	100.0
	Total	88	2.2	100.0	
Missing	System	3826	97.8		
Total		3914	100.0		

## LF005L F5(12) A LACK OF SKILLS IN WRITING

		Frequency	Percent	Valid Percent	Cumulative Percent
Valid	1 Yes	14	.4	15.9	15.9
	2 No	74	1.9	84.1	100.0
	Total	88	2.2	100.0	
Missing	System	3826	97.8		
Total		3914	100.0		

#### LF005M F5(13) YOU LACK CONFIDENCE

		Frequency	Percent	Valid Percent	Cumulative Percent
Valid	1 Yes	22	.6	25.0	25.0
	2 No	66	1.7	75.0	100.0
	Total	88	2.2	100.0	
Missing	System	3826	97.8		
Total		3914	100.0		

#### LF005N F5(14) YOU ARE NOT GOOD WITH NUMBERS

		Frequency	Percent	Valid Percent	Cumulative Percent
Valid	1 Yes	5	.1	5.7	5.7
	2 No	83	2.1	94.3	100.0
	Total	88	2.2	100.0	
Missing	System	3826	97.8		
Total		3914	100.0		

# F6 IF YOU'D FOUND A JOB, COULD YOU HAVE STARTED WORK LAST WEEK?

1. Yes

2. No

#### LF006 F6 AVAILABLE FOR WORK LAST WEEK

		Frequency	Percent	Valid Percent	Cumulative Percent
Valid	1 Yes	60	1.5	68.2	68.2
	2 No	28	.7	31.8	100.0
	Total	88	2.2	100.0	
Missing	System	3826	97.8		
Total		3914	100.0		

## NOW GO TO F8

F7

## SINCE YOUR LAST INTERVIEW, WHICH WAS ON (DATE OF INTERVIEW) HAS THERE BEEN ANY TIME WHEN YOU WERE NOT WORKING BUT LOOKING FOR WORK?

1. Yes 2. No

GO TO PRE G1

#### LF007 F7 LOOKED FOR WORK SINCE LAST INTERVIEW

		Frequency	Percent	Valid Percent	Cumulative Percent
Valid	1 Yes	324	8.3	8.5	8.5
	2 No	3502	89.5	91.5	100.0
	Total	3826	97.8	100.0	
Missing	System	88	2.2		
Total		3914	100.0		

#### DURING WHICH MONTHS SINCE YOUR LAST INTERVIEW HAVE YOU **F8 BEEN NOT WORKING BUT LOOKING FOR WORK?** (CODE ALL MONTHS DURING WHICH RESPONDENT WAS **UNEMPLOYED**)

- July 2005 1.
- 2. August 2005
- 3. September 2005
- October 2005 4.
- 5. November 2005
- 6. December 2005
- January 2006 7.
- February 2006 8.
- March 2006 9.
- April 2006 10.
- May 2006 11.
- June 2006 12.
- July 2006 13.
- 14.
- August 2006 15. September 2006
- 16. During every month up to the present month

#### LF008A F8(1) MONTHS LOOKED FOR WORK - AUGUST 2005

		Frequency	Percent	Valid Percent	Cumulative Percent
Valid	1 Applicable	18	.5	4.4	4.4
	2 Not applicable	394	10.1	95.6	100.0
	Total	412	10.5	100.0	
Missing	System	3502	89.5		
Total		3914	100.0		

#### LF008B F8(2) MONTHS LOOKED FOR WORK - SEPTEMBER 2005

		Frequency	Percent	Valid Percent	Cumulative Percent
Valid	1 Applicable	20	.5	4.9	4.9
	2 Not applicable	392	10.0	95.1	100.0
	Total	412	10.5	100.0	
Missing	System	3502	89.5		
Total		3914	100.0		

#### LF008C F8(3) MONTHS LOOKED FOR WORK - OCTOBER 2005

		Frequency	Percent	Valid Percent	Cumulative Percent
Valid	1 Applicable	35	.9	8.5	8.5
	2 Not applicable	377	9.6	91.5	100.0
	Total	412	10.5	100.0	
Missing	System	3502	89.5		
Total		3914	100.0		

#### LF008D F8(4) MONTHS LOOKED FOR WORK - NOVEMBER 2005

		Frequency	Percent	Valid Percent	Cumulative Percent
Valid	1 Applicable	52	1.3	12.6	12.6
	2 Not applicable	360	9.2	87.4	100.0
	Total	412	10.5	100.0	
Missing	System	3502	89.5		
Total		3914	100.0		

#### LF008E F8(5) MONTHS LOOKED FOR WORK - DECEMBER 2005

		Frequency	Percent	Valid Percent	Cumulative Percent
Valid	1 Applicable	88	2.2	21.4	21.4
	2 Not applicable	324	8.3	78.6	100.0
	Total	412	10.5	100.0	
Missing	System	3502	89.5		
Total		3914	100.0		

#### LF008F F8(6) MONTHS LOOKED FOR WORK - JANUARY 2006

		Frequency	Percent	Valid Percent	Cumulative Percent
Valid	1 Applicable	115	2.9	27.9	27.9
	2 Not applicable	297	7.6	72.1	100.0
	Total	412	10.5	100.0	
Missing	System	3502	89.5		
Total		3914	100.0		

#### LF008G F8(7) MONTHS LOOKED FOR WORK - FEBRUARY 2006

		Frequency	Percent	Valid Percent	Cumulative Percent
Valid	1 Applicable	108	2.8	26.2	26.2
	2 Not applicable	304	7.8	73.8	100.0
	Total	412	10.5	100.0	
Missing	System	3502	89.5		
Total		3914	100.0		

#### LF008H F8(8) MONTHS LOOKED FOR WORK - MARCH 2006

		Frequency	Percent	Valid Percent	Cumulative Percent
Valid	1 Applicable	100	2.6	24.3	24.3
	2 Not applicable	312	8.0	75.7	100.0
	Total	412	10.5	100.0	
Missing	System	3502	89.5		
Total		3914	100.0		

#### LF008I F8(9) MONTHS LOOKED FOR WORK - APRIL 2006

		Frequency	Percent	Valid Percent	Cumulative Percent
Valid	1 Applicable	108	2.8	26.2	26.2
	2 Not applicable	304	7.8	73.8	100.0
	Total	412	10.5	100.0	
Missing	System	3502	89.5		
Total		3914	100.0		

#### LF008J F8(10) MONTHS LOOKED FOR WORK - MAY 2006

		Frequency	Percent	Valid Percent	Cumulative Percent
Valid	1 Applicable	105	2.7	25.5	25.5
	2 Not applicable	307	7.8	74.5	100.0
	Total	412	10.5	100.0	
Missing	System	3502	89.5		
Total		3914	100.0		

#### LF008K F8(11) MONTHS LOOKED FOR WORK - JUNE 2006

		Frequency	Percent	Valid Percent	Cumulative Percent
Valid	1 Applicable	82	2.1	19.9	19.9
	2 Not applicable	330	8.4	80.1	100.0
	Total	412	10.5	100.0	
Missing	System	3502	89.5		
Total		3914	100.0		

#### LF008L F8(12) MONTHS LOOKED FOR WORK - JULY 2006

		Frequency	Percent	Valid Percent	Cumulative Percent
Valid	1 Applicable	88	2.2	21.4	21.4
	2 Not applicable	324	8.3	78.6	100.0
	Total	412	10.5	100.0	
Missing	System	3502	89.5		
Total		3914	100.0		

## LF008M F8(13) MONTHS LOOKED FOR WORK - AUGUST 2006

		Frequency	Percent	Valid Percent	Cumulative Percent
Valid	1 Applicable	91	2.3	22.1	22.1
	2 Not applicable	321	8.2	77.9	100.0
	Total	412	10.5	100.0	
Missing	System	3502	89.5		
Total		3914	100.0		

#### LF008N F8(14) MONTHS LOOKED FOR WORK - SEPTEMBER 2006

		Frequency	Percent	Valid Percent	Cumulative Percent
Valid	1 Applicable	91	2.3	22.1	22.1
	2 Not applicable	321	8.2	77.9	100.0
	Total	412	10.5	100.0	
Missing	System	3502	89.5		
Total		3914	100.0		

#### LF0080 F8(15) MONTHS LOOKED FOR WORK - OCTOBER 2006

		Frequency	Percent	Valid Percent	Cumulative Percent
Valid	1 Applicable	89	2.3	21.6	21.6
	2 Not applicable	323	8.3	78.4	100.0
	Total	412	10.5	100.0	
Missing	System	3502	89.5		
Total		3914	100.0		

#### LF008P F8(16) MONTHS LOOKED FOR WORK - NOVEMBER 2006

		Frequency	Percent	Valid Percent	Cumulative Percent
Valid	1 Applicable	37	.9	9.0	9.0
	2 Not applicable	375	9.6	91.0	100.0
	Total	412	10.5	100.0	
Missing	System	3502	89.5		
Total		3914	100.0		

#### LF008Q F8(17) MONTHS LOOKED FOR WORK - DECEMBER 2006

		Frequency	Percent	Valid Percent	Cumulative Percent
Valid	1 Applicable	4	.1	1.0	1.0
	2 Not applicable	408	10.4	99.0	100.0
	Total	412	10.5	100.0	
Missing	System	3502	89.5		
Total		3914	100.0		

#### LF008R F8(18) MONTHS LOOKED FOR WORK - JANUARY 2007

		Frequency	Percent	Valid Percent	Cumulative Percent
Valid	2 Not applicable	412	10.5	100.0	100.0
Missing	System	3502	89.5		
Total		3914	100.0		

## F9 SINCE YOUR LAST INTERVIEW, THERE HAVE BEEN (DISPLAY NUMBER OF WEEKS) WEEKS. IN HOW MANY OF THOSE (SAY NUMBER OF WEEKS) WOULD YOU SAY YOU HAVE BEEN NOT WORKING BUT LOOKING FOR WORK?

\_\_\_ Weeks

#### LF009 F9 NUMBER OF WEEKS LOOKED FOR WORK SINCE LAST INTERVIEW

		Frequency	Percent	Valid Percent	Cumulative Percent
Valid	1 to 20 weeks	356	9.1	86.4	86.4
	21 to 40 weeks	26	.7	6.3	92.7
	41 to 60 weeks	15	.4	3.6	96.4
	61 to 80 weeks	1	.0	.2	96.6
	99 Do not know	14	.4	3.4	100.0
	Total	412	10.5	100.0	
Missing	System	3502	89.5		
Total		3914	100.0		

NOW GO TO PRE G1

## SECTION G: NOT IN THE LABOUR FORCE

# THIS SECTION IS ANSWERED BY THOSE WHO ARE NOT WORKING, NOT LOOKING FOR WORK, NOT IN FULL TIME STUDY OR AT SCHOOL

PREG1 IF APPRENTICE/TRAINEE OR IN FULL TIME STUDY CB1=1, OR CD7=1, OR CD8=1, OR C82=1,2, OR C83=1, OR C92=1 OR IF AT SCHOOL (A1=1), OR HAS A JOB (D4=1/2) OR IS LOOKING FOR WORK (F1=1) GO TO H1

#### G1 WHAT WOULD YOU SAY IS YOUR PRESENT MAIN ACTIVITY?

- 1. Study/training
- 2. Home duties/looking after children
- 3. Travel or holiday
- 4. Ill/unable to work
- 5. Other (SPECIFY\_\_\_\_\_)

## LG001 G1 MAIN ACTIVITY

		Frequency	Percent	Valid Percent	Cumulative Percent
Valid	1 Study/training	8	.2	4.4	4.4
	2 Home duties/looking after children	124	3.2	68.1	72.5
	3 Travel or holiday	12	.3	6.6	79.1
	4 III/unable to work	17	.4	9.3	88.5
	5 Other	21	.5	11.5	100.0
	Total	182	4.6	100.0	
Missing	System	3732	95.4		
Total		3914	100.0		

#### G2 HOW LIKELY IS IT THAT YOU WILL BEGIN FULL TIME STUDY IN THE NEXT FIVE YEARS? IS IT VERY LIKELY, SOMEWHAT LIKELY, NOT VERY LIKELY OR NOT AT ALL LIKELY?

- 1. Very likely
- 2. Somewhat likely
- 3. Not very likely
- 4. Not at all likely
- 5. DON'T KNOW

### LG002 G2 LIKELIHOOD OF FULL TIME STUDY IN NEXT 5 YEARS

		Frequency	Percent	Valid Percent	Cumulative Percent
Valid	1 Very likely	34	.9	18.7	18.7
	2 Somewhat likely	44	1.1	24.2	42.9
	3 Not very likely	56	1.4	30.8	73.6
	4 Not at all likely	43	1.1	23.6	97.3
	5 Don't know	5	.1	2.7	100.0
	Total	182	4.6	100.0	
Missing	System	3732	95.4		
Total		3914	100.0		

#### PRE G3 IF G2 = 1 OR 2, CONTINUE ELSE GO TO G4

#### G3 HOW SOON DO YOU THINK YOU WILL DO THIS? IS IT ... (READ OUT)?

- 1. Within a year
- 2. 2 Years
- 3. 3 or 4 years
- 4. 5 years or more
- 5. DON'T KNOW

#### LG003 G3 WHEN LIKELY TO STUDY

		Frequency	Percent	Valid Percent	Cumulative Percent
Valid	1 Within a year	27	.7	34.6	34.6
	2 2 years	27	.7	34.6	69.2
	3 3 or 4 years	15	.4	19.2	88.5
	4 5 years or more	8	.2	10.3	98.7
	5 Don't know	1	.0	1.3	100.0
	Total	78	2.0	100.0	
Missing	System	3836	98.0		
Total		3914	100.0		

#### G4 HOW LIKELY IS IT THAT YOU WILL LOOK FOR WORK IN THE NEXT FIVE YEARS? IS IT VERY LIKELY, SOMEWHAT LIKELY, NOT VERY LIKELY OR NOT AT ALL LIKELY?

- 1. Very likely
- 2. Somewhat likely
- 3. Not very likely
- 4. Not at all likely
- 5. DON'T KNOW

#### LG004 G4 LIKELIHOOD OF LOOKING FOR WORK IN NEXT 5 YEARS

		Frequency	Percent	Valid Percent	Cumulative Percent
Valid	1 Very likely	100	2.6	54.9	54.9
	2 Somewhat likely	31	.8	17.0	72.0
	3 Not very likely	31	.8	17.0	89.0
	4 Not at all likely	14	.4	7.7	96.7
	5 Don't know	6	.2	3.3	100.0
	Total	182	4.6	100.0	
Missing	System	3732	95.4		
Total		3914	100.0		

## PRE G5 IF G4 = 1 OR 2, CONTINUE ELSE GO TO H1

# G5 HOW SOON DO YOU THINK YOU WILL DO THIS? IS IT ... (READ OUT)?

- 1. Within a year
- 2. 2 Years
- 3. 3 or 4 years
- 4. 5 years or more
- 5. DÓN'T KNOW

#### LG005 G5 WHEN LIKELY TO LOOK FOR WORK

		Frequency	Percent	Valid Percent	Cumulative Percent
Valid	1 Within a year	51	1.3	38.9	38.9
	2 2 years	40	1.0	30.5	69.5
	3 3 or 4 years	31	.8	23.7	93.1
	4 5 years or more	7	.2	5.3	98.5
	5 Don't know	2	.1	1.5	100.0
	Total	131	3.3	100.0	
Missing	System	3783	96.7		
Total		3914	100.0		

# SECTION H: LIVING ARRANGEMENTS, FINANCE & HEALTH

H1		SOME QUESTIONS ABOUT YOUF UR MARITAL STATUS? ARE YOU		AT			
	1.	now married					
	2.	living with a partner (eg common lav	h a partner (eg common law partner,				
		de facto, or boyfriend/girlfriend)	GO TO PRE H4				
	3.	single, that is, never married	GO TO PRE H5				
	4.	separated (still legally married)	GO TO PRE H5				
	5.	divorced	GO TO PRE H5				
	6.	widowed	GO TO PRE H5				

#### LH001H 1 MARITAL STATUS

		Frequency	Percent	Valid Percent	Cumulative Percent
Valid	1 Now married	700	17.9	17.9	17.9
	2 Living with a partner	972	24.8	24.8	42.7
	3 Single, never married	2199	56.2	56.2	98.9
	4 Separated	35	.9	.9	99.8
	5 Divorced	7	.2	.2	100.0
	6 Widowed	1	.0	.0	100.0
	Total	3914	100.0	100.0	

## PRE H2 IF SAMPLE SAYS MARRIED (2005 H1=1), GO TO PRE H5

## H2 IN WHICH MONTH AND YEAR DID YOU GET MARRIED?

	05 - 07
Month	Year

IF 'Don't know' RECORD: 88/88

## LH002A H2 MONTH GOT MARRIED

		Frequency	Percent	Valid Percent	Cumulative Percent
Valid	1 January	20	.5	10.1	10.1
	2 February	13	.3	6.6	16.7
	3 March	30	.8	15.2	31.8
	4 April	18	.5	9.1	40.9
	5 May	14	.4	7.1	48.0
	6 June	13	.3	6.6	54.5
	7 July	5	.1	2.5	57.1
	8 August	12	.3	6.1	63.1
	9 September	21	.5	10.6	73.7
	10 October	25	.6	12.6	86.4
	11 November	16	.4	8.1	94.4
	12 December	10	.3	5.1	99.5
	88 Month unknown	1	.0	.5	100.0
	Total	198	5.1	100.0	
Missing	System	3716	94.9		
Total		3914	100.0		

#### LH002B H2 YEAR GOT MARRIED

		Frequency	Percent	Valid Percent	Cumulative Percent
Valid	5 2005	33	.8	16.7	16.7
	6 2006	164	4.2	82.8	99.5
	88 Year unknown	1	.0	.5	100.0
	Total	198	5.1	100.0	
Missing	System	3716	94.9		
Total		3914	100.0		

# H3 DID YOU AND YOUR HUSBAND/WIFE LIVE TOGETHER BEFORE YOU WERE MARRIED?

1. Yes

2. No

GO TO PRE H5

#### LH003 H3 LIVED TOGETHER BEFORE MARRIAGE

		Frequency	Percent	Valid Percent	Cumulative Percent
Valid	1 Yes	152	3.9	76.8	76.8
	2 No	46	1.2	23.2	100.0
	Total	198	5.1	100.0	
Missing	System	3716	94.9		
Total		3914	100.0		

# PRE H4 IF H1 = 2, INCLUDE "AND YOUR PRESENT PARTNER" IN H4 TEXT H4 IN WHICH MONTH AND YEAR DID YOU (AND YOUR PRESENT

# PARTNER) START LIVING TOGETHER?

02 - 07									
Month		Year							
IF 'Don't know' RECORD: 88/88									

#### LH004A H4 MONTH STARTED TO LIVE TOGETHER

		Frequency	Percent	Valid Percent	Cumulative Percent
Valid	1 January	140	3.6	12.5	12.5
	2 February	92	2.4	8.2	20.6
	3 March	91	2.3	8.1	28.7
	4 April	60	1.5	5.3	34.1
	5 May	69	1.8	6.1	40.2
	6 June	85	2.2	7.6	47.8
	7 July	86	2.2	7.7	55.4
	8 August	91	2.3	8.1	63.5
	9 September	64	1.6	5.7	69.2
	10 October	84	2.1	7.5	76.7
	11 November	90	2.3	8.0	84.7
	12 December	82	2.1	7.3	92.0
	88 Month unknown	90	2.3	8.0	100.0
	Total	1124	28.7	100.0	
Missing	System	2790	71.3		
Total		3914	100.0		

		Frequency	Percent	Valid Percent	Cumulative Percent
Valid	0 2000	23	.6	2.0	2.0
	1 2001	56	1.4	5.0	7.0
	2 2002	115	2.9	10.2	17.3
	3 2003	135	3.4	12.0	29.3
	4 2004	157	4.0	14.0	43.2
	5 2005	261	6.7	23.2	66.5
	6 2006	301	7.7	26.8	93.2
	88 Year unknown	43	1.1	3.8	97.1
	96 1996	1	.0	.1	97.2
	97 1997	1	.0	.1	97.2
	98 1998	10	.3	.9	98.1
	99 1999	21	.5	1.9	100.0
	Total	1124	28.7	100.0	
Missing	System	2790	71.3		
Total		3914	100.0		

#### LH004B H4 YEAR STARTED TO LIVE TOGETHER

## PRE H5 IF H1 = 1 OR 2 INCLUDE "OR YOUR PARTNER'S PARENTS" IN H5 TEXT

#### DO YOU USUALLY LIVE WITH YOUR PARENTS (OR YOUR PARTNER'S H5 PARENTS) OR SOMEWHERE ELSE?

Yes (with parents/partner's parents) 1.

2. No (somewhere else) GO TO H7

#### **H5 LIVE WITH PARENTS** LH005

		Frequency	Percent	Valid Percent	Cumulative Percent
Valid	1 Yes (with parents/partner's parents)	1113	28.4	28.4	28.4
	2 No (somewhere else)	2801	71.6	71.6	100.0
	Total	3914	100.0	100.0	

# H6 ARE YOU LIVING IN: ... (READ OUT)

1.	a shared	house	or	flat?
----	----------	-------	----	-------

- 2. a place you are renting?
- 3. a place you are buying?
- 4. a place you own outright?
- 5. a private house as a boarder?
- 6. a university or TAFE residence?
- a hostel or boarding house?
   Somewhere else? (SPECIFY)

GO TO	) H17
GO TO	H17
GO TO	) H17

#### LH006 H6 TYPE OF ACCOMMODATION

		Frequency	Percent	Valid Percent	Cumulative Percent
Valid	1 Shared house or flat	491	12.5	17.5	17.5
	2 Renting	1148	29.3	41.0	58.5
	3 Buying	927	23.7	33.1	91.6
	4 Own outright	128	3.3	4.6	96.2
	5 Private house as a boarder	41	1.0	1.5	97.6
	6 University or TAFE residence	4	.1	.1	97.8
	7 Hostel or boarding house	11	.3	.4	98.2
	8 Other	51	1.3	1.8	100.0
	Total	2801	71.6	100.0	
Missing	System	1113	28.4		
Total		3914	100.0		

# H7 APART FROM YOURSELF, HOW MANY OTHER PEOPLE USUALLY LIVE IN YOUR HOUSEHOLD?

RECORD NUMBER \_\_\_\_\_ IF NONE (0) - GO TO PRE H9

## LH007 H7 NUMBER OF OTHER PEOPLE IN HOUSEHOLD

		Frequency	Percent	Valid Percent	Cumulative Percent
Valid	0	351	9.0	9.1	9.1
	1	1555	39.7	40.4	49.5
	2	970	24.8	25.2	74.7
	3	624	15.9	16.2	91.0
	4	238	6.1	6.2	97.1
	5	68	1.7	1.8	98.9
	6	27	.7	.7	99.6
	7	9	.2	.2	99.8
	8	4	.1	.1	99.9
	99	2	.1	.1	100.0
	Total	3848	98.3	100.0	
Missing	System	66	1.7		
Total		3914	100.0		

# H8 WHAT RELATIONSHIP IS (THAT PERSON/EACH OF THEM) TO YOU?

- 1. Father/Step-father
- 2. Father-In-law/Partner's father
- 3. Mother/Step-mother
- 4. Mother-In-law/Partner's mother
- 5. Brother(s)/Step-brother(s)
- 6. Sister(s)/Step-sister(s)
- 7. Husband/Wife/De Facto
- 8. Partner
- 9. Boyfriend/Girlfriend
- 10. Own children (including step-children)
- 11. Other relatives
- 12. Non-relatives

# LH008A H8 FATHER IN HOUSEHOLD

		Frequency	Percent	Valid Percent	Cumulative Percent
Valid	1 Yes	917	23.4	26.2	26.2
	2 No	2580	65.9	73.8	100.0
	Total	3497	89.3	100.0	
Missing	System	417	10.7		
Total		3914	100.0		

#### LH008B H8 PARTNER'S FATHER IN HOUSEHOLD

		Frequency	Percent	Valid Percent	Cumulative Percent
Valid	1 Yes	25	.6	.7	.7
	2 No	3472	88.7	99.3	100.0
	Total	3497	89.3	100.0	
Missing	System	417	10.7		
Total		3914	100.0		

#### LH008C H8 MOTHER IN HOUSEHOLD

		Frequency	Percent	Valid Percent	Cumulative Percent
Valid	1 Yes	1012	25.9	28.9	28.9
	2 No	2485	63.5	71.1	100.0
	Total	3497	89.3	100.0	
Missing	System	417	10.7		
Total		3914	100.0		

#### LH008D H8 PARTNER'S MOTHER IN HOUSEHOLD

		Frequency	Percent	Valid Percent	Cumulative Percent
Valid	1 Yes	30	.8	.9	.9
	2 No	3467	88.6	99.1	100.0
	Total	3497	89.3	100.0	
Missing	System	417	10.7		
Total		3914	100.0		

# LH008E H8 BROTHER IN HOUSEHOLD

		Frequency	Percent	Valid Percent	Cumulative Percent
Valid	1 Yes	460	11.8	13.2	13.2
	2 No	3037	77.6	86.8	100.0
	Total	3497	89.3	100.0	
Missing	System	417	10.7		
Total		3914	100.0		

## LH008F H8 SISTER IN HOUSEHOLD

		Frequency	Percent	Valid Percent	Cumulative Percent
Valid	1 Yes	409	10.4	11.7	11.7
	2 No	3088	78.9	88.3	100.0
	Total	3497	89.3	100.0	
Missing	System	417	10.7		
Total		3914	100.0		

# LH008G H8 SPOUSE/DE FACTO IN HOUSEHOLD

		Frequency	Percent	Valid Percent	Cumulative Percent
Valid	1 Yes	701	17.9	20.0	20.0
	2 No	2796	71.4	80.0	100.0
	Total	3497	89.3	100.0	
Missing	System	417	10.7		
Total		3914	100.0		

# LH008H H8 PARTNER IN HOUSEHOLD

		Frequency	Percent	Valid Percent	Cumulative Percent
Valid	1 Yes	851	21.7	24.3	24.3
	2 No	2646	67.6	75.7	100.0
	Total	3497	89.3	100.0	
Missing	System	417	10.7		
Total		3914	100.0		

#### LH008I H8 BOYFRIEND/GIRLFRIEND IN HOUSEHOLD

		Frequency	Percent	Valid Percent	Cumulative Percent
Valid	1 Yes	183	4.7	5.2	5.2
	2 No	3314	84.7	94.8	100.0
	Total	3497	89.3	100.0	
Missing	System	417	10.7		
Total		3914	100.0		

# LH008J H8 OWN CHILDREN IN HOUSEHOLD

		Frequency	Percent	Valid Percent	Cumulative Percent
Valid	1 Yes	505	12.9	14.4	14.4
	2 No	2992	76.4	85.6	100.0
	Total	3497	89.3	100.0	
Missing	System	417	10.7		
Total		3914	100.0		

# LH008K H8 OTHER RELATIVES IN HOUSEHOLD

		Frequency	Percent	Valid Percent	Cumulative Percent
Valid	1 Yes	96	2.5	2.7	2.7
	2 No	3401	86.9	97.3	100.0
	Total	3497	89.3	100.0	
Missing	System	417	10.7		
Total		3914	100.0		

#### LH008L H8 NON-RELATIVES IN HOUSEHOLD

		Frequency	Percent	Valid Percent	Cumulative Percent
Valid	1 Yes	742	19.0	21.2	21.2
	2 No	2755	70.4	78.8	100.0
	Total	3497	89.3	100.0	
Missing	System	417	10.7		
Total		3914	100.0		

# PRE H9 IF H5=1 OR H6=4 GO TO PRE H11 WORDING FOR H9 IF H1=1,2 OR H8 = 7,8, INCLUDE WORDS 'AND YOUR PARTNER' IF H6=1,2 USE WORDS 'PAY RENT' IF H6=5, USE WORDS 'PAY BOARD' IF H6=3, USE WORDS 'MAKE REPAYMENTS ON YOU OWN PLACE'

\_)

# H9 HOW OFTEN DO YOU (AND YOUR PARTNER) (PAY RENT/BOARD/MAKE REPAYMENTS ON YOUR OWN PLACE)

- 1. Once a week
- 2. Once a fortnight
- 3. Once a month
- 4. Other (SPECIFY\_\_\_\_\_
- 5. Don't pay rent/board

GO TO PRE H11

# LH009 H9 FREQUENCY OF PAYMENTS FOR HOUSING

		Frequency	Percent	Valid Percent	Cumulative Percent
Valid	1 Once a week	761	19.4	29.2	29.2
	2 Once a fortnight	1122	28.7	43.0	72.2
	3 Once a month	665	17.0	25.5	97.7
	4 Other	8	.2	.3	98.0
	5 Don't pay rent/board	51	1.3	2.0	100.0
	Total	2607	66.6	100.0	
Missing	System	1307	33.4		
Total		3914	100.0		

# H10 HOW MUCH DO YOU (AND YOUR PARTNER) PAY EACH (WEEK/FORTNIGHT/MONTH)? (WHERE RENT SHARED WITH OTHERS, INCLUDE RESPONDENT (AND PARTNERS) SHARE ONLY)

#### LH010 H10 AMOUNT OF PAYMENT FOR HOUSING

		Frequency	Percent	Valid Percent	Cumulative Percent
Valid	Less than \$500	1445	36.9	56.5	56.5
	\$500 - \$1000	688	17.6	26.9	83.5
	\$1001 - \$1500	174	4.4	6.8	90.3
	\$1501 - \$2000	91	2.3	3.6	93.8
	More than \$2000	68	1.7	2.7	96.5
	9999 Do not know/refused	90	2.3	3.5	100.0
	Total	2556	65.3	100.0	
Missing	System	1358	34.7		
Total		3914	100.0		

# PRE H11 IF NO OWN CHILDREN IN HOUSEHOLD (H8 IS NOT 10)- GO TO PRE H13

#### H11 HOW MANY CHILDREN DO YOU HAVE? RECORD NUMBER \_\_\_\_\_

#### LH011 H11 NUMBER OF CHILDREN

		Frequency	Percent	Valid Percent	Cumulative Percent
Valid	1	299	7.6	59.2	59.2
	2	166	4.2	32.9	92.1
	3	31	.8	6.1	98.2
	4	4	.1	.8	99.0
	5	3	.1	.6	99.6
	6	2	.1	.4	100.0
	Total	505	12.9	100.0	
Missing	System	3409	87.1		
Total		3914	100.0		

# H12 HOW OLD (IS/ARE) YOUR CHILD(REN)

1. Child 1 2. Child 2

#### \_\_\_\_\_

# **RECORD AGE IN YEARS - IF LESS THAN ONE YEAR RECORD 0**

...etc.

#### LH012A H12 AGE OF CHILD 1

		Frequency	Percent	Valid Percent	Cumulative Percent
Valid	0	163	4.2	32.3	32.3
	1	129	3.3	25.5	57.8
	2	76	1.9	15.0	72.9
	3	52	1.3	10.3	83.2
	4	31	.8	6.1	89.3
	5	22	.6	4.4	93.7
	6	14	.4	2.8	96.4
	7	7	.2	1.4	97.8
	8	5	.1	1.0	98.8
	9	4	.1	.8	99.6
	10	1	.0	.2	99.8
	13	1	.0	.2	100.0
	Total	505	12.9	100.0	
Missing	System	3409	87.1		
Total		3914	100.0		

		Frequency	Percent	Valid Percent	Cumulative Percent
Valid	0	2	.1	1.0	1.0
	1	12	.3	5.8	6.8
	2	33	.8	16.0	22.8
	3	44	1.1	21.4	44.2
	4	34	.9	16.5	60.7
	5	35	.9	17.0	77.7
	6	21	.5	10.2	87.9
	7	13	.3	6.3	94.2
	8	3	.1	1.5	95.6
	9	4	.1	1.9	97.6
	10	2	.1	1.0	98.5
	12	1	.0	.5	99.0
	13	1	.0	.5	99.5
	17	1	.0	.5	100.0
	Total	206	5.3	100.0	
Missing	System	3708	94.7		
Total		3914	100.0		

# LH012B H12 AGE OF CHILD 2

## LH012C H12 AGE OF CHILD 3

		Frequency	Percent	Valid Percent	Cumulative Percent
Valid	3	4	.1	10.0	10.0
	4	8	.2	20.0	30.0
	5	9	.2	22.5	52.5
	6	6	.2	15.0	67.5
	7	9	.2	22.5	90.0
	8	3	.1	7.5	97.5
	10	1	.0	2.5	100.0
	Total	40	1.0	100.0	
Missing	System	3874	99.0		
Total		3914	100.0		

#### LH012D H12 AGE OF CHILD 4

		Frequency	Percent	Valid Percent	Cumulative Percent
Valid	5	2	.1	22.2	22.2
	6	1	.0	11.1	33.3
	7	2	.1	22.2	55.6
	8	1	.0	11.1	66.7
	9	2	.1	22.2	88.9
	12	1	.0	11.1	100.0
	Total	9	.2	100.0	
Missing	System	3905	99.8		
Total		3914	100.0		

#### H12 AGE OF CHILD 5 LH012E

		Frequency	Percent	Valid Percent	Cumulative Percent
Valid	7	1	.0	20.0	20.0
	8	1	.0	20.0	40.0
	11	1	.0	20.0	60.0
	12	1	.0	20.0	80.0
	15	1	.0	20.0	100.0
	Total	5	.1	100.0	
Missing	System	3909	99.9		
Total		3914	100.0		

#### LH012F H12 AGE OF CHILD 6

		Frequency	Percent	Valid Percent	Cumulative Percent
Valid	8	1	.0	50.0	50.0
	13	1	.0	50.0	100.0
	Total	2	.1	100.0	
Missing	System	3912	99.9		
Total		3914	100.0		

#### PRE H12A IF H1=1,2 OR H8 = 7,8 OR 9, ASK H12A ELSE GO TO H13.

#### (IS THIS CHILD/ARE ANY OF HESE CHILDREN) YOUR H12A PARTNER'S (CHILD(REN) FROM A PREVIOUS RELATIONSHIP OR FOSTER (CHILD(REN)? 1. Yes

2.

No

#### LH012 H12 CHILD(REN) ARE STEP-CHILDREN/FOSTERED

		Frequency	Percent	Valid Percent	Cumulative Percent
Valid	1 Yes	44	1.1	10.3	10.3
	2 No	382	9.8	89.7	100.0
	Total	426	10.9	100.0	
Missing	System	3488	89.1		
Total		3914	100.0		

# IF H1=1,2 OR H8 = 7,8, GO TO H13 ELSE GO TO H17. **PRE H13**

# H13 DOES YOUR PARTNER PRESENTLY WORK IN A JOB OR BUSINESS?

1. Yes 2. No

# GO TO H15

# LH013 H13 PARTNER WORKING

		Frequency	Percent	Valid Percent	Cumulative Percent
Valid	1 Yes	1540	39.3	90.9	90.9
	2 No	154	3.9	9.1	100.0
	Total	1694	43.3	100.0	
Missing	System	2220	56.7		
Total		3914	100.0		

# H14 IS YOUR PARTNER MAINLY LOOKING FOR WORK, STUDYING OR DOING SOMETHING ELSE SUCH AS HOME DUTIES?

- 1. Looking for work
- 2. Studying
- 3. Home duties
- 4. Retired
- 5. Other (SPECIFY)

# LH014 H14 MAIN ACTIVITY OF PARTNER

		Frequency	Percent	Valid Percent	Cumulative Percent
Valid	1 Looking for work	29	.7	18.8	18.8
	2 Studying	34	.9	22.1	40.9
	3 Home duties	80	2.0	51.9	92.9
	5 Other	11	.3	7.1	100.0
	Total	154	3.9	100.0	
Missing	System	3760	96.1		
Total		3914	100.0		

# NOW GO TO H17

# H15 DOES S/HE WORK FULL TIME, THAT IS 30 HOURS A WEEK OR MORE, OR PART TIME?

- 1. Full time
- 2. Part time
- 3. Don't know

# LH015 H15 PARTNER WORKS FULL-TIME OR PART-TIME

		Frequency	Percent	Valid Percent	Cumulative Percent
Valid	1 Full-time	1364	34.8	88.6	88.6
	2 Part-time	173	4.4	11.2	99.8
	3 Don't know	3	.1	.2	100.0
	Total	1540	39.3	100.0	
Missing	System	2374	60.7		
Total		3914	100.0		

## H16 WHAT KIND OF WORK DOES HE/SHE DO? (PROBE FOR JOB TITLE AND MAIN DUTIES PERFORMED IN THAT JOB)

# LH016 H16 PARTNER ASCO CODE

		Frequency	Percent	Valid Percent	Cumulative Percent
Valid	0 Do not know	6	.2	.4	.4
	1100 to 9999 ASCO 4 digit code	1534	39.2	99.6	100.0
	Total	1540	39.3	100.0	
Missing	System	2374	60.7		
Total		3914	100.0		

# PRE H17

# CHECK IF RECEIVING YOUTH ALLOWANCE FOR STUDY (C94=1),

# DISPLAY CORRECT VERSION OF H17

H17	APART FROM THE YOUTH ALLOWANCE YOU GET FOR STUDY, WHAT
	OTHER GOVERNMENT PAYMENTS, IF ANY, DO YOU (OR YOUR
	PARTNER) CURRENTLY RECEIVE?
	WHAT GOVERNMENT PAYMENTS, IF ANY, DO YOU (OR YOUR
	PARTNER) CURRENTLY RECEIVE?
	(DO NOT READ OUT - MULTIPLES ACCEPTED)
	(INTERVIEWER NOTE: ENSURE YOUTH ALLOWANCE REPORTED
	HERE IS NOT YOUTH ALLOWANCE REPORTED IN SECTION C)
	1 Vouth Allowanaa (unamployment hanafita ( Nowatart Allowanaa)

- 1. Youth Allowance (unemployment benefits / Newstart Allowance)
- 2. Parenting payment
- 3. Sickness Allowance
- 4. Disability Support Pension
- 5. Family Tax Benefit
- 6. Any other allowance (SPECIFY)
- 7. (None of these)

#### GO TO H19

#### LH017A H17A GOVT PAYMENTS - YA/NSA

		Frequency	Percent	Valid Percent	Cumulative Percent
Valid	1 Yes	80	2.0	2.0	2.0
	2 No	3834	98.0	98.0	100.0
	Total	3914	100.0	100.0	

#### LH017B H17B GOVT PAYMENTS - PARENTING PAYMENT

		Frequency	Percent	Valid Percent	Cumulative Percent
Valid	1 Yes	133	3.4	3.4	3.4
	2 No	3781	96.6	96.6	100.0
	Total	3914	100.0	100.0	

# LH017C H17C GOVT PAYMENTS - SICKNESS ALLOWANCE

		Frequency	Percent	Valid Percent	Cumulative Percent
Valid	1 Yes	3	.1	.1	.1
	2 No	3911	99.9	99.9	100.0
	Total	3914	100.0	100.0	

## LH017D H17D GOVT PAYMENTS - DISABILITLY SUPPORT PENSION

		Frequency	Percent	Valid Percent	Cumulative Percent
Valid	1 Yes	28	.7	.7	.7
	2 No	3886	99.3	99.3	100.0
	Total	3914	100.0	100.0	

#### LH017E H17E GOVT PAYMENTS - FAMILY TAX BENEFIT

		Frequency	Percent	Valid Percent	Cumulative Percent
Valid	1 Yes	301	7.7	7.7	7.7
	2 No	3613	92.3	92.3	100.0
	Total	3914	100.0	100.0	

#### LH017F H17F GOVT PAYMENTS - OTHER

		Frequency	Percent	Valid Percent	Cumulative Percent
Valid	1 Yes	78	2.0	2.0	2.0
	2 No	3836	98.0	98.0	100.0
	Total	3914	100.0	100.0	

#### LH017G H17G GOVT PAYMENTS - NONE

		Frequency	Percent	Valid Percent	Cumulative Percent
Valid	1 Yes	3400	86.9	86.9	86.9
	2 No	514	13.1	13.1	100.0
	Total	3914	100.0	100.0	

#### H18 HOW MUCH PER FORTNIGHT ARE YOU (OR YOUR PARTNER) CURRENTLY RECEIVING IN TOTAL FROM ... (SAY ANSWER(S) FROM H17)? (PROBE FOR BEST ESTIMATE)

RECORD AMOUNT Don't know

999

\$\_

#### LH018 H18 FORTNIGHTLY GOVT PAYMENT

		Frequency	Percent	Valid Percent	Cumulative Percent
Valid	Less than \$100 per fortnight	71	1.8	13.8	13.8
	\$100 to \$200 per fortnight	108	2.8	21.0	34.8
	\$201 to \$300 per fortnight	57	1.5	11.1	45.9
	\$301 to \$400 per fortnight	56	1.4	10.9	56.8
	\$401 to \$500 per fortnight	56	1.4	10.9	67.7
	More than \$500 per fortnight	81	2.1	15.8	83.5
	999 Do not know	85	2.2	16.5	100.0
	Total	514	13.1	100.0	
Missing	System	3400	86.9		
Total		3914	100.0		

# H19 DO YOU PERSONALLY HAVE ANY CREDIT CARDS OR STORE CARDS OF THE KIND WHICH REQUIRE YOU TO MAKE A MONTHLY PAYMENT?

1. Yes

2. No

#### GO TO H21

#### LH019 H19 USE OF MONTHLY PAYMENT CREDIT CARD

		Frequency	Percent	Valid Percent	Cumulative Percent
Valid	1 Yes	2454	62.7	62.7	62.7
	2 No	1460	37.3	37.3	100.0
	Total	3914	100.0	100.0	

#### H20 HOW OFTEN DO YOU PAY THE WHOLE AMOUNT YOU PERSONALLY OWE ON CREDIT CARDS, RATHER THAN JUST A PART OF IT?

- 1. Hardly ever or never
- 2. Not very often
- 3. About half of the time
- 4. Most months
- 5. Always or almost always

#### LH020 H20 FREQUENCY OF CLEARING DEBT ON CREDIT CARD

		Frequency	Percent	Valid Percent	Cumulative Percent
Valid	1 Hardly ever or never	653	16.7	26.6	26.6
	2 Not very often	206	5.3	8.4	35.0
	3 About half the time	193	4.9	7.9	42.9
	4 Most months	224	5.7	9.1	52.0
	5 Always or almost always	1178	30.1	48.0	100.0
	Total	2454	62.7	100.0	
Missing	System	1460	37.3		
Total		3914	100.0		

# H21 HAVE ANY OF THE FOLLOWING HAPPENED TO YOU OVER THE PAST YEAR, BECAUSE OF A SHORTAGE OF MONEY? (READ OUT)

1.	You sold something because you needed money	Yes	No	
2.	You went without meals	Yes	No	
3.	You had to ask family or friends for money	Yes	No	
4.	You had to borrow money just to live on	Yes	No	
5.	Because of a shortage of money you didn't get			
	medicines or go to a doctor when you needed to	Yes	No	
6.	You couldn't buy text books or other study materials	Yes	No	
7.	You couldn't buy other things you needed	Yes	No	
8.	You couldn't pay electricity gas or telephone bills on tim	е		
	(ONLY IF NOT LIVING WITH PARENTS – (H5=2))	Yes	No	
9.	You couldn't pay mortgage/rent on time			
	(ONLY IF NOT LIVING WITH PARENTS – (H5=2))	Yes	No	
10.	You couldn't afford to heat your home			
	(ONLY IF NOT LIVING WITH PARENTS – (H5=2))	Yes	No	

#### LH021A H21(1) SOLD SOMETHING BECAUSE YOU NEEDED MONEY

		Frequency	Percent	Valid Percent	Cumulative Percent
Valid	1 Yes	260	6.6	6.6	6.6
	2 No	3654	93.4	93.4	100.0
	Total	3914	100.0	100.0	

## LH021B H21(2) WENT WITHOUT MEALS

		Frequency	Percent	Valid Percent	Cumulative Percent
Valid	1 Yes	165	4.2	4.2	4.2
	2 No	3749	95.8	95.8	100.0
_	Total	3914	100.0	100.0	

#### LH021C H21(3) HAD TO ASK FAMILY OR FRIENDS FOR MONEY

		Frequency	Percent	Valid Percent	Cumulative Percent
Valid	1 Yes	831	21.2	21.2	21.2
	2 No	3083	78.8	78.8	100.0
	Total	3914	100.0	100.0	

#### LH021D H21(4) HAD TO BORROW MONEY JUST TO LIVE ON

		Frequency	Percent	Valid Percent	Cumulative Percent
Valid	1 Yes	374	9.6	9.6	9.6
	2 No	3540	90.4	90.4	100.0
	Total	3914	100.0	100.0	

# LH021E H21(5) DIDN'T GET MEDICINES OR GO TO A DOCTOR

		Frequency	Percent	Valid Percent	Cumulative Percent
Valid	1 Yes	246	6.3	6.3	6.3
	2 No	3668	93.7	93.7	100.0
	Total	3914	100.0	100.0	

#### LH021F H21(6) COULDN'T BUY TEXT BOOKS OR OTHER STUDY MATERIALS

		Frequency	Percent	Valid Percent	Cumulative Percent
Valid	1 Yes	145	3.7	3.7	3.7
	2 No	3769	96.3	96.3	100.0
	Total	3914	100.0	100.0	

#### LH021G H21(7) COULDN'T BUY OTHER THINGS YOU NEEDED

		Frequency	Percent	Valid Percent	Cumulative Percent
Valid	1 Yes	404	10.3	10.3	10.3
	2 No	3510	89.7	89.7	100.0
	Total	3914	100.0	100.0	

#### LH021H H21(8) COULDN'T PAY ELECTRICITY, GAS OR PHONE

		Frequency	Percent	Valid Percent	Cumulative Percent
Valid	1 Yes	358	9.1	12.8	12.8
	2 No	2443	62.4	87.2	100.0
	Total	2801	71.6	100.0	
Missing	System	1113	28.4		
Total		3914	100.0		

#### H21(9) COULDN'T PAY MORTGAGE/RENT ON TIME LH0211

		Frequency	Percent	Valid Percent	Cumulative Percent
Valid	1 Yes	143	3.7	5.1	5.1
	2 No	2658	67.9	94.9	100.0
	Total	2801	71.6	100.0	
Missing	System	1113	28.4		
Total		3914	100.0		

#### LH021J H21(10) COULDN'T AFFORD TO HEAT YOUR HOME

		Frequency	Percent	Valid Percent	Cumulative Percent
Valid	1 Yes	46	1.2	1.6	1.6
	2 No	2755	70.4	98.4	100.0
	Total	2801	71.6	100.0	
Missing	System	1113	28.4		
Total		3914	100.0		

#### **GENERALLY SPEAKING, ARE YOU ABLE TO SAVE MONEY?** H22

1. Yes 2.

#### No

#### GO TO H24

#### **H22 ABLE TO SAVE MONEY** LH022

		Frequency	Percent	Valid Percent	Cumulative Percent
Valid	1 Yes	3057	78.1	78.1	78.1
	2 No	857	21.9	21.9	100.0
	Total	3914	100.0	100.0	

#### WOULD YOU SAY YOU CAN SAVE FAIRLY REGULARLY OR ONLY H23 OCCASIONALLY?

Fairly regularly 1.

2. Only occasionally

DON'T' KNOW/ĆAN'T SAY 3.

#### LH023 **H23 FREQUENCY OF SAVING MONEY**

		Frequency	Percent	Valid Percent	Cumulative Percent
Valid	1 Fairly regularly	2259	57.7	73.9	73.9
	2 Only occasionally	792	20.2	25.9	99.8
	3 Don't know/Can't say	6	.2	.2	100.0
	Total	3057	78.1	100.0	
Missing	System	857	21.9		
Total		3914	100.0		

# H24 SO, IN A TYPICAL MONTH, HOW WELL DO YOU MANAGE FINANCIALLY? IS IT GENERALLY DIFFICULT OR EASY? (PROBE FOR LEVEL OF DIFFICULTY/EASE)

- 1. very difficult
- 2. fairly difficult
- 3. neither difficult or easy
- 4. fairly easy?
- 5. very easy?

#### LH024 H24 MANAGING FINANCIALLY

		Frequency	Percent	Valid Percent	Cumulative Percent
Valid	1 Very difficult	75	1.9	1.9	1.9
	2 Fairly difficult	475	12.1	12.1	14.1
	3 Neither difficult nor easy	693	17.7	17.7	31.8
	4 Fairly easy	1909	48.8	48.8	80.5
	5 Very easy	762	19.5	19.5	100.0
	Total	3914	100.0	100.0	

# SECTION J : GENERAL ATTITUDES

# THE FOLLOWING QUESTIONS ARE ABOUT THINGS YOU MIGHT CHOOSE TO DO IN YOUR SPARE TIME.

## J1 IN YOUR SPARE TIME, OUTSIDE STUDY OR WORK, HOW OFTEN DO YOU

- a Go to the library
- b Read books
- c Read newspapers or magazines
- d Use the Internet
- e Play sport or do regular exercise
- f Take part in any community based activity. This could be a political group, cadets or scouts, a choir, orchestra or something similar?
  - 1. Every day
  - 2. At least once a week (including once a week)
  - 3. At least once a month but less than once a week
  - 4. At least once every 3 months but less often than once a month
  - 5. At least once a year but less often than once every 3 months
  - 6. Less often than once a year
  - 7. Never

## KJ001A J1(1) GO TO THE LIBRARY

		Frequency	Percent	Valid Percent	Cumulative Percent
Valid	1 Every day	9	.2	.2	.2
	2 At least once a week (but not every day)	177	4.5	4.5	4.8
	3 At least once a month but less than once a week	536	13.7	13.7	18.4
	4 At least once every 3 months but less often than once a month	249	6.4	6.4	24.8
	5 At least once a year but less often than once every 3 month	370	9.5	9.5	34.3
	6 Less often than once a year	241	6.2	6.2	40.4
	7 Never	2332	59.6	59.6	100.0
	Total	3914	100.0	100.0	

#### LJ001B J1(2) READ BOOKS

		Frequency	Percent	Valid Percent	Cumulative Percent
Valid	1 Every day	1000	25.5	25.5	25.5
	2 At least once a week (but not every day)	1135	29.0	29.0	54.5
	3 At least once a month but less than once a week	572	14.6	14.6	69.2
	4 At least once every 3 months but less often than once a month	279	7.1	7.1	76.3
	5 At least once a year but less often than once every 3 month	257	6.6	6.6	82.9
	6 Less often than once a year	108	2.8	2.8	85.6
	7 Never	563	14.4	14.4	100.0
	Total	3914	100.0	100.0	

LJ001C J1(3) READ NEWSPAPERS OR MAGAZINI
--

		Frequency	Percent	Valid Percent	Cumulative Percent
Valid	1 Every day	1610	41.1	41.1	41.1
	2 At least once a week (but not every day)	1854	47.4	47.4	88.5
	3 At least once a month but less than once a week	283	7.2	7.2	95.7
	4 At least once every 3 months but less often than once a mo	46	1.2	1.2	96.9
	5 At least once a year but less often than once every 3 month	16	.4	.4	97.3
	6 Less often than once a year	7	.2	.2	97.5
	7 Never	98	2.5	2.5	100.0
	Total	3914	100.0	100.0	

# LJ001D J1(4) USE THE INTERNET

		Frequency	Percent	Valid Percent	Cumulative Percent
Valid	1 Every day	2467	63.0	63.0	63.0
	2 At least once a week (but not every day)	1007	25.7	25.7	88.8
	3 At least once a month but less than once a week	205	5.2	5.2	94.0
	4 At least once every 3 months but less often than once a mo	25	.6	.6	94.6
	5 At least once a year but less often than once every 3 month	19	.5	.5	95.1
	6 Less often than once a year	3	.1	.1	95.2
	7 Never	188	4.8	4.8	100.0
	Total	3914	100.0	100.0	

.

# LJ001E J1(5) PLAY SPORT OR DO REGULAR EXERCISE

		Frequency	Percent	Valid Percent	Cumulative Percent
Valid	1 Every day	839	21.4	21.4	21.4
	2 At least once a week (but not every day)	2423	61.9	61.9	83.3
	3 At least once a month but less than once a week	266	6.8	6.8	90.1
	4 At least once every 3 months but less often than once a month	63	1.6	1.6	91.7
	5 At least once a year but less often than once every 3 month	33	.8	.8	92.6
	6 Less often than once a year	14	.4	.4	92.9
	7 Never	276	7.1	7.1	100.0
	Total	3914	100.0	100.0	

#### LJ001F J1(6) COMMUNITY-BASED ACTIVITY

		Frequency	Percent	Valid Percent	Cumulative Percent
Valid	1 Every day	26	.7	.7	.7
	2 At least once a week (but not every day)	414	10.6	10.6	11.2
	3 At least once a month but less than once a week	289	7.4	7.4	18.6
	4 At least once every 3 months but less often than once a mo	119	3.0	3.0	21.7
	5 At least once a year but less often than once every 3 month	243	6.2	6.2	27.9
	6 Less often than once a year	163	4.2	4.2	32.0
	7 Never	2660	68.0	68.0	100.0
	Total	3914	100.0	100.0	

J2

AND FINALLY, I AM NOW GOING TO READ OUT A LIST OF DIFFERENT ASPECTS OF YOUR LIFE. AS I READ THEM TELL ME WHETHER YOU ARE VERY HAPPY, HAPPY, UNHAPPY OR VERY UNHAPPY WITH EACH ONE. FIRSTLY, HOW HAPPY ARE YOU WITH ... (STATEMENTS APPEAR IN RANDOM ORDER – WITH 'YOUR LIFE AS A WHOLE' LAST)

- 1. The work you do, at school, at home or in a job
- 2. What you do in your spare time
- 3. How you get on with people in general
- 4. The money you get each week
- 5. Your social life
- 6. Your independence being able to do what you want
- 7. Your career prospects
- 8. Your future
- 9. Your life at home
- 10. Your standard of living
- 11. The way the country is run
- 12. The state of the economy
- 13. Where you live
- 14. Your life as a whole
  - 1. Very happy
  - 2. Happy
  - 3. Unhappy
  - 4. Very unhappy
  - 5. Can't say/Don't know

#### LJ002A J3(1) THE WORK YOU DO AT SCHOOL/HOME/IN JOB

		Frequency	Percent	Valid Percent	Cumulative Percent
Valid	1 Very happy	1296	33.1	33.1	33.1
	2 Нарру	2301	58.8	58.8	91.9
	3 Unhappy	253	6.5	6.5	98.4
	4 Very unhappy	38	1.0	1.0	99.3
	5 Can't say/Don't know	26	.7	.7	100.0
	Total	3914	100.0	100.0	

## LJ002B J3(2) WHAT YOU DO IN YOUR SPARE TIME

		Frequency	Percent	Valid Percent	Cumulative Percent
Valid	1 Very happy	1675	42.8	42.8	42.8
	2 Happy	2073	53.0	53.0	95.8
	3 Unhappy	140	3.6	3.6	99.3
	4 Very unhappy	13	.3	.3	99.7
	5 Can't say/Don't know	13	.3	.3	100.0
	Total	3914	100.0	100.0	

## LJ002C J3(3) HOW YOU GET ON WITH PEOPLE IN GENERAL

		Frequency	Percent	Valid Percent	Cumulative Percent
Valid	1 Very happy	2081	53.2	53.2	53.2
	2 Happy	1782	45.5	45.5	98.7
	3 Unhappy	42	1.1	1.1	99.8
	4 Very unhappy	4	.1	.1	99.9
	5 Can't say/Don't know	5	.1	.1	100.0
	Total	3914	100.0	100.0	

#### LJ002D J3(4) THE MONEY YOU GET EACH WEEK

		Frequency	Percent	Valid Percent	Cumulative Percent
Valid	1 Very happy	787	20.1	20.1	20.1
	2 Нарру	2441	62.4	62.4	82.5
	3 Unhappy	565	14.4	14.4	96.9
	4 Very unhappy	101	2.6	2.6	99.5
	5 Can't say/Don't know	20	.5	.5	100.0
	Total	3914	100.0	100.0	

#### LJ002E J3(5) YOUR SOCIAL LIFE

		Frequency	Percent	Valid Percent	Cumulative Percent
Valid	1 Very happy	1714	43.8	43.8	43.8
	2 Нарру	1969	50.3	50.3	94.1
	3 Unhappy	187	4.8	4.8	98.9
	4 Very unhappy	33	.8	.8	99.7
	5 Can't say/Don't know	11	.3	.3	100.0
	Total	3914	100.0	100.0	

#### LJ002F

## J3(6) INDEPENDENCE - BEING ABLE TO DO WHAT YOU WANT

		Frequency	Percent	Valid Percent	Cumulative Percent
Valid	1 Very happy	2452	62.6	62.6	62.6
	2 Нарру	1359	34.7	34.7	97.4
	3 Unhappy	84	2.1	2.1	99.5
	4 Very unhappy	15	.4	.4	99.9
	5 Can't say/Don't know	4	.1	.1	100.0
	Total	3914	100.0	100.0	

# LJ002G J3(7) YOUR CAREER PROSPECTS

		Frequency	Percent	Valid Percent	Cumulative Percent
Valid	1 Very happy	1463	37.4	37.4	37.4
	2 Нарру	2089	53.4	53.4	90.8
	3 Unhappy	284	7.3	7.3	98.0
	4 Very unhappy	42	1.1	1.1	99.1
	5 Can't say/Don't know	36	.9	.9	100.0
	Total	3914	100.0	100.0	

### LJ002H J3(8) YOUR FUTURE

		Frequency	Percent	Valid Percent	Cumulative Percent
Valid	1 Very happy	1795	45.9	45.9	45.9
	2 Нарру	1963	50.2	50.2	96.0
	3 Unhappy	98	2.5	2.5	98.5
	4 Very unhappy	11	.3	.3	98.8
	5 Can't say/Don't know	47	1.2	1.2	100.0
	Total	3914	100.0	100.0	

## LJ002I J3(9) YOUR LIFE AT HOME

		Frequency	Percent	Valid Percent	Cumulative Percent
Valid	1 Very happy	2080	53.1	53.1	53.1
	2 Нарру	1726	44.1	44.1	97.2
	3 Unhappy	90	2.3	2.3	99.5
	4 Very unhappy	12	.3	.3	99.8
	5 Can't say/Don't know	6	.2	.2	100.0
	Total	3914	100.0	100.0	

# LJ002J J3(10) YOUR STANDARD OF LIVING

		Frequency	Percent	Valid Percent	Cumulative Percent
Valid	1 Very happy	1935	49.4	49.4	49.4
	2 Нарру	1877	48.0	48.0	97.4
	3 Unhappy	87	2.2	2.2	99.6
	4 Very unhappy	12	.3	.3	99.9
	5 Can't say/Don't know	3	.1	.1	100.0
	Total	3914	100.0	100.0	

## LJ002K J3(11) THE WAY THE COUNTRY IS RUN

		Frequency	Percent	Valid Percent	Cumulative Percent
Valid	1 Very happy	212	5.4	5.4	5.4
	2 Нарру	2250	57.5	57.5	62.9
	3 Unhappy	936	23.9	23.9	86.8
	4 Very unhappy	357	9.1	9.1	95.9
	5 Can't say/Don't know	159	4.1	4.1	100.0
	Total	3914	100.0	100.0	

LJ002L	J3(12) THE STATE OF THE ECONOMY
--------	---------------------------------

		Frequency	Percent	Valid Percent	Cumulative Percent
Valid	1 Very happy	256	6.5	6.5	6.5
	2 Нарру	2548	65.1	65.1	71.6
	3 Unhappy	688	17.6	17.6	89.2
	4 Very unhappy	177	4.5	4.5	93.7
	5 Can't say/Don't know	245	6.3	6.3	100.0
	Total	3914	100.0	100.0	

#### LJ002M J3(13) WHERE YOU LIVE

		Frequency	Percent	Valid Percent	Cumulative Percent
Valid	1 Very happy	1830	46.8	46.8	46.8
	2 Нарру	1859	47.5	47.5	94.3
	3 Unhappy	180	4.6	4.6	98.9
	4 Very unhappy	38	1.0	1.0	99.8
	5 Can't say/Don't know	7	.2	.2	100.0
	Total	3914	100.0	100.0	

#### LJ002N J3(14) YOUR LIFE AS A WHOLE

		Frequency	Percent	Valid Percent	Cumulative Percent
Valid	1 Very happy	1930	49.3	49.3	49.3
	2 Нарру	1923	49.1	49.1	98.4
	3 Unhappy	47	1.2	1.2	99.6
	4 Very unhappy	7	.2	.2	99.8
	5 Can't say/Don't know	7	.2	.2	100.0
	Total	3914	100.0	100.0	

# K5 IT IS POSSIBLE THAT THERE MAY BE SOME FOLLOW-UP TO THE SURVEY IN THE FUTURE (BUT NOT ANNUAL INTERVIEWS) WOULD YOU BE WILLLING TO PARTICIAPTE IN FUTURE, LESS REGULAR INTERVIEWS OF THIS TYPE?

1 Yes

2 No

#### LK005 WILLING TO PARTICIPATE IN FUTURE

		Frequency	Percent	Valid Percent	Cumulative Percent
Valid	1 Yes	3412	87.2	87.2	87.2
	2 No	502	12.8	12.8	100.0
	Total	3914	100.0	100.0	