# LIFE AT 24 THEN+NOW

The Longitudinal Surveys of Australian Youth (LSAY) is a study that follows young Australians over 10 years, from their mid-teens to mid-twenties, as they move from school to further study, work and into adulthood.

*Life at 24: Then & Now* provides a snapshot of Australians' study and work situation at age 24, along with social indicators like access to social support and volunteering activities. We compare the latest results from the group that commenced the study in 2009 (Y09) who were 24-years-old

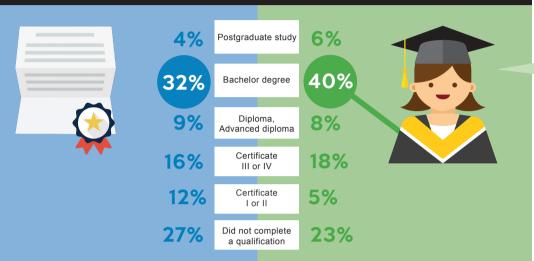
in 2018 with the 1998 cohort (Y98) who were 24-years-old in 2008. Data shared by two cohorts of LSAY participants gives insights into

how the lives of young Australians have changed over the past decade.



# AGE 24 IN 2008 AGE 24 IN 2018

# HIGHEST QUALIFICATION COMPLETED



**EMPLOYMENT** 

**EMPLOYMENT STATUS** 

**EMPLOYED FULL-TIME** 

**EMPLOYED** PART-TIME

UNEMPLOYED OR NOT IN THE LABOUR FORCE (NILF)

UNDEREMPLOYMENT AND UNDERUTILISATION

UNDEREMPLOYED

JOBS

**UNDERUTILISED** 

71%

18%

10%

**6%** 

9%

64%

25%

10%

10%

14%

Today's young people are becoming more qualified with higher proportions obtaining a bachelor degree or postgraduate qualification than ever before. This trend has accelerated with the introduction of the demand-driven higher education system which led to an increase in higher education enrolments between 2010 and 2017.<sup>1</sup>

Over the last decade, the proportion of young people in full-time work has decreased, with higher rates of 24-yearolds working part-time. An increasing number of young people are also more likely to have more than one job when compared with 10 years ago, working in multiple jobs to reach full-time working hours.<sup>2</sup>

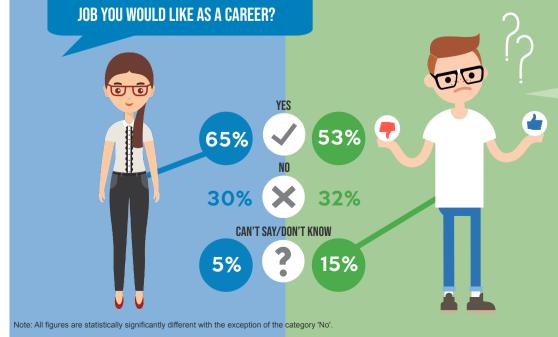
> Rates of underemployment are increasing, with more working young people looking for additional work or to work additional hours. Not enough work experience, lack of job opportunities and not enough of the right kind of education or training are the main barriers to securing work identified by 24-year olds.

CAREER JOBS

IS THE JOB YOU HAVE NOW THE TYPE OF

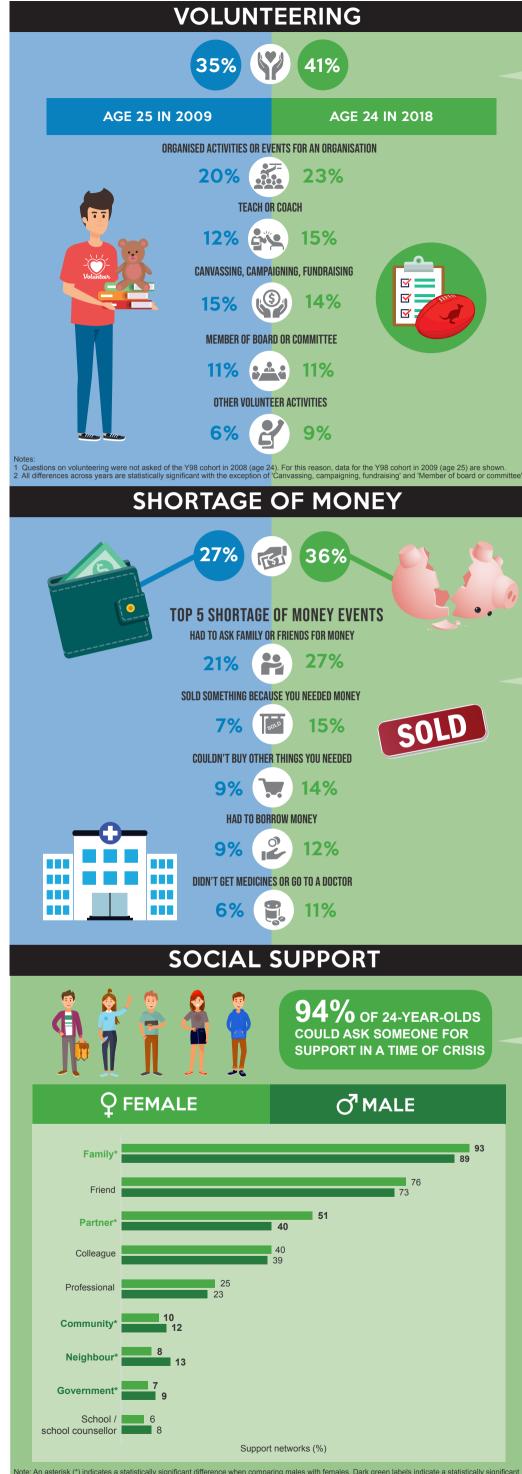
Note: 'Employment status' excludes those who are working, but their working time is unknow

Fewer young people are working in their career job at age 24 when compared



to 24-year-olds ten years earlier, with significantly higher rates uncertain whether the job they have is the one they would like as a career. This is likely to reflect the increased time spent in education <sup>3</sup> as it takes young people longer to complete their studies and transition into a "career job".

The figures might also be explained by the changing world of work, where a job for life is no longer the norm. Individuals will most likely change jobs, even careers, several times over their lifetime,<sup>4</sup> with one study estimating today's young Australians will make 17 changes in employers across 5 different careers.<sup>5</sup> In addition, as a result of globalisation and rapid advances in technology, the nature of work is changing, making it less clear to young people what their future career might look like.<sup>6</sup>



Rates of volunteering are on the rise as more than 41% of 24-year-olds took part in volunteering activities in 2018 compared with just 35% of 25-year-olds in 2009. About 44% of those doing some sort of volunteering found that their volunteer activities gave them job-related skills and 27% thought their volunteer activities helped get them a job.

The proportion of 24-year-olds unable to meet their basic needs due to a shortage of money has increased significantly over the past 10 years. The growth in parttime work and educational participation are likely to be increasing financial pressures for young people.

It's concerning to see more than one in ten 24-year-olds weren't able to get the medical treatment they require, almost doubling when compared to 24-year-olds 10 years earlier. The significant rise in the proportion of 24-year-olds selling goods for money may be because of the expansion of low-cost online platforms for selling possessions, increasing the attractiveness of this option as a response to a shortage of money.<sup>7</sup>

Most young Australians have the support they need in a time of crisis. Family, friends and partners are the most common support networks for 24-year-olds. Females are also more likely than males to seek support from their partners, while males are more likely to seek support from their neighbours than females.

Note: An asterisk (\*) indicates a statistically significant difference when comparing males with females. Dark green labels indicate a statistically significant higher estimate for males when compared with females. Light green labels indicate a statistically significant higher estimate for females when compared with males.

# **PAVING FUTURE PATHWAYS**



a. Survey responses are weighted to population benchmarks to account for the survey being undertaken as a sample rather than the entire target population. b. All differences across years are statistically significant unless otherwise indicated.

#### HIGHEST QUALIFICATION COMPLETED

c. Postgraduate study includes graduate diplomas, graduate certificates and postgraduate degrees (PhD/Masters).

#### EMPLOYMENT

- d. Underemployment: includes those who are employed and prefer more hours or are looking for additional jobs as a proportion of all those who are employed.
   e. Underutilisation: includes those who are unemployed and are underemployed as a proportion of those in the labour force.
   f. It is not possible to precisely replicate the ABS definition of underemployment and underutilisation using the LSAY data. To compare the Y98 and Y09 cohorts at age 24, the definition of underemployment and underutilisation is restricted to workers who would like to work more hours, regardless of availability

#### VOLUNTEERING

- g. Respondents may participate in more than one type of volunteer activity.
  Nolunteering' includes respondents who responded 'Yes' to any of the volunteering activities listed as well as: public issues; voluntary health care or support; and distribute food or goods.

#### SHORTAGE OF MONEY

i. Includes respondents who responded 'Yes' to any of the shortage of money events listed as well as those who: went without meals and couldn't buy text books or other study materials. For those that are no longer living with their parents, it also includes those who: couldn't pay electricity gas or telephone bills on time; couldn't pay the mortgage/rent on time; and/or couldn't afford to heat their home.

#### SOCIAL SUPPORT

j. Respondents may have more than one type of support.

#### References

- 1. Productivity Commission 2019, The demand driven university system: a mixed report card, Commission Research Paper, Canberra,
- https://www.pc.gov.au/research/complete ed/university-report-card
- 2. Foundation for Young Australians 2018, The new work reality, Foundation for Young Australians, Melbourne, https://www.fya.org.au/report/the-new-work-reality Dhillon, Z and Cassidy, N 2018, Labour market outcomes for younger people, Reserve Bank of Australia Bulletin, pp. 1–20, viewed 30 Jul 2019, http://www.rba.gov.au/publications/bulletin/2018/jun/pdf/labour-market-outcomes-for-younger-people.pdf.
- 4. Polvere, R-A and Lim, P 2015, Career development supporting young Australians: a literature review, Brotherhood of St Laurence, Fitzroy, viewed 30 Jul 2019, http://library.bsl.org.au/jspui/bitstream/1/6033/1/PolvereLim\_Career\_development\_supporting\_young\_people\_lit\_review\_2015.pdf.
- 5. McCrindle Research 2014, Job mobility in Australia, viewed 30 Jul 2019, https://mccrindle.com.au/insights/blog/job-mobility-australia/
- Foundation for Young Australians 2015, The new work order: ensuring young Australians have skills and experience for the jobs of the future, not the past, FYA new work order report series, Foundation for Young Australians, Melbourne, viewed 30 Jul 2019, http://www.fya.org.au/wp-content/uploads/2015/08/The-New-Work-Order-FINAL-low-res-2.pdf. 7. Wilkins, Roger and Inga Lass 2018, The Household, Income and Labour Dynamics in Australia survey: selected findings from waves 1 to 16, Melbourne Institute: Applied Economic & Social Research, University of Melbourne, https://melbourneinstitute.unimelb.edu.au/\_\_data/assets/pdf\_file/0005/2839919/2018-HILDA-SR-for-web.pdf.

#### Sources

National Centre for Vocational Education Research 2019, Longitudinal Surveys of Australian Youth, 2009 cohort (version 8.0). 

## © Commonwealth of Australia, 2019 For details and exceptions visit www.lsa

This work has been produced by NCVER through the Longitudinal Surveys of Australian Youth (LSAY) program, on behalf of the Australian Government and state and territory governments, with funding provided through the Australian Government Department of Education. The views and opinions expressed in this document are those of the author/project team and do not necessarily reflect the views of the Australian Government or state and territory governments.

#### Stay connected:

www.facebook.com/LSAY15

### O www.instagram.com/lsay\_au

- 🔀 www.lsay.edu.au/subscribe
- Australian Government **Department of Education**

